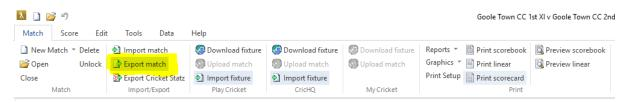
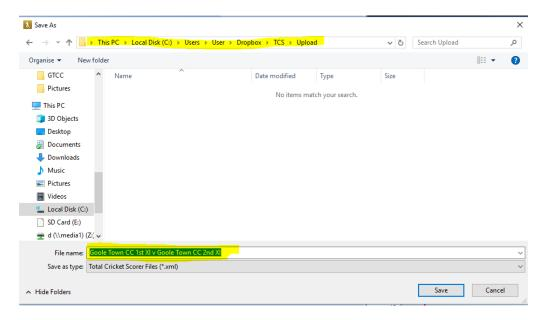
1. UPLOAD MATCH

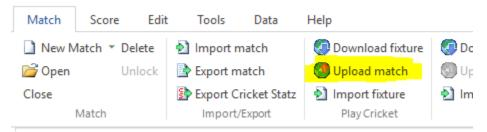
Select the MATCH tab and click Export Match.



i. In the window navigate to C:\Users\User\Dropbox\TCS\Upload



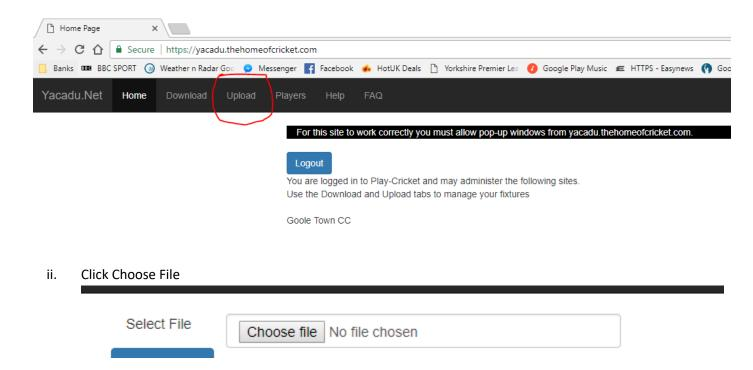
- ii. The File name should be entered for you. Take a note of what it is as you will need this in the next step.
- iii. Click Save
- iv. In the Match Tab, click on Upload Match



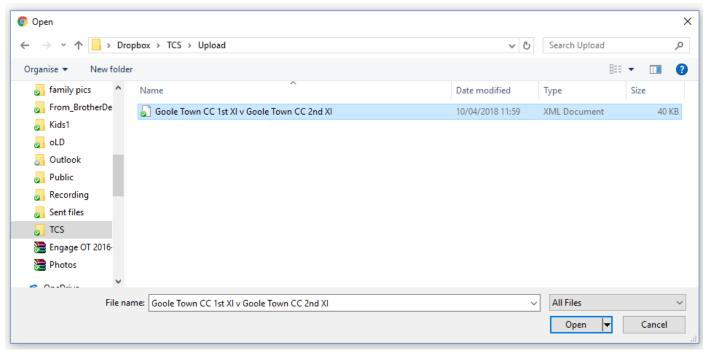
v. Click on Yes to the message and open the website.

You will be asked for your username and password. Complete these and select Login.

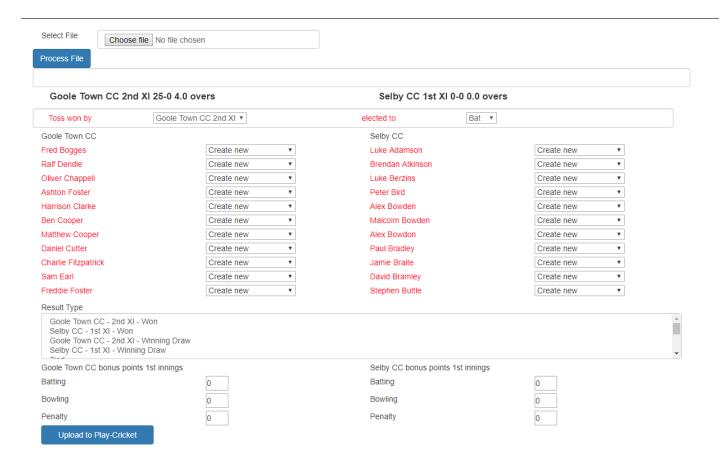
i. Click on Upload



iii. Find the file that you saved in part 3i

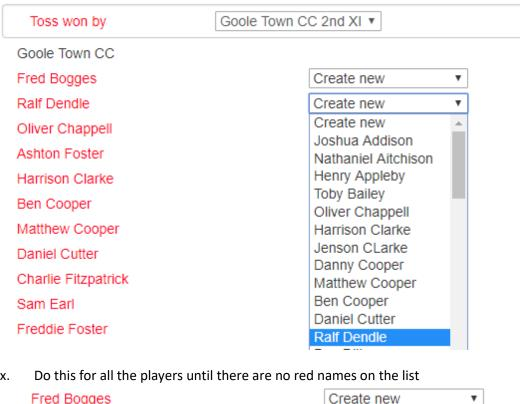


- iv. Click on it and Click Open and then click Process File
- v. The following screen will appear



- vi. Complete all the items on the screen
- vii. Ensure that the Toss information is correct
- viii. For each player in red writing click on the dropdown menu opposite their name and find their name.

Goole Town CC 2nd XI 25-0 4.0 overs



ix.

Fred Bogges Ralf Dendle Ralf Dendle

Choose the correct result from the Result Type menu х.



- Do not enter anything in the Points Section as this is done automatically. xi.
- Click Upload to Play-Cricket button xii.

Upload to Play-Cricket

You should receive a successful message at the top of the screen.