



Date: 19 October, 2022

Analysis of Funds Collected and Expenditure Incurred by Political Parties during Goa, Manipur, Punjab, Uttar Pradesh & Uttarakhand Assembly Elections, 2022

A Report by

Association for Democratic Reforms (ADR)

Association for Democratic Reforms,
T- 95, C.L. House, II Floor, Gautam Nagar,
Near Gulmohar Commercial Complex,
New Delhi – 110049

Tel: 011-4165 4200





Table of Contents

Executive Summary	
Observations of ADR	8
Recommendations of ADR	8
Detailed Report	
State-wise total funds collected	9
Party-wise total funds collected	
State-wise expenditure incurred	10
Party-wise expenditure incurred	1
State-wise expenditure under various heads	
Party-wise expenditure under various heads	13
Disclaimer	15
Contact Datails	10





Executive Summary

- Political parties are required to submit a statement of election expenditure to the Election Commission within **75 days of completion of Assembly Elections**. Accordingly, the last date of submission was **26 May, 2022**.
- The expenditure statement contains details of the total amount received as funds in the form of cash, cheques and demand drafts and the total amount spent under various heads.
- The expenditure statement contains information on the amount spent on the following heads at the **central** and **state levels** by the party:
 - o Publicity
 - Travel expenses
 - Other expenses
 - Expenditure towards candidates
 - Expenditure incurred on publishing criminal antecedents of the candidate(s)
 - o Expenses on Virtual Campaign through Social Media platforms/Apps/other means by party
- Political parties submit these statements providing information of **funds collected and spent between announcement and completion of elections.** This period could be between **3 weeks to 3 months** based on the notification issued by the Election Commission.
- This report analyses the funds received and expenditure incurred by recognized political parties, during the
 Assembly elections to Goa, Manipur, Punjab, Uttar Pradesh & Uttarakhand held between the months of
 January (elections announced on 08-01-2022) and March (elections completed on 12-03-2022), 2022.
- **8 National** Parties and **16 Regional** Parties have been considered for analysis in this report. However, the expenditure statements of only **13 political parties** are available on the Election Commission's website.
- The election expenditure statements of 2 National and 9 Regional parties are not available on the website of the ECI. These include CPM, NPEP, SP, AIFB, IUML, JDU, LJSP, Lok Janshakti Party (Ram Vilas), GFP, MGP and RSP.

	Status of Election I	-xperiuiture State	l	iviailipui, ruilj	State Units	SII & Uttarakii	and Assembly E	,	
						No. of	No. of		
Political Party	Submission Date	Central Headquarters	Goa	Manipur	Punjab	Uttar Pradesh	Uttarakhand	days by which submission is delayed	No. of Elections contested
CPI(ML)(L)	2 May, 2022	Submitted	Did not contest	Did not contest	Submitted	Submitted	Submitted	0 Day	3
BSP	17 May, 2022	Submitted	Did not contest	Did not contest	Submitted	Submitted	Submitted	0 Day	3
NCP	19-May-2022	Submitted	Submitted	Submitted	Did not contest	Submitted	Did not contest	0 Day	3
AAP	23 May, 2022	Submitted	Submitted	Did not contest	Submitted	Submitted	Submitted	0 Day	3
RLD	24 May, 2022	Submitted	Did not contest	Did not contest	Did not contest	Submitted	Submitted	0 Day	2
SAD	24 May, 2022	Submitted	Did not contest	Did not contest	Submitted	Did not contest	Did not contest	0 Day	1
AITC	27-May-2022	Submitted	Submitted	Did not contest	Did not contest	Did not contest	Did not contest	1 Day	1
Shivsena	30 May, 2022	Submitted	Submitted	Submitted	Did not contest	Submitted	Did not contest	3 Days	3
СРІ	17 June, 2022	Submitted	Did not contest	Submitted	Submitted	Submitted	Submitted	21 Days	4
INC	11 July, 2022	Submitted	Submitted	Submitted	Submitted	Submitted	Submitted	45 Days	5
NPF	19 July, 2022	Submitted	Did not contest	Submitted	Did not contest	Did not contest	Did not contest	53 Days	1
AIMIM	10 August, 2022	Submitted	Did not contest	Did not contest	Did not contest	Submitted	Submitted	75 Days	2





	Status of Election E	Expenditure State	ements - Goa,	Manipur, Punja	ab, Uttar Prade	esh & Uttarakh	and Assembly E	lections, 2022	
					State Units			No. of	
Political Party	Submission Date	Central Headquarters	Goa	Manipur	Punjab	Uttar Pradesh	Uttarakhand	days by which submission is delayed	No. of Elections contested
ВЈР	20 August, 2022	Submitted	Submitted	Submitted	Submitted	Submitted	Submitted	85 Days	5
SP	Unavailable on website of ECI	Unavailable on website of ECI	Did not contest	Did not contest	Unavailable on website of ECI	Unavailable on website of ECI	Unavailable on website of ECI	146 Days	3
AIFB	Unavailable on website of ECI	Unavailable on website of ECI	Did not contest	Did not contest	Did not contest	Unavailable on website of ECI	Did not contest	146 Days	1
IUML	Unavailable on website of ECI	Unavailable on website of ECI	Did not contest	Did not contest	Did not contest	Unavailable on website of ECI	Did not contest	146 Days	1
JDU	Unavailable on website of ECI	Unavailable on website of ECI	Did not contest	Unavailable on website of ECI	Unavailable on website of ECI	Unavailable on website of ECI	Did not contest	146 Days	3
LJSP	Unavailable on website of ECI	Unavailable on website of ECI	Did not contest	Did not contest	Did not contest	Unavailable on website of ECI	Did not contest	146 Days	1
Lok Janshakti Party (Ram Vilas)	Unavailable on website of ECI	Unavailable on website of ECI	Did not contest	Unavailable on website of ECI	Did not contest	Unavailable on website of ECI	Did not contest	146 Days	2
GFP	Unavailable on website of ECI	Unavailable on website of ECI	Unavailable on website of ECI	Did not contest	Did not contest	Did not contest	Did not contest	146 Days	1
MGP	Unavailable on website of ECI	Unavailable on website of ECI	Unavailable on website of ECI	Did not contest	Did not contest	Did not contest	Did not contest	146 Days	1
RSP	Unavailable on website of ECI	Unavailable on website of ECI	Did not contest	Did not contest	Unavailable on website of ECI	Did not contest	Did not contest	146 Days	1
СРМ	Unavailable on website of ECI	Unavailable on website of ECI	Did not contest	Did not contest	Unavailable on website of ECI	Unavailable on website of ECI	Unavailable on website of ECI	146 Days	3
NPEP	Unavailable on website of ECI	Unavailable on website of ECI	Did not contest	Unavailable on website of ECI	Did not contest	Did not contest	Did not contest	146 Days	1

Details provided in the Election Expenditure Statement

Funds Collected and Expenditure incurred by political parties

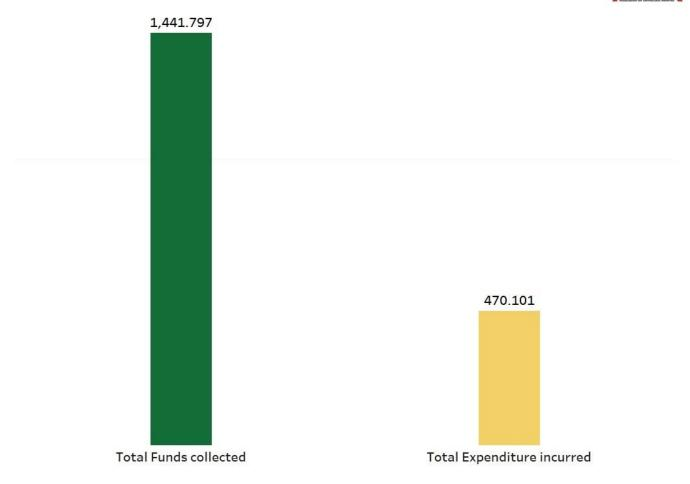
- The National political parties considered in this report are: BJP, INC, BSP, NCP, AITC and CPI. The Regional parties considered are CPI(ML)(L), AAP, RLD, SAD, Shivsena, AIMIM and NPF.
- Total funds collected by **13** political parties during **Goa, Manipur, Punjab, Uttar Pradesh & Uttarakhand Assembly Elections** held in 2022 was **Rs 1441.797 cr** and total expenditure incurred was **Rs 470.101 cr.**
- Funds collected by the parties at the Central Headquarters was Rs 1209.598 cr and expenditure was Rs 284.92 cr. Uttar Pradesh State Unit spent Rs 73.238 cr, Punjab State Unit spent Rs 33.95 cr, Uttarakhand State Unit spent Rs 33.678 cr, Manipur State Unit spent Rs 22.495 cr. while Goa State Unit spent Rs 21.82 cr.

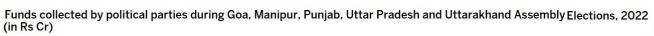


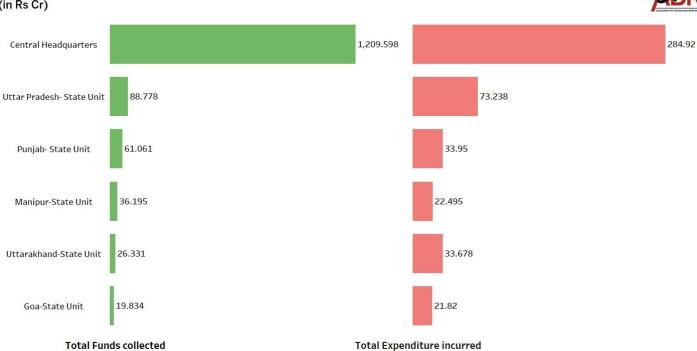


Total funds collected and expenditure incurred by political parties (in Rs Cr)









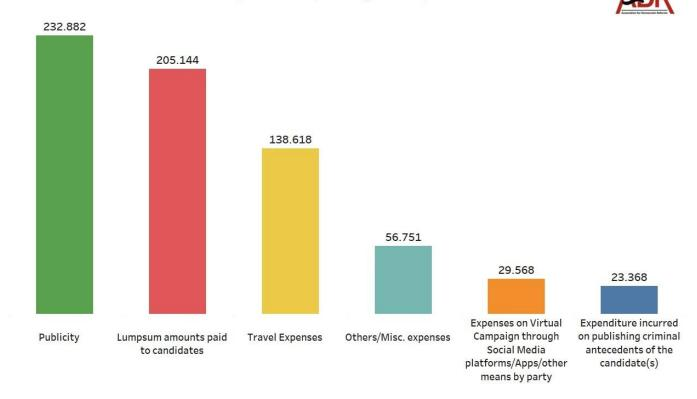




Expenditure incurred by political parties under various heads

- Political parties declare their expenditure under the heads of Publicity, Travel Expenses, Other/ Miscellaneous
 expenses, Lumpsum amount paid to their contesting candidates, Expenditure incurred on publishing
 criminal antecedents of the candidate(s) and Expenses on virtual campaign through social media
 platforms/Apps/other means by party.
- Political Parties that contested in Goa, Manipur, Punjab, Uttar Pradesh & Uttarakhand Assembly Elections, 2022, spent the highest, Rs 232.882 cr on Publicity, followed by Rs 205.144 cr on Lumpsum amount paid to candidates, Rs 138.618 cr on Travel expenses, Rs 56.751 cr on Other/Miscellaneous expenses, Rs 29.568 cr on Expenses on virtual campaign through social media platforms/Apps/other means by party and Rs 23.368 cr on Expenditure incurred on publishing criminal antecedents of the candidate(s).
- Expenditure on **Publicity** is **33.93**% of the overall expenditure declared under various heads.
- Expenditure on **Other/Miscellaneous** is **8.27%** of the overall expenditure declared under various heads.

Expenditure incurred by political parties under various heads during Goa, Manipur, Punjab, Uttar Pradesh and Uttarakhand Assembly Elections, 2022 (in Rs Cr)



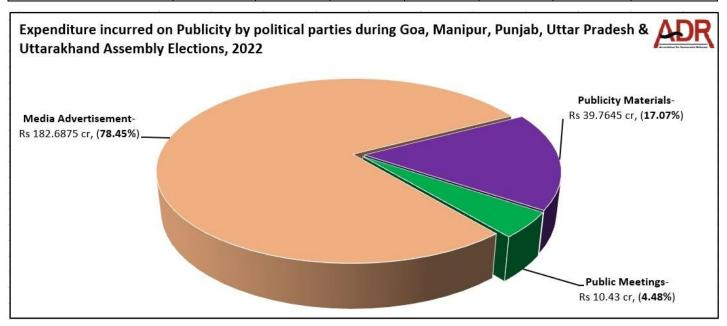
Expenditure on Publicity by political parties

- Political Parties are required to segregate their publicity expenses under three heads: Media Advertisement,
 Publicity Materials and Public Meetings.
- During Goa, Manipur, Punjab, Uttar Pradesh & Uttarakhand Assembly elections, political parties spent the maximum on Media Advertisement (Rs 182.6875 cr), followed by expenditure on Publicity Materials (Rs 39.7645 cr) and Public Meetings (Rs 10.43 cr).
- Publicity expenditure from Central Headquarters is the highest, Rs 137.01 cr or 58.83% of the total expenditure on publicity, followed by Rs 28.749 cr or 12.34% from Punjab state units, Rs 21.414 cr or 9.20% from Uttarakhand state units, Rs 17.637 cr or 7.57% from Goa state units, Rs 17.386 cr or 7.47% from Uttar Pradesh state units and Rs 10.686 cr or 4.59% from Manipur State Units.





	Expenses on Publicity during Goa, Manipur, Punjab, Uttar Pradesh & Uttarakhand Assembly Elections, 2022 (in Rs cr)									
Total expenditure on Publicity	Cambual			States Units						
	Central Headquarters	Goa	Manipur	r Punjab Uttar Prades		Uttarakhand	Total			
Media Advertisement (Print & Electronic, Bulk SMS, Cable, Website, TV channels, etc.)	122.702	14.268	4.0495	24.156	2.553	14.959	Rs 182.6875 cr			
Publicity Materials (Poster, Banners, Badges, stickers, Arches, Gates, Cut outs, Hoardings, flags, etc.)	12.946	2.851	4.1585	3.99	10.749	5.07	Rs 39.7645 cr			
Public Meetings	1.362	0.5181	2.478	0.603	4.084	1.385	Rs 10.43 cr			
Total	Rs 137.01 cr	Rs 17.637 cr	Rs 10.686 cr	Rs 28.749 cr	Rs 17.386 cr	Rs 21.414 cr	Rs 232.882 cr			



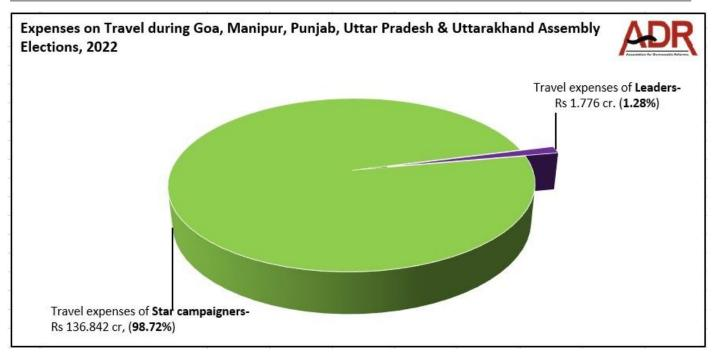
Expenditure on Travel by political parties

- The 'Travel' head was segregated into travel expenses incurred specifically on star campaigners and that of the party leaders.
- Political parties spent **98.72**% of their total travel expenses or **Rs 136.842 cr** on their **star campaigners** and the remaining **1.28**% or **Rs 1.776 cr** on travel of their **party leaders**.
- Travel expenses from **Central Headquarters** by itself was **Rs 79.311 cr** or **57.216%**, which was higher than the total travel expenses incurred from state units. Total travel expenses from **Uttar Pradesh** state Units were **Rs 43.50 cr** or **31.381%** of the total expenses incurred.

Total expenditure on Publicity	Expenses on Ti	Expenses on Travel during Goa, Manipur, Punjab, Uttar Pradesh & Uttarakhand Assembly Elections, 2022 (in Rs cr)									
	Cambual			States Units							
	Central Headquarters	Goa	Manipur	Punjab	Uttar Pradesh	Uttarakhand	Total				
Travel expenses of Star campaigners	78.839	0.1806	2.6157	3.4955	43.479	8.232	Rs 136.842 cr				
Travel expenses of Leaders	0.472	0.0924	0.4023	0.6925	0.021	0.096	Rs 1.776 cr				
Total	Rs 79.311 cr	Rs 0.273 cr	Rs 3.018 cr	Rs 4.188 cr	Rs 43.50 cr	Rs 8.328 cr	Rs 138.618 cr				







Observations of ADR

- The election expenditure statements of CPM, NPEP, SP, AIFB, IUML, JDU, LJSP, Lok Janshakti Party (Ram Vilas), GFP, MGP, RSP are not available in the public domain despite contesting elections, with a total delay of more than four months.
- It must be noted that out of 13 political parties analysed in this report, only **SAD declared donations through electoral bonds worth Rs 50 lakhs in their election expenditure statement** for the Assembly elections 2022.

Recommendations of ADR

- It must be made mandatory for all political parties to submit their statements of expenditure in the format given by the ECI, within the prescribed time limit. Political parties not submitting on time or in the prescribed format should be heavily penalized.
- The **details of all donors** who contribute to national and regional parties exclusively for their election campaigns must be declared in the public domain irrespective of the amount donated.
- A format similar to the donations report along with the date of donations, submitted to the ECI on an annual basis, has to be prescribed for the expenditure statement so as to bring in more transparency in the finances of the political parties especially during elections when it is said that black money plays a major role.
- Where possible, expenditure must be limited to transactions via cheque/DD/RTGS so as to reduce use of black money in elections, as per the transparency guidelines issued by the ECI.
- Similar to the shadow observers of the ECI for monitoring expenditure of candidates, there must also be observers for monitoring the expenditure of political parties.





Detailed Report

State-wise total funds collected

- The election expenditure reports of political parties contain information on the funds collected at the Central Headquarter of the party as well as at its State Unit.
- Political parties collected a total of Rs 1209.598 cr at the Central level, through cash and cheque/DD. This
 constituted 83.9% of the total funds collected by political parties during Goa, Manipur, Punjab, Uttar Pradesh
 & Uttarakhand Assembly Elections, 2022.
- Among the state units, the political parties collected the maximum amount of Rs 88.778 cr from Uttar
 Pradesh, which formed 6.2% of the total funds, collected at the state levels.
- The most preferred mode of collection was by **cheque/DD** where the parties collected **Rs 1413.614 cr**, which formed **98.0453**% of the total funds collected both at the state and central levels.
- 1.9546% or Rs 28.181 cr funds collected by the political parties through cash.
- Only Uttar Pradesh State Unit of political parties collected funds in kind worth Rs 19,000.

Mode of funds collection	Funds collec	radesh &					
		Total Funds					
	Central Headquarters	Goa	Manipur	Punjab	Uttar Pradesh	Uttarakhand	i otal Funds
By Cash	21.914	0	0.505	5.2215	0.536	0.0045	Rs 28.181 cr
By Cheque/DD*	1187.684	19.834	35.69	55.8397	88.24	26.3265	Rs 1413.614 cr
In kind/Bank Interest	0	Rs 0.0019 cr					
Total	Rs 1209.598 cr	Rs 19.834 cr	Rs 36.195 cr	Rs 61.061 cr	Rs 88.778 cr	Rs 26.331 cr	Rs 1441.797 cr

^{*}This includes Rs 50 lakhs received by SAD from Electoral Bonds

Party-wise total funds collected

- Among political parties, **BJP** collected the maximum funds of **Rs 914.03** cr, **90.56%** or **Rs 827.76** cr of which was collected at party's Central Headquarter level.
- INC collected the second highest funds worth Rs 240.105 cr, and AITC has collected the third highest funds of Rs 224.372 cr), 100% of which was collected by the Central headquarter.

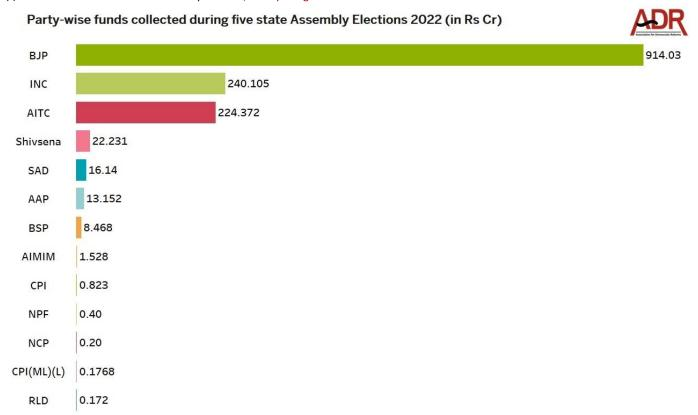
	Funds collecte	Jttarakhand					
Political Party	Central Headquarters		Total Funds				
		Goa	Manipur	Punjab	Uttar Pradesh	Uttarakhand	
ВЈР	827.76	0.911	14.785	44.073	25.691	0.81	Rs 914.03 cr
INC	113.283	18.361	20.959	0.574	61.497	25.431	Rs 240.105 cr
AITC	224.372	0	-	-	-	-	Rs 224.372 cr
Shivsena	21.778	0.45	0.003	-	0.0001	-	Rs 22.231 cr
SAD	0	-	-	16.14	-	-	Rs 16.14 cr
AAP	12.446	0.112	-	0.203	0.324	0.067	Rs 13.152 cr
BSP	8.468	-	-	0	0	0	Rs 8.468 cr
AIMIM	0.341	-	-	-	1.187	0	Rs 1.528 cr
СРІ	0.655	-	0.0479	0.06	0.0378	0.022	Rs 0.823 cr
NPF	0	-	0.40	-	-	-	Rs 0.40 cr
NCP	0.20	0	*	-	0	-	Rs 0.20 cr
CPI(ML)(L)	0.136	-	-	0.0112	0.0287	0.00087	Rs 0.1768 cr
RLD	0.159	-	-	-	0.013	0	Rs 0.172 cr





	Funds collected by political parties during Goa, Manipur, Punjab, Uttar Pradesh & Uttarakhand Assembly Elections, 2022 (in Rs Cr)										
Political Party	Central Headquarters		Total Funds								
		Goa	Manipur	Punjab	Uttar Pradesh	Uttarakhand					
Grand Total	Rs 1209.598 cr	Rs 19.834 cr	Rs 19.834 cr Rs 36.195 cr Rs 61.061 cr Rs 88.778 cr Rs 26.331 cr								

(-) Did not contest in the State Assembly election, *Party has given Rs 10 lakhs to state unit.



State-wise expenditure incurred

- The Central Headquarters of the political parties spent the maximum worth Rs 284.92 cr, followed by Uttar Pradesh State Unit which spent Rs 73.238 cr, Punjab State Unit which spent Rs 33.95 cr, Uttarakhand State Unit which spent Rs 33.678 cr, Manipur State Unit which spent Rs 22.495 cr and Goa State Unit which reported incurring an expenditure of Rs 21.82 cr.
- Out of the total expenditure of **Rs 470.101 cr, 86.0343**% or **Rs 404.448 cr** was spent by cheque/DD by political parties together.
- **Rs 56.371 cr** is **'remaining unpaid'** which formed **11.9912**% of the total expenditure reported by political parties.
- Rs 28.355 cr is 'remaining unpaid' at the Central Headquarters by political parties.
- Expenditure in cash was least preferred by the political parties, as only 1.9745% or Rs 9.282 cr of the total expenditure was incurred in this mode.

Mode of expenditure incurred	Total Expen	ar Pradesh &									
	Control		Total								
	Central Headquarters	Goa	Manipur	Punjab	Uttar Pradesh	Uttarakhand	Expenditure				
By Cash	0.1903	0.048	8.7260	0.152	0.1640	0.0017	Rs 9.282 cr				
By Cheque/DD	256.374	21.246	12.765	31.146	51.944	30.9726	Rs 404.448 cr				
Remaining unpaid	28.355	0.526	0.526 1.004 2.652 21.130 2.704								
Total	Rs 284.92 cr	Rs 21.82 cr	Rs 22.495 cr	Rs 33.95 cr	Rs 73.238 cr	Rs 33.678 cr	Rs 470.101 cr				





Party-wise expenditure incurred

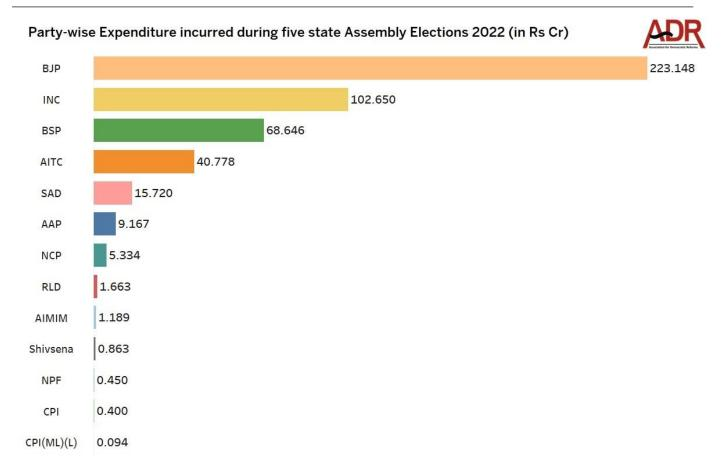
- Out of the total expenditure of **Rs 470.101 cr**, **BJP** incurred the maximum expenditure of **Rs 223.148 cr**, which forms **47.47%** of total expenditure.
- **INC** spent the second highest expenditure of **Rs 102.65 cr, and BSP** has spent the third highest expenditure of a total of **Rs 68.646 cr, 100% of which** was spent from Central headquarter.
- SAD and NPF are the only parties that have incurred no expenditure at the central Headquarter.

	Total Expendit	Pradesh &					
Political Party	Central		Total Expenditure				
	Headquarters	Goa	Manipur	Punjab	Uttar Pradesh	Uttarakhand	
ВЈР	86.374	13.986	11.402	18.063	66.784	26.539	Rs 223.148 cr
INC	72.536	7.554	10.471	0.033	4.964	7.092	Rs 102.65 cr
BSP	68.646	-	-	0	0	0	Rs 68.646 cr
AITC	40.778	0	-	-	-	-	Rs 40.778 cr
SAD	0	-	-	15.72	-	-	Rs 15.72 cr
AAP	8.730	0.0344	-	0.0983	0.2778	0.026	Rs 9.167 cr
NCP	5.28	0	0.054	-	-	-	Rs 5.334 cr
RLD	1.6493	-	-	-	0.0135	0	Rs 1.663 cr
AIMIM	0.0175				1.172	0	Rs 1.189 cr
Shivsena	0.573	0.2458	0.0439	-	0	-	Rs 0.863 cr
NPF	0	-	0.45	-	-	-	Rs 0.45 cr
СРІ	0.272	-	0.074	0.025	0.0072	0.0213	Rs 0.40 cr
CPI(ML)(L)	0.064	-	-	0.011	0.019	0	Rs 0.094 cr
Grand Total	Rs 284.92 cr	Rs 21.82 cr	Rs 22.495 cr	Rs 33.95 cr	Rs 73.238 cr	Rs 33.678 cr	Rs 470.101 cr

⁽⁻⁾ Did not contest in the State Assembly election







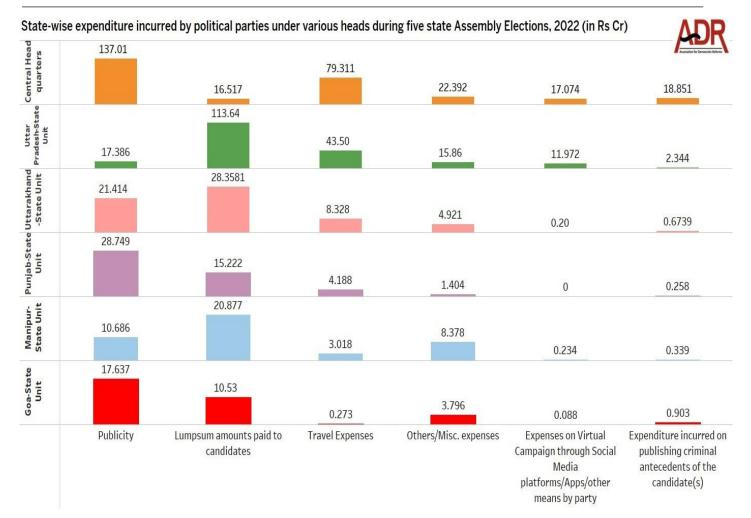
State-wise expenditure under various heads

- Political parties declare their expenditure under the heads of Publicity, Travel Expenses, Other/ Miscellaneous
 expenses, Lumpsum amount paid to their contesting candidates, Expenditure incurred on publishing
 criminal antecedents of the candidate(s) and Expenses on virtual campaign through social media
 platforms/Apps/other means by party.
- Out of a total expenditure of **Rs 686.331 cr** under various heads, political parties spent the maximum amount of **Rs 232.882 cr** on Publicity followed by **Lumpsum amount paid to candidates** worth **Rs 205.144 cr**.
- Central Headquarters spent the maximum amount of Rs 137.01 cr on Publicity, followed by Punjab state unit which spent Rs 28.749 cr and Uttarakhand state unit which spent Rs 21.414 cr.

Francisco de la companya de la compa		State-wise Election Expenditure of Political Parties under various heads during Goa, Manipur, Punjab, Uttar Pradesh & Uttarakhand Assembly Elections, 2022 (in Rs Cr)							
Expenditure under various Heads	Central	Central State Units							
	Headquarters	Goa	Manipur	Punjab	Uttar Pradesh	Uttarakhand			
Publicity	137.01	17.637	10.686	28.749	17.386	21.414	Rs 232.882 cr		
Lumpsum amounts paid to candidates	16.517	10.530	20.8774	15.2215	113.64	28.3581	Rs 205.144 cr		
Travel Expenses	79.311	0.273	3.018	4.188	43.500	8.328	Rs 138.618 cr		
Others/Misc. expenses	22.392	3.796	8.378	1.404	15.86	4.9210	Rs 56.751 cr		
Expenses on Virtual Campaign through Social Media platforms/Apps/other means by party	17.074	0.0880	0.234	0	11.972	0.20	Rs 29.568 cr		
Expenditure incurred on publishing criminal antecedents of the candidate(s)	18.851	0.903	0.3386	0.2575	2.344	0.6739	Rs 23.368 cr		
Total	Rs 291.155 cr	Rs 33.227 cr	Rs 43.532 cr	Rs 49.82 cr	Rs 204.702 cr	Rs 63.895 cr	Rs 686.331 cr		







Party-wise expenditure under various heads

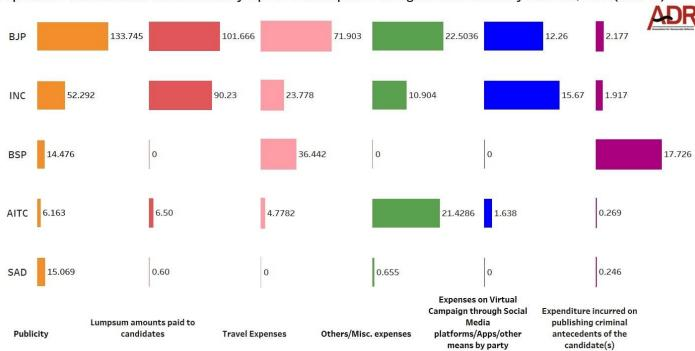
- The political parties spent a total of **Rs 686.331 cr** on publicity, travel, miscellaneous expenses, lumpsum amount to candidates, Expenditure incurred on publishing criminal antecedents of the candidate(s) and Expenses on Virtual Campaign through Social Media platforms/Apps/other means by party.
- The parties spent the highest on Publicity (Rs 232.882 cr or 33.93% of total expenditure) followed by Rs 205.144 cr or 29.89% of total on Lumpsum amounts paid to candidates and Rs 138.618 cr on Travel (20.20% of total expenditure).
- The top 3 Parties which spent the highest are: **BJP** (Rs 344.255 cr) followed by **INC** (Rs 194.79 cr) and **BSP** (Rs 68.644 cr).
- BJP has incurred the maximum expenses, Rs 133.745 cr under Publicity, which forms 57.43% of the total expenditure incurred by all political parties on Publicity.
- BJP, INC and AITC have incurred Rs 101.666 cr, Rs 90.23 cr and Rs 6.50 cr respectively under Lumpsum amounts paid to candidates.
- Political parties have incurred Rs 29.568 cr under 'Expenses on Virtual Campaign through Social Media platforms/Apps/other means by party', which forms 4.31% of the total expenditure incurred by all political parties under this head.
- Political parties have incurred Rs 23.368 cr under 'Expenditure incurred on publishing criminal antecedents of the candidate(s)', which forms 3.40% of the total expenditure incurred by all political parties under this head.





State-wis	e Election Expend				•	njab, Uttar Pradesh &	
Political Party	Publicity	Travel Expenses	Others/Misc. expenses	Lumpsum amounts paid to candidates	Expenditure incurred on publishing criminal antecedents of the candidate(s)	Expenses on Virtual Campaign through Social Media platforms/Apps/other means by party	Total
BJP	133.745	71.903	22.5036	101.6664	2.177	12.26	Rs 344.255 cr
INC	52.292	23.778	10.904	90.23	1.917	15.67	Rs 194.79 cr
BSP	14.476	36.442	0	0	17.726	0	Rs 68.644 cr
AITC	6.1632	4.7782	21.4286	6.50	0.269	1.638	Rs 40.777 cr
SAD	15.069	0	0.655	0.60	0.246	0	Rs 16.57 cr
AAP	8.103	0.616	0.773	1.267	0.566	0	Rs 11.324 cr
NCP	0.7319	0.0238	0	4.45	0.03	0	Rs 5.236 cr
RLD	1.485	0.0305	0.147	0	0.217	0	Rs 1.88 cr
AIMIM	0.4207	0.7475	0.0214	0	0.1396	0	Rs 1.3292 cr
Shivsena	0.3036	0.2366	0	0.25	0.073	0	Rs 0.863 cr
NPF	0.0683	0.0356	0.2382	0.1078	0	0	Rs 0.45 cr
CPI	0.024	0.0256	0.0106	0.0728	0	0	Rs 0.133 cr
CPI(ML)(L)	0	0.0012	0.07	0	0.0077	0	Rs 0.079 cr
Total	Rs 232.882 cr	Rs 138.618 cr	Rs 56.751 cr	Rs 205.144 cr	Rs 23.368 cr	Rs 29.568 cr	Rs 686.331 cr









Disclaimer

Source for the data used in the report are the Election Expenditure statements submitted by the political parties to the Election Commission of India. These can be accessed from https://eci.gov.in/candidate-political-parties/expenditure-reports/expenditure-reports/. ADR does not add or subtract any information, unless the EC changes the data. In particular, no unverified information from any other source is used. The data can be accessed from the websites of the ECI. While all effort has been made to ensure that the information is in keeping with what is mentioned in the statements submitted by the political parties, in case of discrepancy between information in this report and that given in their statements, the information reported by the parties should be treated as correct. Association for Democratic Reforms (ADR), National Election Watch (NEW) and their volunteers are not responsible or liable for any direct, indirect special, or consequential damages, claims, demands, losses of any kind whatsoever, made, claimed, incurred or suffered by any party arising under or relating to the usage of data provided by ADR through this report.

It is to be noted that ADR undertakes great care and adopts utmost due diligence in analysing and dissemination of the audit, donations and Election expenditure reports of the political parties submitted with the Election Commission of India. Such information is only aimed at highlighting the increased misuse of money in our electoral and political process so as to facilitate a system of transparency, accountability and good governance and to enable voters to form an informed choice. Therefore, it is expected that anyone using this report shall undertake due care and utmost precaution while using the data provided by ADR. ADR is not responsible for any mishandling, discrepancy, inability to understand, misinterpretation or manipulation, distortion of the data in such a way so as to benefit or target a particular political party or politician or candidate.

Contact Details

State Coordinators

Mr. Sanjay Singh	Mr. Manoj Dhyani	Mr.Jaskirat Singh	Mr Babloo	Mr. Bhasker Assoldekar
Uttar Pradesh state	Uttarakhand state coordinator	Punjab state	Loitongbam	Goa state coordinator
coordinator	+91-9756201936	coordinator	Manipur state	+91-98203-53159
+91-94151-14151	+91-9412145589	+91-93160-84953	coordinator	vibhanatural@hotmail.com
sanjaysingh033@gmail.com	rtinewsindiaeditor@gmail.com	jaskirats@gmail.com	+91 9862008838	
Dr Lenin +91-99355-99333 +91-99355-99330 <u>lenin@pvchr.asia</u>	Mr. BP Maithani	Parvinder Singh	bloitongbam@gmail .com	
	+91-9012878346 maithani 56@yahoo.com	Kittna +91 9814313162 pavikittna@gmail.co		
Mr. Mahesh Anand		<u>m</u>		
+91-94152-33694				
+91-99367-47774				
gramswarajsamiti@gmail.com				

National Election Watch (NEW) & Association for Democratic Reforms (ADR)

Media and Journalist	Maj Gen Anil Verma (Retd.)	Prof Jagdeep Chhokar	Prof Trilochan Sastry
Helpline	Head - NEW & ADR	IIM Ahmedabad (Retd.)	IIM Bangalore
+91 80103 94248 Email: <u>adr@adrindia.org</u>	+91 8826479910 anilverma@adrindia.org	Founder Member- NEW & ADR jchhokar@gmail.com	Founder Member - NEW & ADR +919448353285, tsastry@gmail.com