



Date: 10-04-2018

ANALYSIS OF INCOME & EXPENDITURE OF BJP & INC: FY- 2016-2017

A Report by Association for Democratic Reforms

Association for Democratic Reforms

T-95, II floor, C.L. House, Gautam Nagar New Delhi – 110 049

Email: adr@adrindia.org; Phone: 011-4165 4200

Contact Details

Media and Journalist
Helpline
+91 80103 94248
Email: adr@adrindia.org

Maj. Gen Anil Verma (Retd.)

Head

National Election Watch,
Association for Democratic

Reforms

+91 11 4165 4200

+91 88264 79910

anilverma@adrindia.org

Prof Jagdeep Chhokar
IIM Ahmedabad (Retd.)
Founder Member
National Election Watch,
Association for Democratic
Reforms
+91 99996 20944
jchhokar@gmail.com

Prof Trilochan Sastry
IIM Bangalore
Founder Member,
National Election Watch,
Association for Democratic
Reforms
+91 94483 53285
trilochans@iimb.ernet.in





Table of Contents

Analysis of Income & Expenditure of BJP & INC: FY- 2016-2017	1
Detailed Report	
Introduction	3
Submission of audited reports by the National Parties	3
Total Income and Expenditure of National Political Parties for - FY-2016-2017	
Total Income of National Parties FY 2016-2017	5
Comparison of total income of National Parties between FY 2015-16 and 2016-17	5
Top 3 sources of income of BJP and INC for FY-2016-2017	ε
Top 3 items of expenditure of BJP and INC Parties for FY 2016-2017	7
All sources of income declared by National Parties: FY 2016-17	8
Observations and Recommendations of ADR	g
Observations	g
Recommendations	g
Disclaimer	g
Contact Details	1





Analysis of Income & Expenditure of BJP & INC: FY- 2016-2017 Detailed Report

Introduction

Political parties have multiple sources of funding and therefore accountability and transparency should be an important aspect of their functioning. It is essential to have comprehensive and transparent accounting methods and systems which should reveal the true financial position of the parties.

It is to be noted that ADR had released the "Analysis of Income & Expenditure of National Political Parties for FY-2016-2017" on 07-02-2018 without the details of BJP and INC as the audit reports of these National Parties were not available in the public domain. For a copy of the report released earlier, with details of BSP, NCP, CPI, CPM and AITC, please visit: https://bit.ly/2EovSdN

The National Parties include Bharatiya Janata Party (**BJP**), Indian National Congress (**INC**), Bahujan Samaj Party (**BSP**), Nationalist Congress Party (**NCP**), Communist Party of India (**CPI**), Communist Party of India (Marxist) (**CPM**) and All India Trinamool Congress (**AITC**).

Submission of audited reports by the National Parties

- The due date for submission of annual audited accounts for the parties was 30th Oct,'17.
- BSP, CPM and AITC submitted their audit reports on time while CPI submitted its audit report 22 days after the due date for submission.
- NCP submitted its audited report on 19th January, 2018, more than **two months** after the due date for submission
- **BJP** submitted its audited report on 8th Feb, 2018 (**99 days delayed**) and **INC** submitted its audited report on 19th March, 2018 (**138 days delayed**).

Due date for submission: 30 th Oct,'17						
Party	Date of submission	Delay in submitting their report				
BSP	26th October,'2017	-				
СРМ	26th October,'2017	-				
AITC	27th October,'2017	-				
СРІ	23rd, November,'2017	22 days				
NCP	19th, January, '2018	79 days				
ВЈР	8 th , Feb, 2018	99 days				
INC	19 th , March, 2018	138 days				



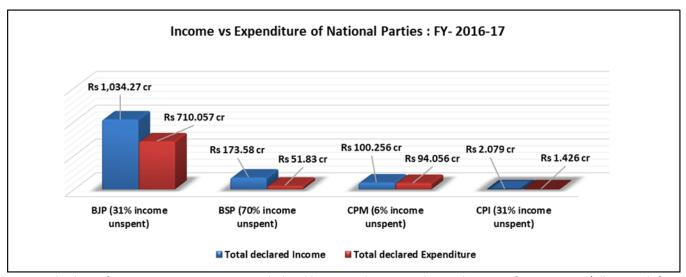


Total Income and Expenditure of National Political Parties for - FY-2016-2017

- **7 National Parties** (BJP, INC, BSP, NCP, CPM, CPI and AITC) have declared a **total income** of **Rs. 1,559.17 cr**, collected from all over India.
- The 7 National Parties declared a total expenditure of Rs 1,228.26 cr.
- **BJP** declared the maximum expenditure of **Rs 710.057 cr** during FY-2016-17 while **INC** incurred a total expenditure of **Rs 321.66 cr** (Rs 96.30 cr more than its total income).
- 70% of total income of BSP, 31% of the total income of BJP & CPI and 6% of the total income of CPM during FY 2016-17 was declared unspent.

	Total income and expenditure declared by National Parties, FY 2016-17 (Rs in cr)							
Party	Total declared Income	Total declared Expenditure	Total declared Expenditure Excess of income over expenditure					
ВЈР	1,034.27	710.057	324.213	31%				
INC	225.36	321.66	-96.3	-43%				
BSP	173.58	51.83	121.75	70%				
СРМ	100.256	94.056	6.2	6%				
NCP	17.235	24.967	-7.732	-45%				
AITC	6.39	24.26	-17.87	-280%				
CPI	2.079	1.426	0.653	31%				
Total	Rs 1,559.17 cr	Rs 1,228.26 cr	Rs 330.91 cr	21.22%				

Table: Total income and expenditure declared by National Parties in their audit reports for FY 2016-17 (All over India)



Graph: Share of income remaining unspent, as declared by National Parties in their audit reports for FY 2016-17 (All over India)



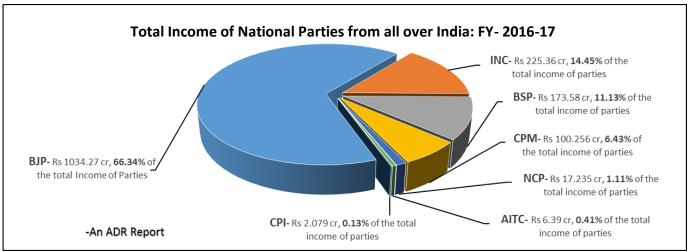


Total Income of National Parties FY 2016-2017

- The total income of the National Parties has been compiled from the income from various sources pan India, as submitted in their Income Tax Returns.
- BJP has shown the highest income amongst the National Parties with a total income of Rs 1,034.27 cr during
 FY 2016-17. This forms 66.34% of the total income of National Parties added together during FY 2016-17.
- INC has shown the second highest income amongst the National Parties with a total income of Rs 225.36
 cr during FY 2016-17. This forms 14.45% of the total income of National Parties added together during FY 2016-17.
- **CPI** declared the <u>lowest income</u> of **Rs 2.079 cr** which forms a mere 0.13% of the total income of the 7 National Parties during the FY 2016-17.

	Income of National Parties for FY-2016-17 (Rs. in cr)							
National Party	ВЈР	INC	BSP	СРМ	NCP	AITC	СРІ	
Total Income	Rs 10,34,27,20,346 (Rs 1,034.27 cr)	Rs 2,25,36,19,797 (Rs 225.36 cr)	Rs 1,73,58,26,754 (Rs 173.58 cr)	Rs 1,00,25,65,371 (<i>Rs</i> 100.256 cr)	Rs 17,23,53,989 (Rs 17.235 cr)	Rs 6,39,48,999 (Rs 6.39 cr)	Rs 2,07,92,330 (Rs 2.079 cr)	
% Share in total Income	66.34%	14.45%	11.13%	6.43%	1.11%	0.41%	0.13%	
Grand Total	Rs 1,559.17 cr							

Table: Total income declared by National Parties in their ITR for FY 2016-17 (All over India)



Graph: Total income declared by National Parties in their ITRs for FY 2016-17 (All over India)

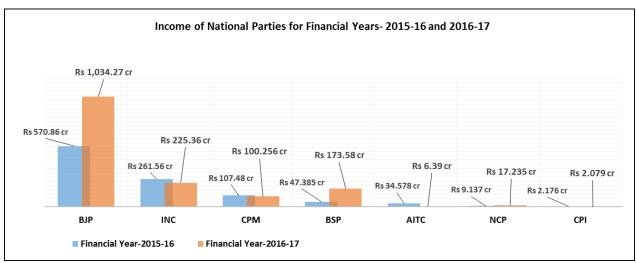
Comparison of total income of National Parties between FY 2015-16 and 2016-17

- Between FY 2015-16 and 2016-17, the income of BJP increased by 81.18% (Rs 463.41 cr) from Rs 570.86 cr during FY 2015-16 to Rs 1,034.27 cr during FY 2016-17 while the income of INC decreased by 14% (Rs 36.20 cr) from Rs 261.56 cr during FY 2015-16 to Rs 225.36 cr during FY 2016-17.
- Income of BSP increased by 266.32% (Rs 126.195 cr) from Rs 47.385 cr during FY 2015-16 to Rs 173.58 cr during FY 2016-17 while the income of NCP increased by 88.63% (Rs 8.098 cr) from Rs 9.137 cr during FY 2015-16 to Rs 17.235 cr during FY 2016-17.
- It is to be noted that between FY 2015-16 and 2016-17, the income of **AITC decreased** by **81.52**% (Rs 28.188 cr), **CPM decreased** by **6.72**% (Rs 7.224 cr).

Page **5** of **9**



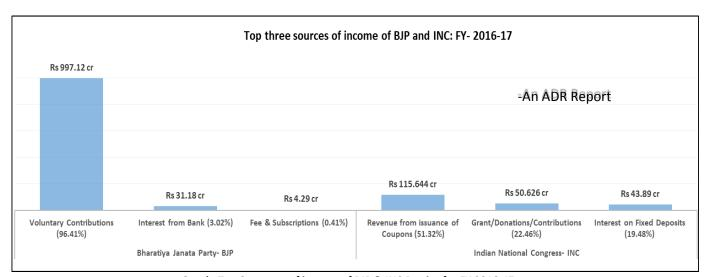




Graph: Total income of National Parties for Financial Years: 2015-16 and 2016-17

Top 3 sources of income of BJP and INC for FY-2016-2017

- BJP and INC have declared **donations/contributions** as one of their 3 main sources of income. **BJP** Rs 997.12 cr and **INC** Rs 50.626 cr.
- Grant/ donations/ contributions of Rs 997.12 cr declared by BJP forms 96.41% of the total income of the party during FY 2016-17. Declaration of Rs 115.644 cr under Revenue from issuance of Coupons by INC forms the top most income of the party, contributing 51.32% of the total income of the party during FY 2016-17.



Graph: Top 3 sources of income of BJP & INC Parties for FY 2016-17



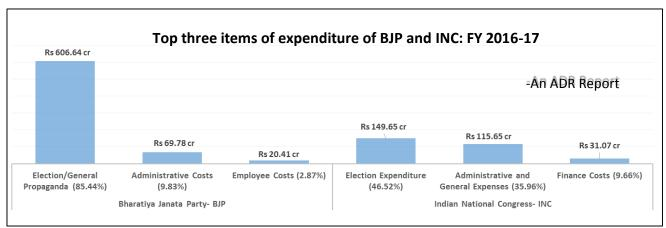


National		Financial Year- 2016-17				
Party	Total Income	Top 3 Sources of Income	Amount (Rs in cr)	Share of Income		
		Voluntary Contributions	997.12	96.41%		
818	Rs 1,034.27 cr	Interest from Bank	31.18	3.02%		
ВЈР		Fee & Subscriptions	4.29	0.41%		
		Other Income	1.68	0.16%		
		Revenue from issuance of Coupons	115.644	51.32%		
INC	Rs 225.36 cr	Grant/Donations/Contributions	50.626	22.46%		
		Interest on Fixed Deposits & Saving Bank Interest	43.20	19.48%		
		Other Income	15.79	6.74%		

Table: Top 3 sources of income of BJP and INC as declared in their audit reports for FY-2016-17

Top 3 items of expenditure of BJP and INC Parties for FY 2016-2017

- The maximum expenditure for BJP during FY 2016-17 was towards Election/ General Propaganda, which amounted to Rs 606.64 cr followed by expenses towards Administrative Cost, Rs 69.78 cr.
- INC spent the maximum of Rs 149.65 cr on Election Expenditure followed by expenditure of Rs 115.65 cr on Administrative and General Expenses.



Top 3 items of expenditure of BJP and INC Parties for FY 2016-17

National	Total	Financial Year- 2016-17				
Party	Expenditure	Top 3 Items of Expenditure	Amount (Rs in cr)	% of Expenditure		
		Election/ General Propaganda	606.64	85.44%		
	Rs 710.057 cr	Administrative Costs	69.78	9.83%		
ВЈР		Employee Costs	20.41	2.87%		
		Other Expenditure	13.227	1.86%		
		Election Expenditure	149.65	46.52%		
INC	Rs 321.66 cr	Administrative and General Expenses	115.65	35.96%		
INC		Finance Costs	31.07	9.66%		
		Other Expenditure	25.29	7.86%		

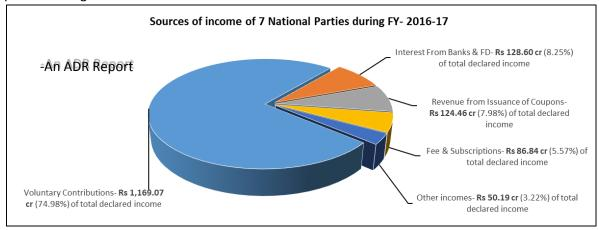
Table: Top 3 items of expenditure of BJP and INC Parties as declared in their audit reports for FY-2016-17





All sources of income declared by National Parties: FY 2016-17

- 7 National parties have collected maximum **74.98%** (Rs 1,169.07 cr) income from **Voluntary contributions** for FY- 2016-17.
- During FY- 2016-17, National Parties have received Rs 128.60 cr income from Interest from Banks & FD.
- **7.98%** or **Rs 124.46 cr** was income generated through **Revenue from Issuance of coupons** by National parties during FY- 2016-17.



Graph: All sources of income declared by National parties in their audit reports during FY-2016-17

All sources of income	National Party : FY- 2016-17							
declared by National parties	ВЈР	INC	BSP	СРМ	NCP	AITC	СРІ	Total
Voluntary Contributions	997.12	50.626	75.26	36.663	6.621	2.17	0.615	Rs 1,169.074 cr
Interest From Banks & FD	31.18	43.89	33.696	18.225	0.235	0.847	0.5297	Rs 128.603 cr
Revenue from Issuance of Coupons	-	115.644	0	0.063	8.752	0	-	Rs 124.46 cr
Fee & Subscriptions	4.29	13.437	64.624	0.5349	0.619	2.529	0.8087	Rs 86.843 cr
Levi Received	-	-	-	40.022	-	-	0.121	Rs 40.143 cr
Miscellaneous Income/Other income	0.093	1.761	0.0013	3.96	0.0007	0	0.0045	Rs 5.821 cr
Sale of Publications	1.17	0	-	0.787	-	-	-	Rs 1.96 cr
Revenue from subscription/ Advt.	-	-	-	-	0.914	-	-	Rs 0.914 cr
Sale of Newspapers, Mukhopatra, Hawker & Sarad Sankhya	0.041	-	1	1	-	0.843	-	Rs 0.884 cr
Rent Received	0.223	-	-	-	-	-	-	Rs 0.223 cr
Interest on Income Tax Refund	0.15	-	-	-	-	0.001	-	Rs 0.151 cr
Sundry Balance Written Off	-	-	-	-	0.0927	-	-	Rs 0.093 cr
Revenue from sale of flags & badges	-	-	-	-	0	-	-	Rs 0
Grand Total	Rs 1,034.27 cr	Rs 225.36 cr	Rs 173.58 cr	Rs 100.256 cr	Rs 17.236 cr	Rs 6.39 cr	Rs 2.079 cr	Rs 1,559.17 cr

Table: All sources of income declared by National parties in their audit reports during FY-2016-17





Observations and Recommendations of ADR

Observations

- 4 out of 7 National Parties (BJP, INC, NCP and CPI) have consistently delayed submitting their audit reports for the past five years. The top major parties, BJP and INC, have **delayed** submitting their audit reports by an average of almost **6 months**.
- It is observed that the 7 National Parties' total income has **increased by 51%**, in other words by Rs 525.99 cr. The total income of the 7 National Parties increasing **from Rs 1,033.18 cr during FY- 2015-16** to **Rs 1,559.17 cr during FY- 2016-17**.
- 7 National parties have collected maximum **74.98%** (Rs 1,169.07 cr) income from **voluntary contributions** for FY-2016-17. In contrast, the parties had have received 60% (Rs 616.05 cr) of their income from voluntary contributions during FY-2015-16.

Recommendations

- The Supreme Court gave a judgment on September 13, 2013 declaring that no part of a candidate's affidavit should be left blank. Along the same lines, we recommend that the Election Commission India impose rules that no part of the Form 24A submitted by political parties providing details of donations above Rs 20,000 should be left blank.
- Full details of all **donors should be made available for public scrutiny under the RTI**. Some countries where this is done include Bhutan, Nepal, Germany, France, Italy, Brazil, Bulgaria, the US and Japan. In none of these countries is it possible for 75% of the source of funds to be unknown.
- According to the Finance Bill, 2017, Section 13A of the IT Act was amended to state that tax exemption will be given to registered political parties "Provided also that such political party furnishes a return of income for the previous year in accordance with the provisions of sub-section (4B) of section 139 on or before the due date under that section." Thus, any party which does not submit its IT returns on or before the due date, their income should not be tax-exempted and defaulting parties should be derecognized.
- Those parties not following the ICAI guidelines for auditing of reports should be scrutinized by the IT department.
- The National political parties must provide all information on their finances under the Right to Information Act. This will only strengthen political parties, elections and democracy.

For details of **Income and Expenditure** declared by the **National Political parties** during **FY 2016-17**, kindly visit: https://bit.ly/2uQ6ESc and http://myneta.info

Disclaimer

Source for the data used in the report are the Audited accounts submitted by the political parties to the Income Tax Department and the Election Commission of India. These can be accessed from myneta.info/party and http://eci.nic.in/eci_main1/PolPar/annualauditreport2017.aspx

While all effort has been made to ensure that the information is in keeping with what is mentioned in the statements submitted by the political parties, in case of discrepancy between information in this report and that given in their statements, the information reported by the political parties should be treated as correct. Association for Democratic Reforms, National Election Watch and their volunteers are not responsible or liable for any damage arising directly or indirectly from the publication of this report.