



Press Release

19th May 2017

Uttarakhand Assembly Elections 2017

Analysis of Vote Share and Representativeness of Winners

Association for Democratic Reforms

<u>T-95A, C.L. House, 1st Floor,</u> <u>Near Gulmohar Commercial Complex</u> <u>Gautam Nagar,</u> <u>New Delhi-110 049</u> <u>Phone: +91-011-4165-4200</u> <u>Fax : +91-11-46094248</u> <u>Email : adr@adrindia.org</u>

To report any electoral violations and malpractices during elections download the Election Watch Reporter (Android App)

https://play.google.com/store/apps/details?id=com.webrosoft.election_watch_reporter





Contents

VOTE SHARE AND REPRESENTATIVENESS OF WINNERS	
Representation of Political Parties	
Seat Distribution among Parties	5
VOTERS' TURNOUT	6
VOTE SHARE OF WINNER	7
Winners with highest vote share	
Winners with Least Vote Share	
Party Wise Winners with Less than 50% of Vote Share	9
REPRESENTATIVENESS OF WINNERS	
Winners with Highest Representativeness	
Winners with Least Representativeness	
Party-wise Winners with less than 40% of Representativeness	
MARGIN OF VICTORY FOR WINNERS	
Winners with Least Margin of Victory	
Party Wise Margin of Victory less than 10%	
NONE OF THE ABOVE	
COMPARATIVE ANALYSIS- WINNERS WITH CRIMINAL CASES AND THEIR VOTE SHARE AND REPRESENTATIVENESS	
Winners with Criminal Cases and their Vote Share	
Winners with Criminal Cases and their Representativeness	
VOTE SHARE AND REPRESENTATIVENESS OF WINNERS IN UTTARAKHAND ASSEMBLY ELECTIONS	
MARGIN OF VICTORY OF WINNERS FROM UTTARAKHAND ASSEMBLY ELECTIONS	
DISCLAIMER	





Vote Share and Representativeness of Winners

Representation of Political Parties

In the Uttarakhand Assembly 2017, 34 political parties and independents were in the fray. These included, 6 national political parties, 4 state political parties and 24 registered unrecognized parties. In comparison, during the 2012 Uttarakhand State Assembly elections, 43 political parties were in the fray. These included, 6 national political parties, 10 state political parties and 27 registered unrecognized parties. This reflects that there has been 21% decrease in the number of political parties that contested in 2017 from 2012. Similarly there has been a decrease of 11% in the number of candidates contested for Uttarakhand Assembly Elections in 2017 from 2012.

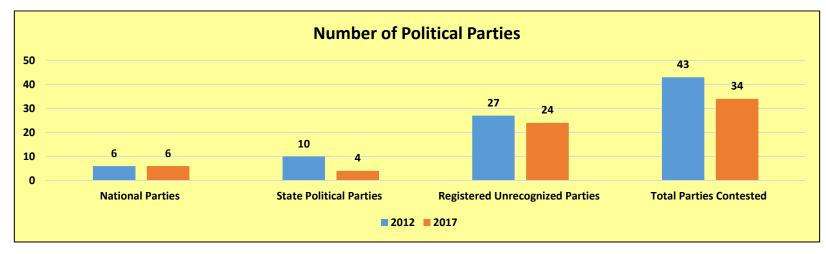


Figure: Number of Political Parties





Count	Uttarakhand A	ssembly Ele	ections, 2012		Uttarakhand Assembly Elections, 2017					
	National Political parties	State Political Parties	Registered Unrecognized Parties	Independents	Total	National Political Parties	State Political Parties	Registered Unrecognized Parties	Independents	Total
No. of Parties	6	10	27	NA	43	6	4	24	NA	34
No. of Candidates	241	174	112	261	788	221	36	119	261	707

Table: Number of Political Parties and Candidates

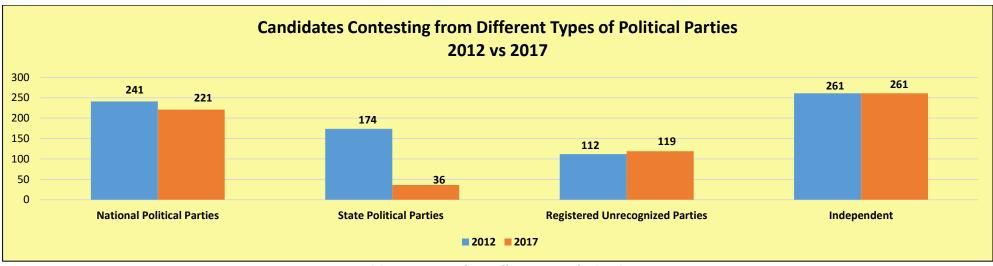


Figure: Candidates Contesting from Different Types of Political Parties





Seat Distribution among Parties

- The national political parties have secured 68 out of 70 seats, with BJP winning 57 seats and INC winning 11 seats.
- Independent candidates won 2 seats in total.

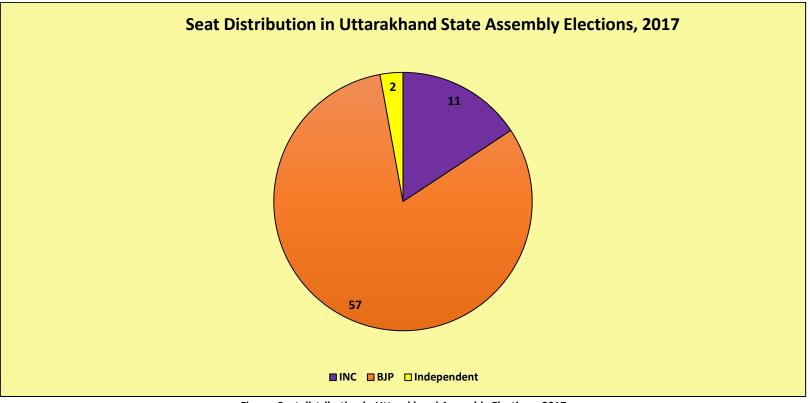


Figure: Seat distribution in Uttarakhand Assembly Elections, 2017





Voters' Turnout

The voters 'turnout in Uttarakhand Assembly Elections in 2017 was 65%, whereas in 2012 it was 67%.



Figure: Voters' turnout comparison – 2012 Vs 2017

Constituencies with highest Voters' Turnout:

S.No.	Constituency	Total Registered Voters	Total Votes Polled	% of voters' turnout
1	Laksar	95274	78070	81.9%
2	Haridwar Rural	120195	98213	81.7%
3	Pirankaliyar	111058	90529	81.5%

Table: Top 3 constituencies with highest voters' turnout

Constituencies with Lowest Voters' Turnout:

S.No.	Constituency	Total registered voters	Total Votes polled	% of voters' turnout
1	Salt	95735	43895	46%
2	Chaubattakhal	92610	42850	46%
3	Lansdowne	84832	39776	47%

Table: Top 3 constituencies with lowest voters' turnout





Vote Share of Winner

The percentage of vote share was calculated by dividing the votes polled for the winner by the total number of valid votes polled. The value represents the votes won by the winning candidates among the total number of valid votes polled.

Votes Share = (<u>Total Votes Polled for Winner</u>) (Total No. of Valid Votes Polled)

The winners of the Uttarakhand State Assembly elections, 2017 won by an average of 47% of total votes polled. In the 2012 elections winners won by an average of 39% of total votes polled.

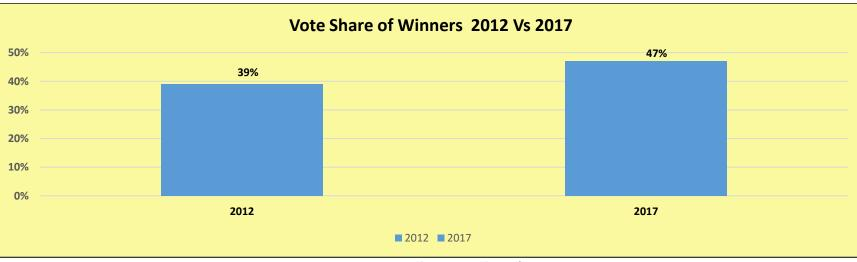


Figure: Comparative Analysis – Vote Share of Winners





<u>Winners with highest vote share</u>: **25 (36%)** winners won with 50% and above of the total votes polled in their constituency. The top 3 winners who have attained the highest vote share during the Uttarakhand State Assembly Elections, 2017 are given below:

S.I	No.	Winner Party Constituency		Constituency	Total Registered Voters Total Votes Polled		Total Votes polled for the Winner	% of Votes share
	1	MADAN KAUSHIK	BJP	Hardwar	143519	93549	61742	66%
	2	KAILASH CHANDRA GAHTORI	BJP	Champawat	88781	58753	36601	62%
	3	UMESH SHARMA KAU	BJP	Raipur	164986	98398	59764	61%

Table: Winners with highest vote share

Winners with Least Vote Share: **45(64%)** winners won with less than 50% of the total votes polled in their constituency. The top 3 winners who have attained the least vote share during the Uttarakhand State Assembly Elections, 2017 are given below:

S.No.	Winner	Party	Constituency	Total Registered Voters	Total Votes Polled	Total Votes polled for the Winner	% of Votes share
1	MANOJ RAWAT	Indian National Congress	Kedarnath	86135	56204	13906	25%
2	RAM SINGH KAIRA	Independent	Bhimtal	96684	61230	18878	31%
3	VINOD KANDARI	Bharatiya Janata Party	Devprayag	82105	43541	13824	32%

Table: Winners with least vote share





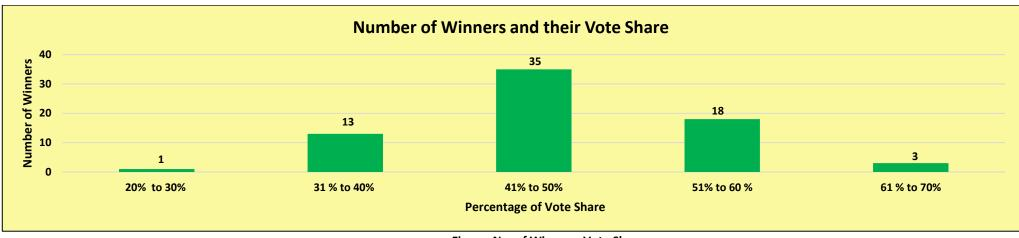
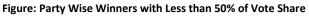


Figure: No. of Winners- Vote Share

Party Wise Winners with Less than 50% of Vote Share Out of 57 winners of **BJP**, **32(56%)** won with less than 50 % of total votes polled in their constituencies. **11(100%)** out of **11** winners from **INC** and **2 (100%)** out of **2 independent** winners won with less than 50% of total votes polled in their constituency.









Representativeness of Winners

The percentage of representation is calculated by dividing the votes polled for the winner by the electorate i.e. the total number of registered voters. This value represents the percentage of votes won by the winning candidate among the total number of registered voters in the constituency.

Representativeness= (Total Votes polled for Winner) (Total No. of Registered Voters)

All the winners of the Uttarakhand State Assembly Elections, 2017 won with an average of 31% of the total registered voters. This implies that the winners represents on an average, 31% of the total electorate. In the Uttarakhand State Assembly Elections, 2012 won by an average of 26% of the total registered votes.



Figure – Comparative Analysis- Representativeness of Winners

Winners with Highest Representativeness: The details of top 3 winners with highest representativeness are given below:





S.No.	Winner	Party	Constituency	Total Registered Voters	Total votes polled	Total votes polled for the winner	% of Representativeness
1	SAURABH BAHUGUNA	BJP	Sitarganj	107295	87460	50597	47%
2	RAJKUMAR THUKRAL	BJP	Rudrapur	159208	116753	68754	43%
3	MADAN KAUSHIK	BJP	Hardwar	143519	93549	61742	43%

Table: Winners with Highest Representativeness

Winners with Least Representativeness: The details of top 3 winners with least representativeness are given below:

S.No.	Winner	Party	Constituency	Total Registered Voters	Total Votes Polled	Total Votes polled for the Winner	% of Representativeness
1	MANOJ RAWAT	INC	Kedarnath	86135	56204	13906	16%
2	VINOD KANDARI	BJP	Devprayag	82105	43541	13824	17%
3	VIJAY SINGH PANWAR(GUDDU BHAI)	BJP	Pratapnagar	80678	41330	15058	19%

Table: Winners with least representativeness

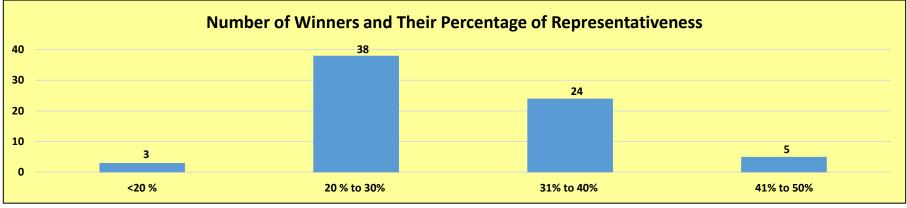


Figure: No. of Winners – Representativeness

<u>Party-wise Winners with less than 40% of Representativeness</u>: Out of 57 winners of BJP, 50(88%) have won less than 40% of votes of the total registered voters in the constituency. 11 (100%) out of 11 winners from INC and 2 (100%) out of 2 independent winners have won less than 40% of votes of the total registered voters in the constituency.





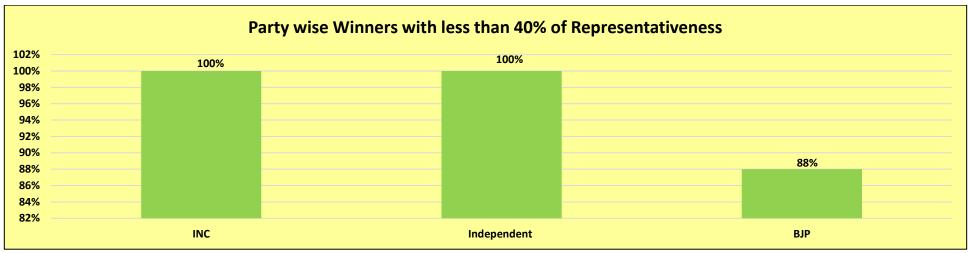


Figure: Party wise Winners with less than 40% of Representativeness





Margin of Victory for Winners

Winners with Least Margin of Victory: The details of top three winners with least margin of victory are given below:

S.No.	Constituency	Total Registered Voters	Total Votes Polled	Winner	Party for the Winner	Total Votes polled for the Winner	Runners up	Party for the runners up	Total Votes polled for the Runners up	Margin of victory (Winner- Runner up)	% of margin of victory
1	Lohaghat	102389	56497	PURAN SINGH FARTYAL	Bharatiya Janata Party	26468	KHUSHAL SINGH	Indian National Congress	26320	148	0.3%
2	Jageshwar	90388	50899	GOVIND SINGH KUNJWAL	Indian National Congress	24132	SUBHASH PANDEY	Bharatiya Janata Party	23733	399	1%
3	Someshwar (SC.)	85597	45883	REKHA ARYA	Bharatiya Janata Party	21780	RAJENDRA BARAKOTI	Indian National Congress	21070	710	2%

Table: Winners with Least Margin of Victory

Winners with Highest Margin of Victory: The details of top three winners with highest margin of victory are given below:

S.No.	Constituency	Total	Total votes	Winner	Party for the	Total votes	Runners up	Party for the	Total votes	Margin of victory	% of
		Registered	Polled		winner	polled for		runners up	polled for the	(Winner- Runner	margin of
		Voters				the winner			runners up	up)	victory
1	Raipur	164986	98398	UMESH	Bharatiya Janata	59764	PRABHU LAL	Indian National	22993	36771	37%
				SHARMA KAU	Party			Congress			
2	Hardwar	143519	93549	MADAN	Bharatiya Janata	61742	BRAHMSWROO	Indian National	25815	35927	38%
				KAUSHIK	Party		P BRAHMCHARI	Congress			
3	Sitarganj	107295	87460	SAURABH	Bharatiya Janata	50597	MALTI BISWAS	Indian National	22147	28450	33%
				BAHUGUNA	Party			Congress			
								-			

Table: Winners with Highest Margin of Victory





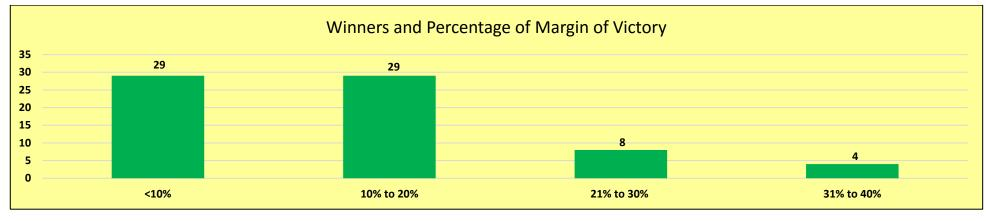


Figure: Winners and Margin of Victory

Party Wise Margin of Victory less than 10%: Out of 57 winners from BJP, 17 (30%) have won with less than 10% margin of victory. 10(91%) out of 11 winners from INC, and 2(100%) out of 2 independent winners have won with less than 10% margin of victory.



Figure: Party Wise Margin of Victory Less than 10%





None of the Above

The NOTA button instated by the ECI in 2013 gave the voters an options of rejecting all the candidates in their constituency. The total number of votes polled for None-of-the-above option were 50408 votes during the Uttarakhand State Assembly Elections, 2017. The top ten constituencies with highest votes polled for NOTA are as follows:

S.No.	Constituency	Winner	Party	Total registered votes	Total votes polled	% of voters'	Total Votes polled for	Total votes polled	% of votes Polled for
						turnout	the Winner	for NOTA	NOTA
1	Tharali	MAGAN LAL SHAH	BJP	102784	58593	57%	25810	1757	3.00%
2	Bageshwar	CHANDAN RAM DASS	BJP	112712	67479	60%	33792	1541	2.30%
3	Rudraprayag	BHARAT SINGH	BJP	98657	58176	59%	29333	1266	2.20%
4	Lohaghat	PURAN SINGH FARTYAL	BJP	102389	56497	55%	26468	1238	2.20%
5	Lalkuwa	NAVEEN CHANDRA	BJP	111965	80812	72%	44293	1216	1.50%
		DUMKA							
6	Kaladhungi	BANSIDHAR BHAGAT	BJP	148431	101800	69%	45704	1119	1.10%
7	Kapkot	BALWANT SINGH	BJP	96741	59774	62%	27213	1116	1.90%
		BHOURIYAL							
8	Someshwar (s.c.)	REKHA ARYA	BJP	85597	45883	54%	21780	1089	2.40%
9	Pithoragarh	PRAKASH PANT	BJP	107371	66658	62%	32941	1072	1.60%
10	Champawat	KAILASH CHANDRA	BJP	88781	58753	66%	36601	1044	1.80%
		GAHTORI							

Table: Top 10 Constituencies with highest votes polled for NOTA





Comparative Analysis- Winners with criminal cases and their Vote Share and Representativeness

<u>Winners with Criminal Cases and their Vote Share</u>: The total votes for winners with criminal cases, serious criminal case and clean records were calculated separately. The vote share of the winners with criminal cases was calculated by dividing the total votes polled for winners with criminal cases with the total votes for those constituencies where the said winners contested from. Similarly, the vote share of winners with serious criminal cases and winners with a clean record were calculated.

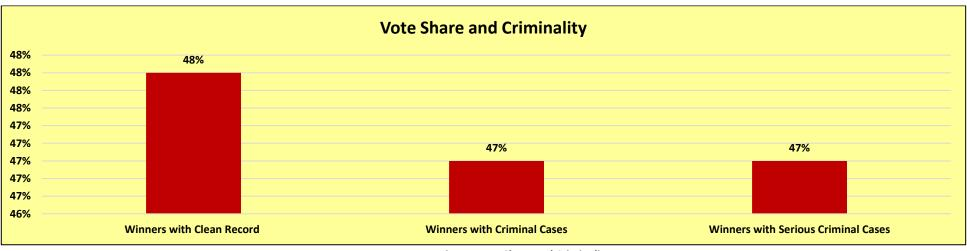
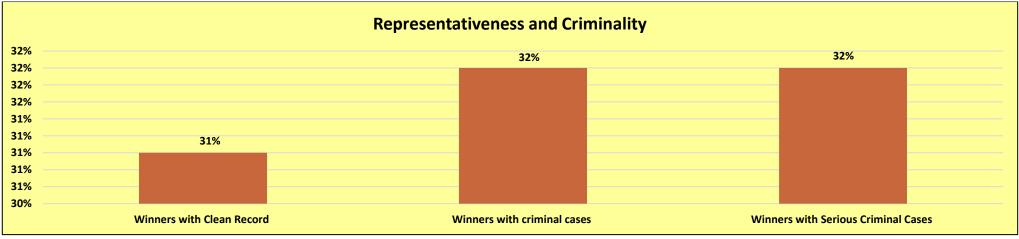


Figure: Vote Share and Criminality





<u>Winners with Criminal Cases and their Representativeness</u>: The representativeness of winners with criminal cases was calculated by dividing the total votes for winners with criminal cases with the total electorate in those constituency where the said winners contested from. Similarly, the representativeness of winners with serious criminal cases and winners with a clean record were calculated.





	Total Votes polled for the Winner	Total Voters Polled	Total No. of	Vote Share (in %)	Representativeness (in %)
			Registered Voters		
Winners with Serious Criminal Cases	512834	1097898	1584824	47%	32%
Winners with Criminal Cases	800219	1695222	2500844	47%	32%
Winners with Clean Record	1560200	3278109	5105488	48%	31%

Table: Winners with Criminal Cases and their Vote Share and Representativeness





Vote Share and Representativeness of Winners in Uttarakhand Assembly Elections

S.No.	Winner	Party	Constituency	Total Registered Voters	Total votes	% of voters'	Total Votes polled	% of vote	% of
					polled	turnout	for the Winner	share	representativeness
1	MADAN KAUSHIK	Bharatiya Janata Party	Hardwar	143519	93549	65%	61742	66%	43%
2	KAILASH CHANDRA	Bharatiya Janata Party	Champawat	88781	58753	66%	36601	62%	41%
	GAHTORI								
3	UMESH SHARMA KAU	Bharatiya Janata Party	Raipur	164986	98398	60%	59764	61%	36%
4	TRIVENDRA SINGH	Bharatiya Janata Party	Doiwala	142660	96769	68%	58502	60%	41%
	RAWAT								
5	RAJKUMAR THUKRAL	Bharatiya Janata Party	Rudrapur	159208	116753	73%	68754	59%	43%
6	SAURABH BAHUGUNA	Bharatiya Janata Party	Sitarganj	107295	87460	82%	50597	58%	47%
7	SHRI HARBANS KAPOOR	Bharatiya Janata Party	Dehradun	127622	72838	57%	41142	56%	32%
			Cantt.						
8	(DR) HARAK SINGH	Bharatiya Janata Party	Kotdwar	103554	71086	69%	39859	56%	38%
	RAWAT								
9	DALEEP SINGH RAWAT	Bharatiya Janata Party	Lansdowne	84832	39776	47%	22246	56%	26%
10	PRADEEP BATRA	Bharatiya Janata Party	Roorkee	113205	72267	64%	40000	55%	35%
11	NAVEEN CHANDRA	Bharatiya Janata Party	Lalkuwa	111965	80812	72%	44293	55%	40%
	DUMKA								
12	GANESH JOSHI	Bharatiya Janata Party	Mussoorie	130488	75572	58%	41322	55%	32%
13	ADESH CHAUHAN	Bharatiya Janata Party	B.H.E.L. ranipur	146932	103812	71%	56644	55%	39%
14	MUKESH SINGH KOLI	Bharatiya Janata Party	Pauri	94943	48651	51%	26469	54%	28%
15	YASHPAL ARYA	Bharatiya Janata Party	Bajpur	136194	104192	77%	54965	53%	40%
16	KHAJAN DASS	Bharatiya Janata Party	Rajpur Road	119801	69459	58%	36601	53%	31%
17	SURENDRA SINGH NEGI	Bharatiya Janata Party	Karnprayag	96579	54442	56%	28159	52%	29%
18	DR. PREM SINGH	Bharatiya Janata Party	Nanak matta	108514	82839	76%	42785	52%	39%
19	DR. DHAN SINGH RAWAT	Bharatiya Janata Party	Srinagar	105290	60141	57%	30816	51%	29%
20	RAGHUNATH SINGH	Bharatiya Janata Party	Almora	88878	51966	58%	26464	51%	30%
	CHAUHAN								
21	VINOD CHAMOLI	Bharatiya Janata Party	Dharampur	184569	106003	57%	53828	51%	29%
22	MUNNA SINGH	Bharatiya Janata Party	Vikasnagar	109208	77083	71%	38895	50%	36%
	CHAUHAN								
23	BHARAT SINGH	Bharatiya Janata Party	Rudraprayag	98657	58176	59%	29333	50%	30%
24	CHANDAN RAM DASS	Bharatiya Janata Party	Bageshwar	112712	67479	60%	33792	50%	30%





S.No.	Winner	Party	Constituency	Total Registered Voters	Total votes	% of voters'	Total Votes polled	% of vote	% of
					polled	turnout	for the Winner	share	representativeness
25	KUNWAR PARNAV SINGH	Bharatiya Janata Party	Khanpur	135612	107134	79%	53192	50%	39%
	CHAMPION								
26	PRAKASH PANT	Bharatiya Janata Party	Pithoragarh	107371	66658	62%	32941	49%	31%
27	SHAKTI LAL SHAH	Bharatiya Janata Party	Ghanshali	91369	44794	49%	22103	49%	24%
28	SURENDER SINGH JEENA	Bharatiya Janata Party	Salt	95735	43895	46%	21581	49%	23%
29	SANJEEV ARYA	Bharatiya Janata Party	Nainital	108069	61261	57%	30036	49%	28%
30	SATPAL MAHARAJ	Bharatiya Janata Party	Chaubattakhal	92610	42850	46%	20921	49%	23%
31	PRITAM SINGH	Indian National Congress	Chakrata	99563	71882	72%	34968	49%	35%
32	MAMTA RAKESH	Indian National Congress	Bhagwanpur	116407	93151	80%	44882	48%	39%
33	HARBHAJAN SINGH	Bharatiya Janata Party	Kashipur	151070	104918	69%	50156	48%	33%
	CHEEMA								
34	HARISH SINGH	Indian National Congress	Dharchula	86441	53825	62%	25597	48%	30%
35	REKHA ARYA	Bharatiya Janata Party	Someshwar	85597	45883	54%	21780	47%	25%
			(s.c.)						
36	GOVIND SINGH	Indian National Congress	Jageshwar	90388	50899	56%	24132	47%	27%
	KUNJWAL								
37	DHAN SINGH NEGI	Bharatiya Janata Party	Tehri	81167	44357	55%	20896	47%	26%
38	PURAN SINGH FARTYAL	Bharatiya Janata Party	Lohaghat	102389	56497	55%	26468	47%	26%
39	MAHENDRA BHATT	Bharatiya Janata Party	Badrinath	101595	63408	62%	29676	47%	29%
40	INDIRA HRIDAYESH	Indian National Congress	Haldwani	140407	94182	67%	43786	46%	31%
41	KARAN MAHARA	Indian National Congress	Ranikhet	79537	41010	52%	19035	46%	24%
42	ADESH SINGH CHAUHAN	Indian National Congress	Jaspur	115782	91798	79%	42551	46%	37%
43	DIWAN SINGH BISHT	Bharatiya Janata Party	Ramnagar	108911	77397	71%	35839	46%	33%
44	GOPAL SINGH RAWAT	Bharatiya Janata Party	Gangotri	82415	55652	68%	25683	46%	31%
45	SUBODH UNIYAL	Bharatiya Janata Party	Narendranagar	84441	52545	62%	24104	46%	29%
46	PREMCHAND	Bharatiya Janata Party	Rishikesh	151997	98348	65%	45082	46%	30%
	AGGARWAL								
47	YATISHWARANAND	Bharatiya Janata Party	Hardwar Rural	120195	98213	81.7%	44964	46%	37%
48	RAJESH SHUKLA	Bharatiya Janata Party	Kichha	119566	88178	74%	40363	46%	34%
49	BALWANT SINGH	Bharatiya Janata Party	Kapkot	96741	59774	62%	27213	46%	28%
	BHOURIYAL	. ,	-						
50	BANSIDHAR BHAGAT	Bharatiya Janata Party	Kaladhungi	148431	101800	69%	45704	45%	31%
51	MAGAN LAL SHAH	Bharatiya Janata Party	Tharali	102784	58593	57%	25810	44%	25%
52	MAHESH SINGH NEGI	Bharatiya Janata Party	Dwarahat	90620	46800	52%	20221	43%	22%





S.No.	Winner	Party	Constituency	Total Registered Voters	Total votes	% of voters'	Total Votes polled	% of vote	% of
				-	polled	turnout	for the Winner	share	representativeness
53	RITU KHANDURI	Bharatiya Janata Party	Yamkeshwar	86774	45731	53%	19671	43%	23%
	BHUSHAN								
54	ARVIND PANDEY	Bharatiya Janata Party	Gadarpur	121329	98060	81%	41530	42%	34%
55	KEDAR SINGH	Bharatiya Janata Party	Yamunotri	70393	47104	67%	19800	42%	28%
56	SAHDEV SINGH PUNDIR	Bharatiya Janata Party	Sahaspur	149413	108777	73%	44055	41%	29%
57	QAZI MOHD	Indian National Congress	Manglore	103802	81191	78%	31352	39%	30%
	NIZAMUDDIN								
58	DESRAJ KARANWAL	Bharatiya Janata Party	Jhabrera	110668	84415	76%	32146	38%	29%
59	MEENA GANGOLA	Bharatiya Janata Party	Gangolihat	100315	54676	55%	20418	37%	20%
60	PUSHKAR SINGH DHAMI	Bharatiya Janata Party	Khatima	106211	80907	76%	29539	37%	28%
61	VIJAY SINGH	Bharatiya Janata Party	Pratapnagar	80678	41330	51%	15058	36%	19%
	PANWAR(GUDDU BHAI)								
62	PRITAM SINGH PANWAR	Independent	Dhanolti	76858	49509	64%	17811	36%	23%
63	RAJKUMAR	Indian National Congress	Purola	67496	49532	73%	17798	36%	26%
64	SURESH RATHOR	Bharatiya Janata Party	Jwalapur	108875	86877	80%	29513	34%	27%
65	VISHAN SINGH	Bharatiya Janata Party	Didihat	84662	51670	61%	17392	34%	21%
66	SANJAY GUPTA	Bharatiya Janata Party	Laksar	95274	78070	81.9%	25248	32%	27%
67	FURKAN AHMAD	Indian National Congress	Pirankaliyar	111058	90529	81.5%	29243	32%	26%
68	VINOD KANDARI	Bharatiya Janata Party	Devprayag	82105	43541	53%	13824	32%	17%
69	RAM SINGH KAIRA	Independent	Bhimtal	96684	61230	63%	18878	31%	20%
70	MANOJ RAWAT	Indian National Congress	Kedarnath	86135	56204	65%	13906	25%	16%

Table: Vote Share and Representativeness of Winners





S.No.	Constituency	Total registere d voters	Total votes polled	Winner	Party for the winner	Total votes polled for	% of Votes share of	Runners up	Party for the runners up	Total Votes polled for	% of Votes share of	Margin of victory (Winner-	% of margin of victory
		u voters	poneu			the winner	winner		up .	the Runner up	Runner up	Runner up)	victory
1	Lohaghat	102389	56497	PURAN SINGH FARTYAL	Bharatiya Janata Party	26468	47%	KHUSHAL SINGH	Indian National Congress	26320	47%	148	0.3%
2	Jageshwar	90388	50899	GOVIND SINGH KUNJWAL	Indian National Congress	24132	47%	SUBHASH PANDEY	Bharatiya Janata Party	23733	47%	399	1%
3	Gangolihat	100315	54676	MEENA GANGOLA	Bharatiya Janata Party	20418	37%	NARAYAN RAM ARYA	Indian National Congress	19613	36%	805	1%
4	Pirankaliyar	111058	90529	FURKAN AHMAD	Indian National Congress	29243	32%	JAIBHAGWAN	Bharatiya Janata Party	27894	31%	1349	1%
5	Kedarnath	86135	56204	MANOJ RAWAT	Indian National Congress	13906	25%	KULDEEP SINGH RAWAT	Independen t	13037	23%	869	2%
6	Someshwar (s.c.)	85597	45883	REKHA ARYA	Bharatiya Janata Party	21780	47%	RAJENDRA BARAKOTI	Indian National Congress	21070	46%	710	2%
7	Purola	67496	49532	RAJKUMAR	Indian National Congress	17798	36%	MALCHAND	Bharatiya Janata Party	16785	34%	1013	2%
8	Laksar	95274	78070	SANJAY GUPTA	Bharatiya Janata Party	25248	32%	HAJI TASLEEM AHMAD	Indian National Congress	23644	30%	1604	2%
9	Chakrata	99563	71882	PRITAM SINGH	Indian National Congress	34968	49%	MADHU CHAUHAN	Bharatiya Janata Party	33425	46%	1543	2%

Margin of Victory of Winners from Uttarakhand Assembly Elections





S.No.	Constituency	Total registere d voters	Total votes polled	Winner	Party for the winner	Total votes polled for the winner	% of Votes share of winner	Runners up	Party for the runners up	Total Votes polled for the Runner up	% of Votes share of Runner up	Margin of victory (Winner- Runner up)	% of margin of victory
10	Kichha	119566	88178	RAJESH SHUKLA	Bharatiya Janata Party	40363	46%	HARISH RAWAT	Indian National Congress	38236	43%	2127	2%
11	Jhabrera	110668	84415	DESRAJ KARANWAL	Bharatiya Janata Party	32146	38%	RAJPAL SINGH	Indian National Congress	29893	35%	2253	3%
12	Bhagwanpur	116407	93151	MAMTA RAKESH	Indian National Congress	44882	48%	SUBODH RAKESH	Bharatiya Janata Party	42369	45%	2513	3%
13	Dhanolti	76858	49509	PRITAM SINGH PANWAR	Independen t	17811	36%	NARAYAN SINGH RANA	Bharatiya Janata Party	16196	33%	1615	3%
14	Manglore	103802	81191	QAZI MOHD NIZAMUDDIN	Indian National Congress	31352	39%	SARWAT KAREEM ANSARI	Bahujan Samaj Party	28684	35%	2668	3%
15	Khatima	106211	80907	PUSHKAR SINGH DHAMI	Bharatiya Janata Party	29539	37%	BHUWAN CHANDRA KAPRI	Indian National Congress	26830	33%	2709	3%
16	Pithoragarh	107371	66658	PRAKASH PANT	Bharatiya Janata Party	32941	49%	MAYUKH MAHAR	Indian National Congress	30257	45%	2684	4%
17	Jaspur	115782	91798	ADESH SINGH CHAUHAN	Indian National Congress	42551	46%	DR. SHAILENDRA MOHAN SINGHAL	Bharatiya Janata Party	38347	42%	4204	5%





S.No.	Constituency	Total registere d voters	Total votes polled	Winner	Party for the winner	Total votes polled for the winner	% of Votes share of winner	Runners up	Party for the runners up	Total Votes polled for the Runner up	% of Votes share of Runner up	Margin of victory (Winner- Runner up)	% of margin of victory
18	Didihat	84662	51670	VISHAN SINGH	Bharatiya Janata Party	17392	34%	KISHAN BHANDARI	Independen t	15024	29%	2368	5%
19	Pratapnagar	80678	41330	VIJAY SINGH PANWAR(GUDDU BHAI)	Bharatiya Janata Party	15058	36%	VIKRAM SINGH NEGI	Indian National Congress	13119	32%	1939	5%
20	Jwalapur	108875	86877	SURESH RATHOR	Bharatiya Janata Party	29513	34%	S.P.SINGH ENGINEER	Indian National Congress	24725	28%	4788	6%
21	Bhimtal	96684	61230	RAM SINGH KAIRA	Independen t	18878	31%	GOVIND SINGH BISHT	Bharatiya Janata Party	15432	25%	3446	6%
22	Dharchula	86441	53825	HARISH SINGH	Indian National Congress	25597	48%	VIRENDRA SINGH PAL	Bharatiya Janata Party	22512	42%	3085	6%
23	Salt	95735	43895	SURENDER SINGH JEENA	Bharatiya Janata Party	21581	49%	GANGA PANCHOLI	Indian National Congress	18677	43%	2904	7%
24	Haldwani	140407	94182	INDIRA HRIDAYESH	Indian National Congress	43786	46%	JOGENDRA PAL SINGH RAUTELA	Bharatiya Janata Party	37229	40%	6557	7%
25	Devprayag	82105	43541	VINOD KANDARI	Bharatiya Janata Party	13824	32%	DIWAKAR BHATT	Independen t	10325	24%	3499	8%
26	Vikasnagar	109208	77083	MUNNA SINGH CHAUHAN	Bharatiya Janata Party	38895	50%	NAVPRABHAT	Indian National Congress	32477	42%	6418	8%





S.No.	Constituency	Total registere d voters	Total votes polled	Winner	Party for the winner	Total votes polled for the winner	% of Votes share of winner	Runners up	Party for the runners up	Total Votes polled for the Runner up	% of Votes share of Runner up	Margin of victory (Winner- Runner up)	% of margin of victory
27	Tharali	102784	58593	MAGAN LAL SHAH	Bharatiya Janata Party	25810	44%	DR. JEET RAM	Indian National Congress	20889	36%	4921	8%
28	Badrinath	101595	63408	MAHENDRA BHATT	Bharatiya Janata Party	29676	47%	RAJENDRA SINGH BHANDARI	Indian National Congress	24042	38%	5634	9%
29	Narendranaga r	84441	52545	SUBODH UNIYAL	Bharatiya Janata Party	24104	46%	OM GOPAL RAWAT	Independen t	19132	36%	4972	9%
30	Kapkot	96741	59774	BALWANT SINGH BHOURIYAL	Bharatiya Janata Party	27213	46%	LALIT FARSWAN	Indian National Congress	21231	36%	5982	10%
31	Dharampur	184569	106003	VINOD CHAMOLI	Bharatiya Janata Party	53828	51%	DINESH AGARWAL	Indian National Congress	42875	40%	10953	10%
32	Almora	88878	51966	RAGHUNATH SINGH CHAUHAN	Bharatiya Janata Party	26464	51%	MANOJ TEWARI	Indian National Congress	21085	41%	5379	10%
33	Ramnagar	108911	77397	DIWAN SINGH BISHT	Bharatiya Janata Party	35839	46%	RANJEET RAWAT	Indian National Congress	27228	35%	8611	11%
34	Nanak matta	108514	82839	DR. PREM SINGH	Bharatiya Janata Party	42785	52%	GOPAL SINGH RANA	Indian National Congress	33254	40%	9531	12%
35	Nainital	108069	61261	SANJEEV ARYA	Bharatiya Janata Party	30036	49%	SARITA ARYA	Indian National Congress	22789	37%	7247	12%





S.No.	Constituency	Total registere d voters	Total votes polled	Winner	Party for the winner	Total votes polled for the winner	% of Votes share of winner	Runners up	Party for the runners up	Total Votes polled for the Runner up	% of Votes share of Runner up	Margin of victory (Winner- Runner up)	% of margin of victory
36	Bajpur	136194	104192	YASHPAL ARYA	Bharatiya Janata Party	54965	53%	SUNEETA TAMTA	Indian National Congress	42329	41%	12636	12%
37	Ranikhet	79537	41010	KARAN MAHARA	Indian National Congress	19035	46%	AJAY BHATT	Bharatiya Janata Party	14054	34%	4981	12%
38	Rajpur Road	119801	69459	KHAJAN DASS	Bharatiya Janata Party	36601	53%	RAJ KUMAR	Indian National Congress	27969	40%	8632	12%
39	Hardwar Rural	120195	98213	YATISHWARANAN D	Bharatiya Janata Party	44964	46%	HARISH CHANDRA SINGH RAWAT	Indian National Congress	32686	33%	12278	13%
40	Yamunotri	70393	47104	KEDAR SINGH	Bharatiya Janata Party	19800	42%			13840	29%	5960	13%
41	Khanpur	135612	107134	KUNWAR PARNAV SINGH CHAMPION	Bharatiya Janata Party	53192	50%	MUFTI RIYASAT ALI	Bahujan Samaj Party	39457	37%	13735	13%
42	Karnprayag	96579	54442	SURENDRA SINGH NEGI	Bharatiya Janata Party	28159	52%	DR. ANSUYA PARSAD MAIKHURI	Indian National Congress	20610	38%	7549	14%
43	Dwarahat	90620	46800	MAHESH SINGH NEGI	Bharatiya Janata Party	20221	43%	MADAN SINGH BISHT	Indian National Congress	13628	29%	6593	14%





S.No.	Constituency	Total registere d voters	Total votes polled	Winner	Party for the winner	Total votes polled for the winner	% of Votes share of winner	Runners up	Party for the runners up	Total Votes polled for the Runner up	% of Votes share of Runner up	Margin of victory (Winner- Runner up)	% of margin of victory
44	Gadarpur	121329	98060	ARVIND PANDEY	Bharatiya Janata Party	41530	42%	RAJENDRA PAL SINGH	Indian National Congress	27424	28%	14106	14%
45	Pauri	94943	48651	MUKESH SINGH KOLI	Bharatiya Janata Party	26469	54%	NAVAL KISHOR	Indian National Congress	19439	40%	7030	14%
46	Srinagar	105290	60141	DR. DHAN SINGH RAWAT	Bharatiya Janata Party	30816	51%	GANESH GODIYAL	Indian National Congress	22118	37%	8698	14%
47	Rishikesh	151997	98348	PREMCHAND AGGARWAL	Bharatiya Janata Party	45082	46%	RAJPAL SINGH KHAROLA	Indian National Congress	30281	31%	14801	15%
48	Tehri	81167	44357	DHAN SINGH NEGI	Bharatiya Janata Party	20896	47%	DINESH DHANAI	Independen t	14056	32%	6840	15%
49	Kotdwar	103554	71086	(DR) HARAK SINGH RAWAT	Bharatiya Janata Party	39859	56%	SURENDRA SINGH NEGI	Indian National Congress	28541	40%	11318	16%
50	Mussoorie	130488	75572	GANESH JOSHI	Bharatiya Janata Party	41322	55%	GODAWARI THAPLI	Indian National Congress	29245	39%	12077	16%





S.No.	Constituency	Total registere d voters	Total votes polled	Winner	Party for the winner	Total votes polled for the winner	% of Votes share of winner	Runners up	Party for the runners up	Total Votes polled for the Runner up	% of Votes share of Runner up	Margin of victory (Winner- Runner up)	% of margin of victory
51	Lansdowne	84832	39776	DALEEP SINGH RAWAT	Bharatiya Janata Party	22246	56%	LT. GEN(RETD) TEJPAL SINGH RAWAT P.V.S.M V.S.M	Indian National Congress	15771	40%	6475	16%
52	Chaubattakhal	92610	42850	SATPAL MAHARAJ	Bharatiya Janata Party	20921	49%	RAJPAL SINGH BISHT	Indian National Congress	13567	32%	7354	17%
53	Gangotri	82415	55652	GOPAL SINGH RAWAT	Bharatiya Janata Party	25683	46%	VIJAYPAL SINGH SAJWAN	Indian National Congress	16073	29%	9610	17%
54	Sahaspur	149413	108777	SAHDEV SINGH PUNDIR	Bharatiya Janata Party	44055	41%	KISHORE UPADHAYA	Indian National Congress	25192	23%	18863	17%
55	Roorkee	113205	72267	PRADEEP BATRA	Bharatiya Janata Party	40000	55%	SURESH CHAND JAIN	Indian National Congress	27458	38%	12542	17%
56	Kashipur	151070	104918	HARBHAJAN SINGH CHEEMA	Bharatiya Janata Party	50156	48%	MANOJ JOSHI	Indian National Congress	30042	29%	20114	19%
57	Yamkeshwar	86774	45731	RITU KHANDURI BHUSHAN	Bharatiya Janata Party	19671	43%	RENU BISHT	Independen t	10689	23%	8982	20%
58	Kaladhungi	148431	101800	BANSIDHAR BHAGAT	Bharatiya Janata Party	45704	45%	PRAKASH JOSHI	Indian National Congress	25107	25%	20597	20%





S.No.	Constituency	Total registere d voters	Total votes polled	Winner	Party for the winner	Total votes polled for the winner	% of Votes share of winner	Runners up	Party for the runners up	Total Votes polled for the Runner up	% of Votes share of Runner up	Margin of victory (Winner- Runner up)	% of margin of victory
59	Rudrapur	159208	116753	RAJKUMAR THUKRAL	Bharatiya Janata Party	68754	59%	TILAK RAJ BEHAR	Indian National Congress	43983	38%	24771	21%
60	B.H.E.L. ranipur	146932	103812	ADESH CHAUHAN	Bharatiya Janata Party	56644	55%	AMBRISH KUMAR	Indian National Congress	34404	33%	22240	21%
61	Bageshwar	112712	67479	CHANDAN RAM DASS	Bharatiya Janata Party	33792	50%	BALKRISHAN	Indian National Congress	19225	28%	14567	22%
62	Dehradun Cantt.	127622	72838	SHRI HARBANS KAPOOR	Bharatiya Janata Party	41142	56%	SHRI SURYAKANT DHASMANA	Indian National Congress	24472	34%	16670	23%
63	Rudraprayag	98657	58176	BHARAT SINGH	Bharatiya Janata Party	29333	50%	LAXMI SINGH RANA	Indian National Congress	14701	25%	14632	25%
64	Doiwala	142660	96769	TRIVENDRA SINGH RAWAT	Bharatiya Janata Party	58502	60%	HIRA SINGH BISHT	Indian National Congress	33633	35%	24869	26%
65	Ghanshali	91369	44794	SHAKTI LAL SHAH	Bharatiya Janata Party	22103	49%	DHANILAL SHAH	Independen t	10450	23%	11653	26%
66	Champawat	88781	58753	KAILASH CHANDRA GAHTORI	Bharatiya Janata Party	36601	62%	HEMESH KHARKWAL	Indian National Congress	19241	33%	17360	30%
67	Sitarganj	107295	87460	SAURABH BAHUGUNA	Bharatiya Janata Party	50597	58%	MALTI BISWAS	Indian National Congress	22147	25%	28450	33%





S.No.	Constituency	Total registere d voters	Total votes polled	Winner	Party for the winner	Total votes polled for the winner	% of Votes share of winner	Runners up	Party for the runners up	Total Votes polled for the Runner up	% of Votes share of Runner up	Margin of victory (Winner- Runner up)	% of margin of victory
68	Lalkuwa	111965	80812	NAVEEN CHANDRA DUMKA	Bharatiya Janata Party	44293	55%	HARISH CHANDRA DURGAPAL	Indian National Congress	17185	21%	27108	34%
69	Raipur	164986	98398	UMESH SHARMA KAU	Bharatiya Janata Party	59764	61%	PRABHU LAL	Indian National Congress	22993	23%	36771	37%
70	Hardwar	143519	93549	MADAN KAUSHIK	Bharatiya Janata Party	61742	66%	BRAHMSWROO P BRAHMCHARI	Indian National Congress	25815	28%	35927	38%

Table: Margin of Victory of Winners from Uttarakhand Assembly Election





Contact Details

Uttarakhand Election Watch

Mr. BP Maithani Coordinator +91-9012878346 maithani 56@yahoo.com	Dr. Ravi Cho Coordinat 0135-2773849, +91- psiddoon@gma	or 9411135976	Mr. Girija Pande Coordinator +91-9412351759 girija.pande@gmail.com
	Association for Dem	ocratic Reforms	
Media and Journalist Helpline	Maj. Gen. Anil Verma (Retd.)	Prof Jagdeep Chhokar	Prof Trilochan Sastry
	Head	IIM Ahmedabad (Retd.)	IIM Bangalore
+91 80103 94248	National Election Watch,	Founder Member,	Founder Member,
Email: adr@adrindia.org	Association for Democratic Reforms	National Election Watch, Association for	National Election Watch,
Email: adr@adrindia.org	Association for Democratic Reforms 011 4165 4200	National Election Watch, Association for Democratic	National Election Watch, Association for Democratic Reforms
Email: adr@adrindia.org		,	,
Email: adr@adrindia.org	011 4165 4200	Democratic	Association for Democratic Reforms

DISCLAIMER

All information in this report has been taken from the website of Election Commission of India (http://eci.nic.in/eci/eci.html). **ADR does not add or subtract any information, unless the EC changes the data. In particular, no unverified information from any other source is used.** While all efforts have been made to ensure that the information is in keeping with what is available in the ECI website, in case of discrepancy between information in this report and that given in the ECI website, the information available ECI website should be treated as correct. Association for Democratic Reforms, Uttarakhand Election Watch and their volunteers are not responsible or liable for any damage arising directly or indirectly from the publication of this report