



L9th April.'16

Analysis of Income & Expenditure of National Political Parties for FY- 2014-2015

Introduction

Political parties have multiple sources of funding and thus accountability and transparency should be an important aspect of their functioning. It is essential to have comprehensive and transparent accounting methods and systems which should reveal the true financial position of the parties.

The Election Commission of India (ECI), in its letter dated 19th November,'14 addressed to the Presidents/General Secretaries of all political parties, stated that it was mandatory for the parties to submit details of their audited reports to the Commission. This report analyses the total income and expenditure incurred by the **National Parties** during FY 2014-15, as declared by the parties in their IT Returns submitted to the ECI.

Submission of audited reports by the National Parties

- The due date for submission of annual audited accounts for the parties was 30th Nov,'15.
- CPI, CPM and BSP were the only three National Parties to submit the audit reports on time.
- NCP submitted its audited report on 02 Feb, '2016, almost 2 months after the due date for submission.
- BJP submitted its audited report on 14th March,'16, almost three months after the due date for submission.
- INC has not submitted its audit report till date.

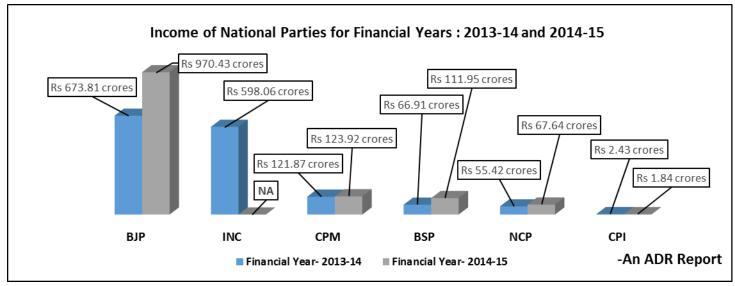
Due date for submission: 30 th Nov,'15					
Party	Date of submission	Delay in submitting their report			
СРМ	28 th Sep,'2015	-			
BSP	12 th Oct,'15	-			
СРІ	18 th Nov,'2015	-			
NCP	2 nd Feb,'2016	63 days			
ВЈР	14 th March,'2016	104 days			
INC	Not submitted	141 days (as of 19 th April,'16)			

Comparison of total income of National Parties between FY 2013-14 and 2014-15

- Between FY 2013-14 and 2014-15, the income of BJP increased by 44.02% (Rs 296.62 crores) while that of BSP increased by 67.31% (Rs 45.04 crores)
- The total income of NCP during the same period increased by Rs 12.22 crores (22.05%) while that of CPM rose by Rs 2.05 crores (1.68%)
- It is to be noted that among the National parties, CPI is the only such party whose income decreased by 24.28% (Rs 59 lakhs).







Total Income of National Parties FY 2014-2015

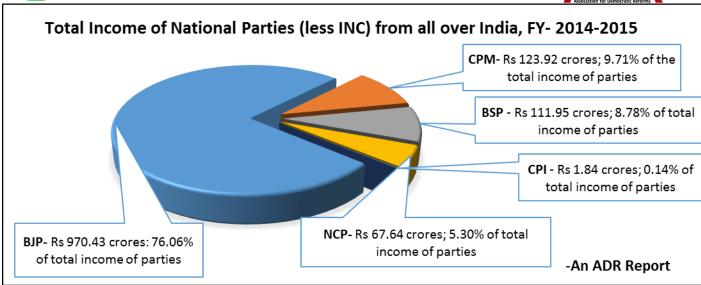
- The total Income of the National Parties has been compiled from the income from various sources pan India, as submitted in their Income Tax Returns.
- Indian National Congress (INC) is the only National Party which has not yet submitted a copy of its audited report to the Election Commission for the FY 2014-15 at the time of release of this report.
- The **5 National Parties** (BJP, BSP, NCP, CPM and CPI) have declared a **total income** of **Rs. 1,275.79 crores**, collected from all over India.
- BJP has shown the highest income amongst the National Parties with a total income of Rs 970.43 crores during FY 2014-15. This forms 76.06% of the total income National Parties, together during FY 2014-15.
- **CPM** declared the second highest income of **Rs 123.92 crores** which forms **9.71**% of the total income of the National Parties.
- **CPI** declared the least income of **Rs 1.84 crores** which forms a mere 0.14% of the total income of the National Parties during the FY 2014-15.

	Income of National Parties (less INC) for FY-2014-2015 (Rs. in crores)						
National Party	BJP CPM BSP NCP CPI						
Total Income	Rs 970,43,08,511 (Rs 970.43 crores)	Rs 123,92,17,997 (Rs 123.92 crores)	Rs 111,95,53,509 (Rs 111.95 crores)	Rs 67,64,78,085 (Rs 67.64 crores)	Rs 1,84,13,593 (Rs 1.84 crores)		
% Share in total Income	76.06% 9.71% 8.78% 5.30% 0.14%						
Grand Total	Rs 12,75,79,71,695 (Rs 1,275.79 crores)						

Table: Total income declared by National Parties (less INC) in their ITR for FY 2014-15 (All over India)







Graph: Total income declared by National Parties (less INC) in their ITRs for FY 2014-15 (All over India)

Declaration of sale of coupons and donations by National parties (less INC): FY-2014-2015

- The audit report of political parties contains information on the various sources of income and items of expenditure of the parties over a financial year.
- Grant/ donations/ contributions or funds collected by the parties was the top source of income of the 5
 National Parties, forming 88.73% of their total income.
- BJP declared the maximum income from donations which amounted to Rs 940.39 crores followed by BSP with Rs 92.80 crores and NCP with Rs 38.82 crores.
- **CPM** declared 'voluntary donations' of **Rs 59.27 crores** but the party's Income Tax annexure claimed that they received **Rs 59.12 crores as voluntary contributions** and **Rs 15 lakhs via sale of coupons.**
- **NCP** was the only party which declared **collection from sale of coupon** in the main income-expenditure statement. The party declared collecting **Rs 27.16 crores** from the sale of such coupons.

Share of donations/ sale of coupons in total income of the parties – FY 2014-2015 (Rs in crores)						
Income Details	ВЈР	BSP	NCP	СРІ	СРМ	Total
Grant/Donation/Contributions/ Funds	940.39*	92.80	38.82	0.72	59.27	Rs 1,132.00 cr
Collection by Issuing Coupons/Sale of Publications	0	0	27.165	0	0	Rs 27.17 cr
Other sources of Income	30.04	19.155	1.66	1.12	64.65	Rs 116.63 cr
*Includes Voluntary contributions, contributions from Morchas, Contributions from Meetings and Aajiwan Sahayog Nidhi						

Out of the total income of Rs 1,275.79 crores declared by the National Parties during FY 2014-15, other remaining sources of income amounted to Rs 116.63 crores which formed only 9.14% of the total income of the parties.





Share of donations above Rs 20,000 in total donations

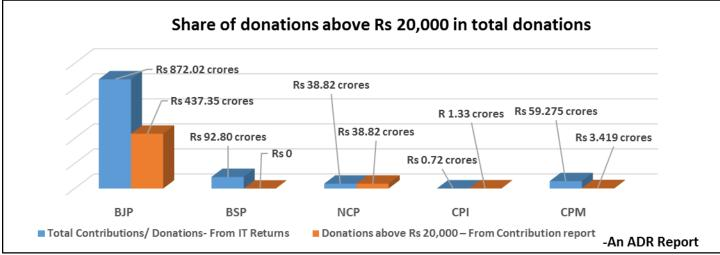
- Apart from submitting details of their audit report to the Election Commission of India, political parties are
 also required to annually provide details of donors who contributed above Rs 20,000 to the parties in a
 financial year.
- A **comparison of total donations** declared by the parties in their **IT returns** (both above and below Rs 20,000) and that declared in the **donations report** shows that only **45**% of the total donations of the parties came from **voluntary contributions above Rs 20,000**.
- NCP is only party which has not received donation below Rs 20,000 during FY 2014-15. Thus all voluntary contributions are available in the public domain.
- It is to be noted that BSP claims not having received any donation above Rs 20,000 hence no donations details of the party are in public domain.
- A total of **Rs 582.72 crores (55% of total donations)** of the total donations to National Parties was collected during FY 2014-15 from donors whose **details are not available in the public domain.**
- BJP, which declared the highest total income and highest income from donations above Rs 20,000 amongst the National Parties, had collected Rs 434.67 crores (50% of total donations) from donors whose details are unavailable.
- Out of **Rs 59.275** crores declared by **CPM** as total donations of the party, only **Rs 3.419** crores, or a mere **6%**, came from donors whose details are declared in the donations report of the party.
- The voluntary donations declared by a party in its IT Returns should be higher than the donations received by the party above Rs 20,00 as the IT Returns should include all donations (irrespective of the amount) from donors. But **CPI** had declared **Rs 72 lakhs** as donations received in its **IT returns** while the party declared receiving **Rs 1.33 crores** from donors who donated above Rs 20,000 in its **contributions report** to the ECI. Hence the share of donations above Rs 20,000 in total donations of the party appears to be **185**%.

	% share of contributions in total Income of National Parties for FY-2014-2015 (Rs. in crores)						
Party	Total Income (A)	Source of Income – IT Returns	Total Contributions/ Donations- From IT Returns (B)	Share of Contributions in total income (B/A)	Donations above Rs 20,000 – From Contribution report (C)	Share of Contributions above Rs 20,000 in total donations (C/B)	
ВЈР	970.43	Voluntary Contributions	872.02	90%	437.35	50%	
BSP	111.955	Voluntary Contributions / Coupon Sale	92.80	83%	0	0%	
NCP	67.647	Grant/ Donation/Contribution	38.82	57%	38.82	100%	
СРІ	1.84	Party Fund, Education Fund, Election Fund and Donations	0.72	39%	1.33	185%	
СРМ	123.92	Voluntary Contributions	59.275	48%	3.419	6%	
Total	Rs 1,275.79 crores	-	Rs 1,063.64 crores	83%	Rs 480.92 crores	45%	

Table: % share of contributions in total Income of National Parties (less INC) for FY-2014-2015 (Rs. in crores)







^{* -} The donations above Rs 20,000 declared by CPI was more than total donations declared by the party in its IT Returns

Unknown sources of income of National parties for FY- 2014-2015

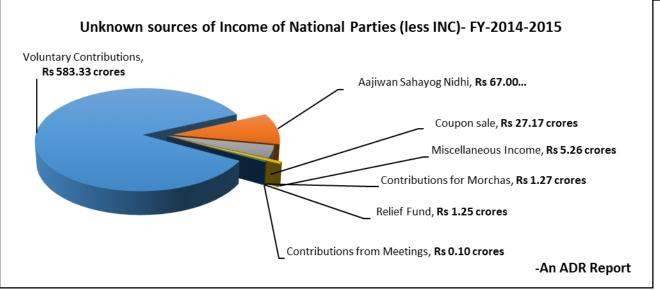
- The contribution statements, submitted by the political parties declaring names and other details of donors who contribute above Rs 20,000, are the only **known sources of income parties**.
- The <u>unknown sources</u> are income declared in the IT returns but <u>without giving source of income from donations below Rs.20,000</u>. Such unknown sources include 'sale of coupons', 'relief fund', 'miscellaneous income', 'voluntary contributions', 'contribution from meetings/ morchas' etc. The details of donors of such voluntary contributions are not available in the public domain.
- **Total income of political parties from unknown sources** (income specified in the IT Returns whose sources are unknown), for the FY 2014-15 is **Rs 685.36 crores**, which is **54%** of the total income of the parties.
- **Donations above Rs 20,000** have been deducted from the **total donations/ voluntary contributions** declared by the parties and total income derived by the parties from **unknown sources** is given in the table below.

Unknown sources of Income	ВЈР	BSP	NCP	СРІ	СРМ	Total
Voluntary Contributions	434.67	92.80	0	0	55.856	Rs 583.33 crores
Aajiwan Sahayog Nidhi	67	0	0	0	0	Rs 67.00 crores
Coupon sale	0	0	27.165	0	0	Rs 27.17 crores
Miscellaneous Income	0.977	0.0002	0.01	0.003	4.27	Rs 5.26 crores
Contributions for Morchas	1.266	0	0	0	0	Rs 1.27 crores
Relief Fund	1.247	0	0	0	0	Rs 1.25 crores
Contributions from Meetings	0.095	0	0	0	0	Rs 0.10 crores
Total	Rs 505.26 crores	Rs 92.80 crores	Rs 27.18 crores	Rs 0.003 crores	Rs 60.13 crores	Rs 685.36 crores

Table: Unknown sources of income of National parties for FY- 2014-2015

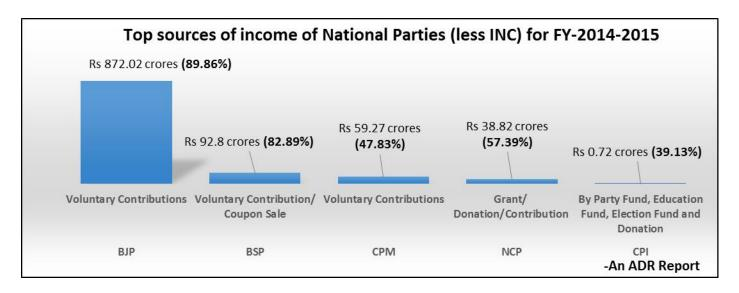






Top 3 sources of income of National Parties for FY-2014-2015

National Parties have declared donations/contributions as one of their 3 main sources of income. BJP-872.02 crores, BSP- Rs 92.80 crores, NCP – Rs 38.82 crores, CPM- Rs 59.27 crores and CPI – Rs 72 lakhs.



- The third highest income declared by BJP was Rs 67.00 crores from collection from Aajiwan Sahayog Nidhi.
 This formed 6.90% of the total income of the party.
- **Interest collected** is the also one of the highest sources of income for the parties. BJP collected Rs 20.65 crores, CPM Rs 15.58 crores, and BSP Rs 7.688 crores, followed by CPI which collected Rs 0.64 lakhs.





	Total Income	Financial Y	ear- 2014-2015	
National Party		Top 3 Source of Income	Amount (Rs in crores)	Share of Income
		Voluntary Contributions	872.02	89.86%
ВЈР	Rs 970.43 crores	Aajiwan Sahayog Nidhi	67.00	6.90%
ыч	KS 970.43 Crores	Interest from Banks	20.65	2.13%
		Other Income	10.76	1.11%
		Voluntary Contribution/ Coupon Sale	92.80	82.89%
BSP	Rs 111.95 crores	Membership Fee	11.466	10.24%
		Bank Interest	7.688	6.87%
		Other Income	0.0002	0.00%
	Rs 67.64 crores	Grant/ Donation/Contribution	38.82	57.39%
NCP		Collection By Issuing Coupons/Sale of Publications	27.78	41.07%
		Fee & Subscriptions	0.70	1.03%
		Other Income	0.34	0.50%
		By Party Fund, Education Fund, Election Fund and Donation	0.72	39.13%
СРІ	Rs 1.84 crores	By Interest received	0.64	34.62%
		By Membership Fee	0.44	23.86%
		Other Income	0.04	2.17%
		Voluntary Contributions	59.27	47.83%
СРМ	Rs 123.92 crores	Levy	44.57	35.97%
CPIVI		Bank Interest	15.58	12.57%
		Other Income	4.50	3.63%

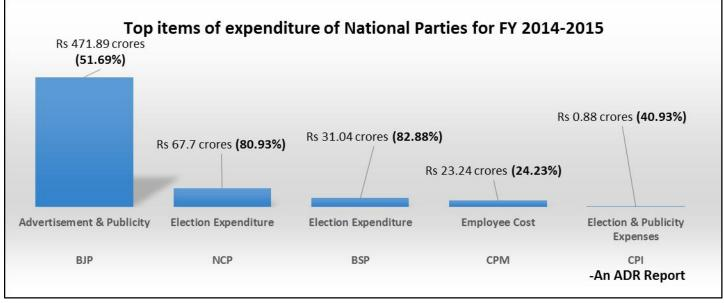
Table: Top 3 sources of income of National Parties in their ITR from FY 2014-15

Top 3 items of expenditure of National Parties for FY 2014-2015

- The maximum expenditure for BJP has been towards Advertisement & Publicity which amounted to Rs 471.89 crores followed by expenses towards Travelling, Rs 209.57 crores.
- NCP spent the maximum of Rs 67.70 crores on Election Expenditure followed by expenditure of Rs 13.36 crores on Administrative and General Expenses and Rs 1.30 crores on Depreciation and Amortisation Expenses.







	Total Expenditure	Financial	Year- 2014-2015	
National Party		Top 3 Items of Expenditure	Amount (Rs in crores)	% of Expenditure
		Advertisement & Publicity	471.89	51.69%
ВЈР	Rs 913.01 crores	Travelling	209.57	22.95%
ВЈР	RS 913.01 crores	Morcha/Rally/Andolan Expenses	101.59	11.13%
		Other Expenditure	129.96	14.23%
		Election Expenditure	31.04	82.88%
DCD.	Da 27 45 anama	Administrative and General Expenses	6.35	16.96%
BSP	Rs 37.45 crores	Employee Cost	0.05	0.13%
		Other Expenditure	0.01	0.03%
NCP	Rs 83.65 crores	Election Expenditure	67.7	80.93%
		Administrative and General Expenses	13.36	15.97%
		Depreciation and Amortisation Expenses	1.3	1.55%
		Other Expenditure	1.29	1.54%
		Election & Publicity Expenses	0.88	40.93%
CDI	Do 2.45 avavas	Salary and Allowances	0.36	16.74%
CPI	Rs 2.15 crores	Repair & Maintenance to Building	0.229	10.65%
		Other Expenditure	0.681	31.67%
		Employee Cost	23.24	24.23%
СРМ	Rs 95.90 crores	Election Expenditure	20.78	21.67%
		Meeting Expenses	15.30	15.95%
		Other Expenditure	36.58	38.14%

Table: Top 3 items of expenditure of National Parties in their ITR for FY-2014-15





Issues related to disclosure of financial statements by political parties

Sections 13A of the Income Tax Act clearly indicates that the object is to ensure that there is transparency in the process of financial functioning of the political parties. ADR, while gathering the income tax returns of political parties by filing of RTIs in the respective Income Tax department/circle, has come across various instances where many state/regional parties recognized by ECI have not filed their income tax returns.

Political parties have been exempted from paying tax, however, to claim such exemption, they have to maintain audited accounts and comply with provisions of the Income Tax Act. Some regional parties have defaulted on this account on a regular basis. They have been openly flouting the provisions of the Income Tax Act and are not filing their annual income returns, which is a violation of the mandatory provisions laid down in law. Many of these parties are major regional parties in their respective state/region and their financial position is not known.

Need for a strict mechanism for reporting financial information

To ensure that there is financial transparency and accountability on the part of the political parties, there must be a strict mechanism with respect to reporting of financial information. The procedures and reporting framework must be standardized to ensure that a true picture of the financial position of the political parties is revealed to the general public. Institute of Chartered Accounts of India (ICAI) has put forward a set of recommendations on the request of the Election Commission of India (ECI). These recommendations relate to a standardized and comprehensive reporting framework of financial statements of political parties. ADR feels that there is a dire need for these recommendations to be implemented at the earliest.

Recommendations of ADR

- The Supreme Court gave a judgment on September 13, 2013 declaring that no part of a candidate's affidavit should be left blank. Along the same lines, we recommend that the Election Commission India impose rules that no part of the Form 24A submitted by political parties providing details of donations above Rs 20,000 should be left blank.
- Full details of all **donors should be made available for public scrutiny under the RTI**. Some countries where this is done include Bhutan, Nepal, Germany, France, Italy, Brazil, Bulgaria, the US and Japan. In none of these countries is it possible for 75% of the source of funds to be unknown.
- Any party which does not submit its donation statement to the ECI on or before the due date, their income should not be tax-exempted and defaulting parties should be derecognized.
- Those parties not following the ICAI guidelines for auditing of reports should be scrutinized by the IT department.
- The National political parties must provide all information on their finances under the Right to Information Act.

 This will only strengthen political parties, elections and democracy.

Contact Details

Media and Journalist Helpline	Maj Gen Anil Verma (Retd.)	Prof Jagdeep Chhokar	Prof Trilochan Sastry
	Head	IIM Ahmedabad (Retd.)	IIM Bangalore
+91 80103 94248	National Election Watch and	Founder Member National Election	Founder Member,
Email: adr@adrindia.org		Watch, Association for Democratic	National Election Watch,
	Association for Democratic	Reforms	Association for Democratic Reforms
	Reforms	+919999620944	+919448353285,
	+91 8826479910	jchhokar@gmail.com	trilochans@iimb.ernet.in
	anilverma@adrindia.org		
			I