



Date: 27-10-2017

ANALYSIS OF INCOME & EXPENDITURE OF REGIONAL POLITICAL PARTIES FOR FY 2015-16

A Report by Association for Democratic Reforms

Address: T-95, II floor, C.L. House, Gautam Nagar (Near Gulmohar Commercial Complex)

New Delhi - 110 049

Email: adr@adrindia.org; Phone: 011-4165 4200





Table of Contents

Analysis of Income & Expenditure of Regional Political Parties for FY 2015-16	3
Introduction	
Submission of audited reports by the Regional Parties	
Total Income of Regional Parties for FY 2015-16	
Unknown sources of income of Regional parties for FY 2015-16	
Details of unknown sources of income as declared by 17 parties in their IT Returns	
Share of donations above Rs 20,000 in total donations	
Top 3 sources of income of Regional Parties for FY 2015-16	14
Recommendations of ADR	24
Disclaimer	24
Contact Details	24





Analysis of Income & Expenditure of Regional Political Parties for FY 2015-16

Introduction

Political parties have multiple sources of funding and thus accountability and transparency should be an important aspect of their functioning. It is essential to have comprehensive and transparent accounting methods and systems which should reveal the true financial position of the parties. The Election Commission of India (ECI), in its letter dated 19th November,'14 addressed to the Presidents/General Secretaries of all political parties, stated that it was mandatory for the parties to submit details of their audited reports to the Commission. This report analyses the total income and expenditure incurred, all over India, by the **Regional Parties** during FY 2015-16, as declared by the parties in their IT Returns submitted to the ECI.

There are a total of **47 Regional Parties** out of which **15** Regional parties have **not submitted their audit report** for FY 2015-16 to the ECI, till the date of preparation of this report. This includes some major Regional Political Parties like SP, JKNC, RJD, INLD, AINRC, AIUDF, AJSU, MGP etc. Hence, this report analyses the income and expenditure of **32 Regional Political Parties**, as declared in their submission to the ECI, for **FY 2015-16**.

Submission of audited reports by the Regional Parties

- The due date for submission of annual audited accounts for the parties was 31st Oct, 2016.
- Only one-third or 15 Regional Parties had submitted their audit reports on time i.e. by 31st Oct, 2016. Sikkim Krantikari Morcha (SKM) was the first party to file its audit report to the ECI on 11th June, 2017.
- **16 Regional parties** have delayed their submission by several days, ranging from 22 days to over 8 months or 254 days. **AAP** was the last party to file its audit report on **13**th **July, 2017**, **254 days** after due date for submission of its report to the ECI.
- Out of the 15 Regional Parties which submitted their audit reports before the due date, 9 Parties submitted their reports in October, 2016.
- IUML and AIMIM have submitted incomplete Audit Report for the FY 2015-16.

Regional Parties: Due date for submission: 31st Oct,'16						
Political Party	Party Code	Status of submission Date of submission		No. of days by which delayed		
Sikkim Krantikari Morcha	SKM	Submitted	11th June, 2016	-		
Naga People's Front	NPF	Submitted	30th June, 2016	-		
Shiromani Akali Dal	SAD	Submitted	26th July, 2016	-		
Telugu Desam Party	TDP	Submitted	22nd Sep, 2016	-		
Sikkim Democratic Front	SDF	Submitted	26th Sep, 2016	-		
Jharkhand Vikas Morcha (Prajatantrik)	JVM-P	Submitted	29th Sep, 2016	-		





Regional Parties: Due date for submission: 31st Oct,'16						
Political Party	Party Code	Status of submission	Date of submission	No. of days by which delayed		
Yuvajana Sramika Rythu Congress Party	YSR-Congress	Submitted	30th Sep, 2016	•		
Desiya Murpokku Dravida Kazagam	DMDK	Submitted	3rd Oct, 2016	-		
Dravida Munnetra Kazhagam	DMK	Submitted	3rd Oct, 2016	-		
People's Democratic Alliance	PDA	Submitted	4th Oct, 2016	•		
Rashtriya Lok Dal	RLD	Submitted	6th Oct, 2016	-		
Indian Union Muslim League	IUML	Submitted - Incomplete	17th Oct, 2016	-		
All India Anna Dravida Munnetra Kazhagam	AIADMK	Submitted	18th Oct, 2016	-		
Lok Janshakti Party	LJP	Submitted	20th Oct, 2016	-		
Telangana Rashtra Samithi	TRS	Submitted	24th Oct, 2016	-		
All India Majlis-E-Ittehadul Muslimeen	AIMIM	Submitted - Incomplete	31st Oct, 2016	-		
Shiv Sena	SHS	Submitted	23rd Nov, 2016	22 days		
Maharashtra Navnirman Sena	MNS	Submitted	20th Dec, 2016	49 days		
Jammu and Kashmir Peoples Democratic Party	JKPDP	Submitted	7th Feb, 2017	98 days		
All India Forward Bloc	AIFB	Submitted	23rd Feb, 2017	114 days		
Pattali Makkal Katchi	PMK	Submitted	22nd March, 2017	141 days		
Janata Dal (United)	JDU	Submitted	30th March, 2017	149 days		
Janata Dal (Secular)	JDS	Submitted	31st March, 2017	150 days		
Jharkhand Mukti Morcha	JMM	Submitted	16th May, 2017	196 days		
Biju Janata Dal	BJD	Submitted	Letter Dated: 24th May, 2017 (Stamp unclear)	204 days		
Zoram Nationalist Party	ZNP	Submitted	24th May, 2017	204 days		
Mizoram People's Conference	MPC	Submitted	13th June, 2017	224 days		
People's Party of Arunachal	PPA	Submitted	22rd June, 2017	233 days		
Asom Gana Parishad	AGP	Submitted	23rd June, 2017	234 days		
Bodoland People's Front	BPF	Submitted	5th July, 2017	246 days		
National People's Party	NPP	Submitted	12th July, 2017	253 days		
Aam Aadmi Party	AAP	Submitted	13 th July, 2017	254 days		





Regional Parties: Due date for submission: 31st Oct,'16						
Political Party	Party Code	Status of submission	Date of submission	No. of days by which delayed		
AJSU Party	AJSU	Not submitted	-	-		
All India N. R. Congress	AINRC	Not submitted	-	-		
All India United Democratic Front	AIUDF	Not submitted	-	-		
Hills State People's Democratic Party	HSPDP	Not submitted	-	-		
Indian National Lok Dal	INLD	Not submitted	-	-		
Jammu and Kashmir National Conference	JKNC	Not submitted	-	-		
Jammu and Kashmir National Panthers Party	JKNPP	Not submitted	-	-		
Kerala Congress-M	КСМ	Not submitted	-	-		
Mahrashtrawadi Gomantak Party	MGP	Not submitted	-	-		
Rashtriya Janata Dal	RJD	Not submitted	-	-		
Revolutionary Socialist Party	RSP	Not submitted	-	-		
Samajwadi Party	SP	Not submitted	-	-		
Karnataka Janta Paksha	КЈР	Not submitted	-	-		
Rashtriya Lok Samta Party	RLSP	Not submitted	-	-		
United Democratic Party	UDP	Not submitted	-	-		

Table: Status of submission of audit Report by Regional political parties to the ECI for FY 2015-16

Total Income and Expenditure of Regional Political Parties for FY 2015-16

- Total income of all 32 Regional Parties for the FY 2015-16, whose details are available, was Rs 221.48 cr.
- During FY 2015-16, **DMK** has the highest income of **Rs 77.63 cr** amongst all regional parties, followed by **AIADMK** with **Rs 54.938 cr** and **TDP** with **Rs 15.978 cr**.
- Top 3 regional parties that have incurred highest expenditure are **JDU** which had spent **Rs 23.46 cr**, followed by **TDP** which spent **Rs 13.107 cr** and **AAP** with **Rs 11.094 cr**.
- **14** out of 32 regional parties which submitted its audit reports, have reported **incurring expenditure more than their total income**. Out of these, 3 parties, **JVM-P**, **JDU** and **RLD** have spent **close to 200% of their total income** during FY 2015-16.
- 3 parties i.e. DMK, AIADMK, and AIMIM, have more than 80% of their income remaining unspent.





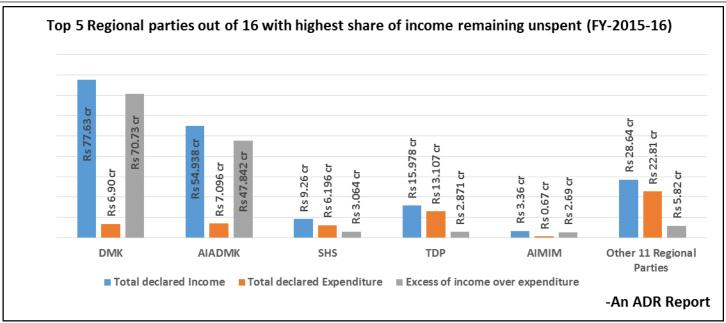
	Total i	income and expenditure declared by Regi	onal Parties, FY 2015-16 (Rs in cr)	
Party	Total declared Income	Total declared Expenditure	Excess of income over expenditure	Share of income remaining unspent
DMK	77.63	6.9	70.73	91.11%
AIADMK	54.938	7.096	47.842	87.08%
AIMIM	3.36	0.67	2.69	80.06%
LJP	2.41	1.068	1.342	55.68%
MNS	5.517	3.27	2.247	40.73%
SHS	9.26	6.196	3.064	33.09%
BJD	2.45	1.88	0.57	23.27%
TDP	15.978	13.107	2.871	17.97%
SAD	6.85	5.78	1.07	15.62%
TRS	8.908	8.4	0.508	5.70%
BPF	1.863	1.79	0.073	3.92%
AGP	0.06	0.058	0.002	3.33%
PDA	0.0364	0.0355	0.0009	2.47%
NPP	0.0725	0.0714	0.0011	1.52%
PPA	0.0172	0.017	0.0002	1.16%
JMM	0.45	0.446	0.004	0.89%
IUML	0.13	0.13	0	0%
SKM	0.055	0.055	0	0%
NPF	0.43	0.437	-0.007	-1.63%
MPC	0.048	0.0495	-0.0015	-3.13%
PMK	6.076	6.814*	-0.738	-12.15%
AAP	9.807	11.094	-1.287	-13.12%
ZNP	0.0205	0.0232	-0.0027	-13.17%
JDS	2.06	2.63	-0.57	-27.67%
DMDK	3.129	4.12	-0.991	-31.67%
AIFB	0.147	0.2	-0.053	-36.05%
SDF	0.63	0.909	-0.279	-44.29%
YSR-Congress	1.91	2.87	-0.96	-50.18%
JKPDP	0.09	0.16	-0.07	-77.78%
RLD	0.45	1.295	-0.845	-187.78%
JDU	6.58	23.46	-16.88	-256.53%
JVM-P	0.12	0.449	-0.329	-274.17%
Total	Rs 221.48 crores	Rs 111.48 crores	Rs 110.00 crores	49.67%

Table: Total income and expenditure declared by Regional Parties, FY 2015-16

^{*}Total expenditure declared by PMK during FY 2015-16 was Rs 6.459 cr but the sum of its expenditure came to Rs 6.814 cr. Refer to scanned copy of the report on the website of the ECI.







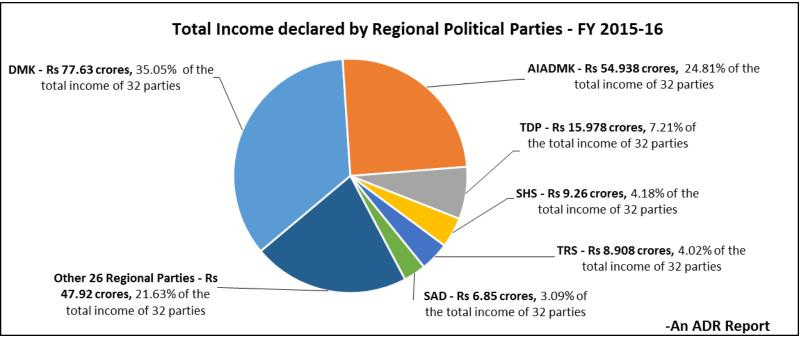
Graph: Share of Income remaining unspent by 16 Regional Parties, 2015-16

Total Income of Regional Parties for FY 2015-16

- The total income of the Regional Parties has been compiled from the income from various sources pan India, as submitted in their Income Tax Returns.
- During FY 2015-16, the total income of DMK (Rs 77.63 cr) forms 35.05% of the total income of all 32 regional parties considered for this report.
- The top 3 parties which declared highest income are DMK, AIADMK and TDP, amounting to a total of **Rs 148.546 cr**. This comprises **more than 67%** of the total income of 32 regional parties, collectively.







Graph: Total income declared by 32 Regional Parties in their ITRs for FY 2015-16 (All over India)

Unknown sources of income of Regional parties for FY 2015-16

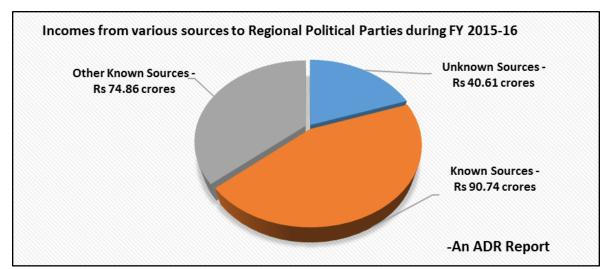
- The contribution statements, submitted by the political parties declaring names and other details of donors who contribute above Rs 20,000, are the only **known sources of income parties**.
- The <u>unknown sources</u> are income declared in the IT returns but <u>without giving source of income from donations below Rs.20,000</u>. Such unknown sources include 'sale of coupons', 'relief fund', 'miscellaneous income', 'voluntary contributions', 'contribution from meetings/ morchas' etc. The details of donors of such voluntary contributions are not available in the public domain.
- In order to compute the unknown sources of income of political parties, it is essential to have **details of IT returns** as well as **donations statements** of the political parties. **Both the details** were available only for **18 Regional Parties**.
- Total income (from known and unknown sources) of 18 Regional parties during FY 2015-16: Rs 206.21 cr.
- Total income of political parties from known donors (details of donors as available from contribution report submitted by parties to Election Commission): Rs 90.74 cr, which is 44% of the total income of the Regional parties during FY 2015-16.





- Total income of political parties from other known sources (e.g., sale of assets, membership fees, bank interest, sale of publications, party levy etc.): Rs 74.86 cr, or 36% of total income.
- Total income of political parties from unknown sources (income specified in the IT Returns whose sources are unknown), for the FY 2015-16 is Rs 40.61 cr, which is 20% of the total income of the parties from all over India. National Parties declared collecting 68.57% (Rs 708.48 cr) of their total income from unknown sources during FY 2015-16.
- Out of the 18 parties, JMM is the only Regional Party not to declare any income under unknown sources during FY 2015-16.
 Note: Donations above Rs 20,000 have been deducted from the total donations/ voluntary contributions declared by the parties and total income

derived by the parties from **unknown sources** is given in the table below.



Incomes from various sources to Regional Political Parties during FY 2015-16 (Rs in cr)							
Political Party	Known sources (donations above Rs 20,000)	Other known income*	Unknown Sources (as per IT Returns)	Total Income			
DMK	71.648	5.977	0.0047	77.63			
AIADMK	0	54.936	0.0021	54.938			
TDP	3.10	5.998	6.8800	15.978			
AAP	6.605	0.192	3.01	9.807			
TRS	0.76	0.903	7.245	8.908			
SAD	0.26	0	6.59	6.85			





	Incomes from various sources to Regional Political Parties during FY 2015-16 (Rs in cr)						
Political Party	ical Party Known sources (donations above Rs 20,000) Other know		Unknown Sources (as per IT Returns)	Total Income			
JDU	1.94	0.480	4.16	6.58			
PMK	2.65	0.036	3.394	6.076			
MNS	0.28	0.071	5.166	5.517			
DMDK	0.098	3.007	0.024	3.129			
BJD	0	1.985	0.465	2.45			
LJP	0.89	0.010	1.510	2.41			
JDS	0.605	0.017	1.438	2.06			
YSR-Congress	1.65	0.001	0.260	1.911			
SDF	0.25	0.360	0.020	0.63			
RLD	0	0.436	0.014	0.45			
JMM	0	0.45	0.00	0.45			
NPF	0	0	0.430	0.43			
Total	Rs 90.74 cr	Rs 74.86 cr	Rs 40.61 cr	Rs 206.21 cr			

Table: Amounts received as income from various sources by political parties during FY 2015-16

Details of unknown sources of income as declared by 17 parties in their IT Returns

- Among the unknown sources of funding, maximum funds were collected under "Voluntary Contributions" by seventeen Regional Parties during FY 2015-16. A total of Rs 28.945 cr was collected under "Voluntary Contributions" which formed 71.28% of the total income from unknown sources of the Regional Parties.
- The second most preferred unknown source of funding was "Gross Receipts" under which SAD collected a total of Rs 6.59 cr which formed 16.23% of their total income from unknown sources during FY 2015-16.
- Six regional parties have more than one unknown source of income while eleven have only one unknown source of income.
- Parties with highest unknown sources of income are: TRS (Rs 7.245 cr), TDP (Rs 6.88 cr) and SAD (Rs 6.59 cr).
- Three Regional Parties declared income of more than 81% from unknown sources. 81% of total income of TRS was from unknown sources while that of MNS was 94% and SAD was 96%.

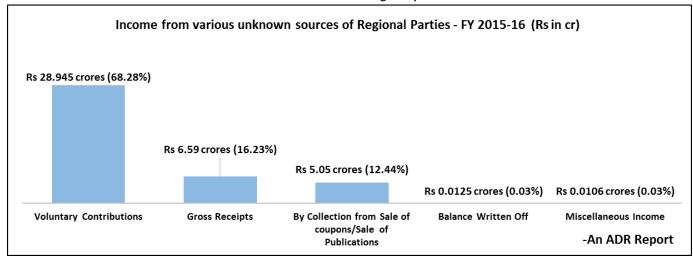
^{*} Other known income include: sale of moveable & immoveable assets, old newspapers, membership fees, delegate fee, bank interest, sale of publications and levy.





Unknown Sources, as per the IT Returns of the Party FY 2015-16 (Rs in cr)						
Political Party	Voluntary Contributions	Miscellaneous Income	By Collection from Sale of coupons	Gross Receipts	Balance Written Off	Total
TRS	7.245	0	0	0	0	Rs 7.245 cr
TDP	6.876	0.002	0	0	0	Rs 6.88 cr
SAD	0	0	0	6.59	0	Rs 6.59 cr
MNS	5.166	0	0	0	0	Rs 5.166 cr
JDU	0.61	0	3.55	0	0	Rs 4.16 cr
PMK	3.394	0	0	0	0	Rs 3.394 cr
AAP	3.008	0.0005	0	0	0	Rs 3.01 cr
LJP	0.009	0	1.5	0	0	Rs 1.51 cr
JDS	1.438	0	0	0	0	Rs 1.438 cr
BJD	0.4639	0.0013	0	0	0	Rs 0.465 cr
NPF	0.43	0	0	0	0	Rs 0.43 cr
YSR-Congress	0.26	0	0	0	0	Rs 0.26 cr
DMDK	0.024	0	0	0	0	Rs 0.024 cr
SDF	0.02	0	0	0	0	Rs 0.02 cr
RLD	0.0011	0	0	0	0.0125	Rs 0.0136 cr
DMK	0	0.0047	0	0	0	Rs 0.0047 cr
AIADMK	0	0.0021	0	0	0	Rs 0.0021 cr
Total Unknown Income Rs.	Rs 28.945 cr	Rs 0.0106 cr	Rs 5.05 cr	Rs 6.59 cr	Rs 0.0125 cr	Rs 40.61 cr

Table: Unknown sources of income of Regional parties for FY 2015-16



Graph: Unknown sources of income of Regional parties for FY 2015-16





Share of donations above Rs 20,000 in total donations

- Apart from submitting details of their audit report to the Election Commission of India, political parties are also required to annually provide details of donors who contributed **above Rs 20,000** to the parties in a financial year.
- A **comparison of total donations** declared by the parties in their **IT returns** (both above and below Rs 20,000) and that declared in the **donations report** shows that only **39.42%** of the total donations of the parties came from **voluntary contributions above Rs 20,000**.
- It is to be noted that JMM and AIADMK are the only parties to claim that they did not receive any voluntary contributions at all (above or below Rs 20,000) during FY 2015-16. Thus, there are no donations details of the parties in the public domain.
- DMK and SAD have not mentioned donations/contributions as a source of their income in the IT Returns although the parties have declared
 donations above Rs 20,000 in their Contribution report to the ECI.
- TDP, which declared the <u>highest total income</u> and <u>highest income from donations above Rs 20,000</u> amongst the Regional Parties, had collected **Rs** 6.876 cr (69% of total donations) from donations below Rs 20,000.

	% share of contributions in total Income of Political Parties for FY 2015-16 (Rs. in cr)							
Party	Total Income (A)	Source of Income – IT Returns	Total Contributions/ Donations- From IT Returns (B)	Share of Contributions in total income [(B/A)*100]	Donations above Rs 20,000 – From Contribution report (C)	Share of Contributions above Rs 20,000 in total donations [(C/B)*100]		
TDP	15.978	Voluntary Donation/Contributions	9.976	62.44%	3.10	31.07%		
AAP	9.807	Donation & Contribution	9.613	98.02%	6.605	68.71%		
TRS	8.908	Membership Fees & Donations (Active & General)	8.005	89.86%	0.76	9.49%		
JDU	6.58	Grants/Donations/Contributions	2.549	38.74%	1.94	76.11%		
PMK	6.076	Grants/Donations/Contributions	6.04	99.41%	2.65	43.81%		
MNS	5.517	Donations Received	5.446	98.71%	0.28	5.14%		
DMDK	3.129	Donation	0.122	3.90%	0.098	80.33%		
BJD	2.45	Grants/Donations/Contributions	0.46	18.78%	0	0%		
LJP	2.41	Donation	0.899	37.30%	0.89	99%		
JDS	2.06	Grants/Donations/Contributions	2.04	99.03%	0.605	29.66%		
YSR-Congress	1.911	Donations/Contributions	1.91	99.95%	1.65	86.39%		
SDF	0.63	Grants/Donation/Contributions	0.28	44.44%	0.25	89.29%		
RLD	0.45	Voluntary Contribution/Donations Received	0.0011	0.24%	0	0%		
JMM	0.45	Donation	0	0%	0	0%		
NPF	0.43	Donations & Contributions	0.43	100.00%	0	0%		
Total	Rs 66.79 cr	Table 00 shows of contributions in total loss	Rs 47.77 cr	71.52%	RS 18.83 cr	39.42%		

Table: % share of contributions in total Income of Regional Parties for FY 2015-16 (Rs. in cr)

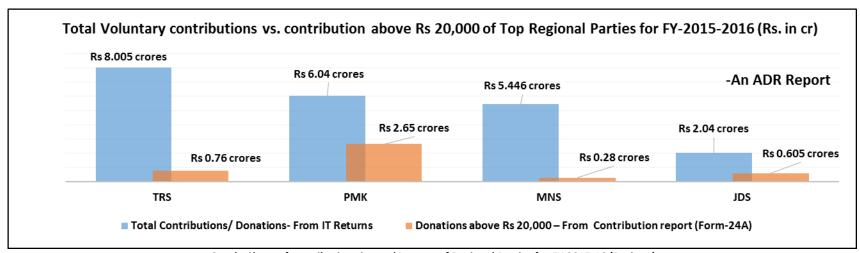




The voluntary donations declared by a party in its IT Returns should be higher than the donations received by the party above Rs 20,000 as the IT Returns should include all donations (irrespective of the amount) from donors.

But **SHS** had declared **Rs 5.936 cr** as donations received in its **IT returns** while the party declared receiving **Rs 86.84 cr** from donors who donated above Rs 20,000 in its **contributions report** to the ECI. Hence the share of donations above Rs 20,000 in total donations of the party appears to be **1462.94%**. Similarly, **IUML** had declared **Rs 13 lakhs** as donations received in its **IT returns** while the party declared receiving **Rs 34.6 lakhs** from donors who donated above Rs 20,000 in its **contributions report** to the ECI. Hence the share of donations above Rs 20,000 in total donations of the party appears to be **266.15%**.

Party	Total Income (A)	Source of Income – IT Returns	Total Contributions/ Donations- From IT Returns (B)	Share of Contributions in total income [(B/A)*100]	Donations above Rs 20,000 – From Contribution report (C)	Share of Contributions above Rs 20,000 in total donations [(C/B)*100]	
	Discrepancy						
SHS	Rs 9.26 cr	Grants/Donation/Contributions	Rs 5.936 cr	64.10%	Rs 86.84 cr	1462.94%	
IUML	Rs 0.13 cr	Undi Collection	Rs 0.13 cr	100.00%	Rs 0.346 cr	266.15%	



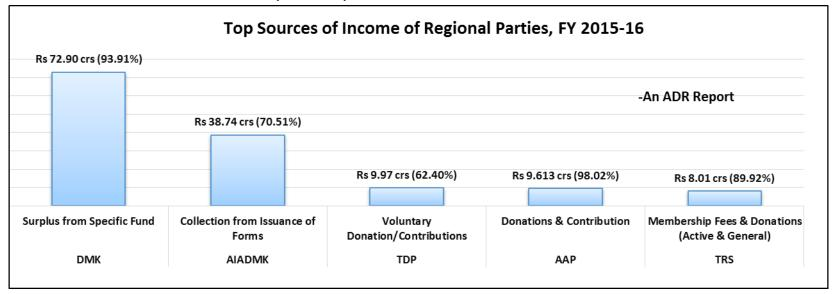
Graph: Share of contributions in total Income of Regional Parties for FY 2015-16 (Rs. in cr)





Top 3 sources of income of Regional Parties for FY 2015-16

- **Donations/contributions, Interest Income** and **Fees & Subscriptions,** are some of the most common sources of income that feature amongst the top three across regional parties.
- For most regional parties, top two sources of income contribute more than 80% of the total income received by the parties throughout the year.
- 93.91% of the total income of DMK is from surplus from specific funds.



Graph: Top sources of income of Regional Parties for FY 2015-16

Dolitical Dawley	Total Income	Financial Year 2015-16			
Political Party	Total income	Top 3 Sources of Income	Amount (Rs in cr)	Share of Income	
		Surplus from Specific Fund	72.90	93.91%	
DNAK	Rs 77.63 crores	Interest on Bank Deposits	3.47	4.46%	
DMK		Party Election Candidate Fees	0.73	0.94%	
		Other Income	0.53	0.68%	
	Rs 54.938 crores	Collection from Issuance of Forms	38.736	70.51%	
AIADMK		Interest Income	15.83	28.81%	
AIADIVIK		Membership Fees & Subscription	0.327	0.59%	
		Other Income	0.046	0.08%	





Delitical Dante.	Total Income	Financial Year 2015-16			
Political Party	Total Income	Top 3 Sources of Income	Amount (Rs in cr)	Share of Income	
		Voluntary Donation/Contributions	9.97	62.40%	
TDP	Rs 15.978 crores	Interest on deposits	4.82	30.16%	
TUP	KS 15.976 CIOIES	Fee & Subscriptions	1.15	7.20%	
		Other Income	0.038	0.24%	
		Donations & Contribution	9.613	98.02%	
AAP	Rs 9.807 crores	Interest Income	0.163	1.66%	
AAP	RS 9.807 Crores	Fees & Subscription	0.03	0.31%	
		Other Income	0.001	0.01%	
		Grants/Donation/Contributions	5.936	64.10%	
SHS	Ps 0 26 svores	Interest from savings and IT Refund	3.156	34.08%	
303	Rs 9.26 crores	Fees & Subscription	0.166	1.79%	
		Other Income	0.002	0.02%	
	Rs 8.908 crores	Membership Fees & Donations (Active & General)	8.01	89.92%	
TRS		FD Interest	0.81	9.09%	
		Bank Interest	0.088	0.99%	
		Other Income	0.00	0.00%	
	Rs 6.85 crores	Gross Receipts	6.848	99.98%	
SAD		Bank Interest	0.0014	0.02%	
		Other Income	0	0%	
		Collection by Issuing Coupons	3.55	53.95%	
JDU	Rs 6.58 crores	Grants/Donations/Contributions	2.548	38.72%	
100	NS 0.36 CIUIES	Interest on Bank and IT Refund	0.468	7.11%	
		Other Income	0.014	0.21%	
		Grants/Donations/Contributions	6.04	99.41%	
DNAIZ	Do 6 076 evene	Fee & Subscriptions	0.015	0.25%	
РМК	Rs 6.076 crores	Claim from Insurance Company	0.014	0.23%	
		Other Income	0.007	0.12%	
MNS	Rs 5.517 crores	Donations Received	5.4464	98.72%	





Delitical Deuts	Total Income	Financial Year 2015-16		
Political Party		Top 3 Sources of Income	Amount (Rs in cr)	Share of Income
		Bank Interest	0.0706	1.28%
		By Rent	1.79	53.27%
AIMIM	D 225	By Interest on FDR's	1.05	31.35%
Alivilivi	Rs 3.36 crores	Application Fee (GHMC Elections)	0.24	7.28%
		Other Income	0.27	8.10%
		MLA Nomination 2016	2.72	86.93%
DMDK	Rs 3.129 crores	Membership Fee Received	0.18	5.75%
DIVIDA	K5 5.129 CIOIES	Donation	0.12	3.84%
		Other Income	0.109	3.48%
		Fees & Subscriptions	0.464	18.94%
BJD	Rs 2.45 crores	Grants/Donations/Contributions	0.46	18.78%
סנפ		Accrued Income (TDR with CBI and SBI)	1.525	62.24%
		Other Income	0.001	0.04%
	Rs 2.41 crores	Sale of Coupon	1.5	62.24%
LJP		Donation	0.90	37.34%
LJP		Life Membership	0.01	0.41%
		Other Income	0.00	0.00%
		Grants/Donations/Contributions	2.04	99.03%
JDS	Rs 2.06 crores	Interest from Bank	0.009	0.44%
103	RS 2.00 Clores	Profit on sale of old vehicle	0.005	0.24%
		Other Income	0.006	0.29%
		Donations/Contributions	1.91	99.95%
YSR-Congress	Rs 1.911 crores	Subscriptions	0.0007	0.04%
		Other Income	0.0003	0.02%
BPF	Rs 1.863 crores	Donation Received	1.827	98.07%
DYF		Membership fee Received	0.036	1.93%
SDF	D- 0.63	Fees & Subscriptions	0.35	55.56%
SUF	Rs 0.63 crores	Grants/Donation/Contributions	0.28	44.44%
RLD	Rs 0.45 crores	Interest on FDR with Banks	0.24	53.33%





Delitical Deuts	Total Income	Financial Year 2015-16		
Political Party		Top 3 Sources of Income	Amount (Rs in cr)	Share of Income
		Agriculture Income	0.115	25.56%
		Capital Gain & Loss (Net)	0.083	18.44%
		Other Income	0.012	2.67%
		Levi (Central Comm)	0.297	66.00%
JMM	Rs 0.45 crores	Delegate Fee	0.094	20.89%
JIVIIVI	KS 0.45 Crores	Membership Forms	0.04	8.89%
		Other Income	0.019	4.22%
NPF	Rs 0.43 crores	Donations & Contributions	0.43	100.00%
		Interest Received	0.087	59.18%
AIFB	Rs 0.147 crores	Levy & Membership fees (WB Committee, MP's & CC Member)	0.054	36.73%
		Donations from Members	0.005	3.40%
		Other Income	0.001	0.69%
IUML	Rs 0.13 crores	Undi Collection	0.13	100.00%
JVM-P	Rs 0.124 crores	Collection by Issuing Coupon/Sale of Publications	0.122	98.39%
		Interest Received	0.002	1.61%
	Rs 0.09 crores	Donations	0.08	88.89%
JKPDP		Membership Fee	0.009	10.00%
		Intt. On Bank Balance	0.001	1.11%
NPP	Rs 0.07 crores	Grants/Donations/Contributions	0.07	100.00%
		House Rent	0.054	90.00%
AGP	Rs 0.06 crores	Donation & Subscription	0.006	10.00%
AGP		Fixed Deposit Interest	0.00	0.00%
		Other Income	0.00	0.00%
SKM	Rs 0.055 crores	Member Contribution	0.028	50.91%
3I/IVI		Donation	0.027	49.09%
MDC	Do 0 049 arores	Grants/Donations/Contributions	0.044	91.67%
MPC	Rs 0.048 crores	Rent	0.004	8.33%





Dolitical Douby	Total Income	Financial Year 2015-16		
Political Party		Top 3 Sources of Income	Amount (Rs in cr)	Share of Income
		Bank Interest	0	0.00%
		Other Income	0	0.00%
	Rs 0.0364 crores	Active Members Fee	0.014	38.46%
PDA		Members Enrolment Fee	0.0088	24.18%
PDA		Donation From Members	0.0076	20.88%
		Other Income	0.006	16.48%
		Grants/Donations/Contributions	0.014	68.29%
ZNP	Rs 0.0205 crores	Fee & Subscriptions	0.0055	26.83%
ZIVI	N3 0.0203 CIOTES		0.0009	4.39%
		Other Income	0.0001	0.49%
РРА	Rs 0.0172 crores	Donations & Contributions	0.0172	100%
		Other Income	0	

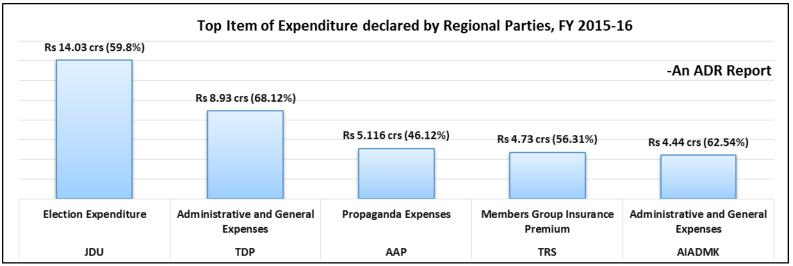
Table: Top 3 sources of income of Regional Parties in their ITR from FY 2015-16

Top 3 items of expenditure of Regional Parties for FY 2015-16

- The most common types of expenditure, on which parties have incurred highest amount are election expenses, administrative and general expenses.
- 18 regional parties or 60% of the total regional parties have incurred more than 80% of their total expenditure on only top two items of expenditure.
- Amongst the top 5 parties, which have reported spending the highest overall amount, JDU spent the maximum, Rs 14.03 cr on Elections, followed by TDP which has spent the highest, Rs 8.93 cr on Administrative and General Expenses. AAP spent Rs 5.116 cr, the highest on Propaganda Expenses.







Graph: Top item of expenditure of Regional Parties for FY 2015-16

Delitical Deuty	Total Expenditure	Financial Year 2015-16		
Political Party		Top 3 Items of Expenditure	Amount (Rs in cr)	% of Expenditure
	Rs 23.46 crores	Election Expenditure	14.03	59.80%
JDU		Administrative & General Expenses	9.14	38.96%
סטנ		Employee Cost	0.24	1.02%
		Other Expenditure	0.05	0.21%
		Administrative and General Expenses	8.93	68.13%
TDD	Do 12 107 oroso	Election Expenditure	2.57	19.61%
TDP	Rs 13.107 crores	Employee Costs	1.31	9.99%
		Other Expenditure	0.297	2.27%
		Propaganda Expenses	5.116	46.12%
AAP	Rs 11.094 crores	Administrative & General Expenses	4.481	40.39%
78		Employee Costs	1.231	11.10%
		Other Expenditure	0.266	2.40%
	Rs 8.40 crores	Members Group Insurance Premium	4.73	56.31%
TRS		Election Expenses	2.705	32.20%
11/2		Annual Day & Plenary Expenses	0.26	3.10%
		Other Expenditure	0.705	8.39%





Dalitical Dawn	Total Francischer	Financial Year 2015-16		
Political Party	Total Expenditure	Top 3 Items of Expenditure	Amount (Rs in cr)	% of Expenditure
AIADMK	Rs 7.096 crores	Administrative and General Expenses	4.44	62.57%
		Family Benevolent Fund Payments and Medical Relief Payments	1.96	27.62%
		Employee Costs	0.31	4.37%
		Other Expenditure	0.386	5.44%
		Party Development Expenses	2.36	34.20%
DAAV	Do C O avenue	Depreciation (as per fixed assets sch)	1.68	24.35%
DMK	Rs 6.9 crores	Office Expenses	1.24	17.97%
		Other Expenditure	1.62	23.48%
		Administrative & General Expenses	3.87	56.79%
D8.41/	Rs 6.814 crores	Election Expenditure	2.26	33.17%
РМК		Employee Costs	0.397	5.83%
		Other Expenditure	0.287	4.21%
	Rs 6.196 crores	Madat	2.007	32.39%
CHC		Administrative and General Expenses	1.40	22.60%
SHS		Election Expenditure	1.26	20.34%
		Other Expenditure	1.529	24.68%
		Travelling & Conveyance	3.895	67.39%
CAD		Film Productions	0.63	10.90%
SAD	Rs 5.78 crores	Salary	0.344	5.95%
		Other Expenditure	0.911	15.76%
		Advertisement & Publicity	3.14	76.21%
DAADK	Rs 4.12 crores	Election Expenses	0.29	7.04%
DMDK		General Council Meeting Expenses	0.16	3.88%
		Other Expenditure	0.53	12.86%
	Rs 3.27 crores	To Election Exp (Advt. on Print/TV/Material etc.)	1.27	38.84%
MNS		Legal & Professional Fees	0.68	20.80%
111143		Conveyance & Travelling	0.22	6.73%
		Other Expenditure	1.10	33.64%





Political Party	Total Evnanditura	Financial Year 2015-16		
Political Party	Total Expenditure	Top 3 Items of Expenditure	Amount (Rs in cr)	% of Expenditure
YSR-Congress	Rs 2.87 crores	Party Programme Expenditure	1.96	68.29%
		Administrative & General Expenses	0.59	20.56%
13N-Collgless	NS 2.07 CIUIES	Employee Cost	0.13	4.53%
		Other Expenditure	0.19	6.62%
		Election Expenditure	2.42	92.02%
IDC	Do 2 C2 avance	Employee Cost	0.11	4.18%
JDS	Rs 2.63 crores	Administrative & General Expenses	0.09	3.42%
		Other Expenditure	0.01	0.38%
		Administrative and General Expenses	1.579	83.99%
n in	Rs 1.88 crores	Employee Costs	0.118	6.28%
BJD		Election Expenditure	0.10	5.32%
		Other Expenditure	0.083	4.41%
	Rs 1.79 crores	Helicopter Hiring Charges	0.97	54.19%
225		Election Expenditure	0.62	34.64%
BPF		Staff Salary	0.07	3.91%
		Other Expenditure	0.13	7.26%
		Election Expenditure	0.67	51.74%
21.5	D- 4 205	Administrative & Other Expenses	0.37	28.57%
RLD	Rs 1.295 crores	Employee Cost	0.19	14.67%
		Other Expenditure	0.065	5.02%
		Rally and Meetings, Publicity	0.32	29.96%
	Rs 1.068 crores	Payment to Candidates	0.29	27.15%
LJP		Helicopter Expenses	0.13	12.17%
		Other Expenditure	0.328	30.71%
		Administrative and General Expenses	0.684	75.25%
SDF	Rs 0.909 crores	Finance Costs, Depreciation and Amortisation Expenses	0.225	24.75%
		Election Expenses	0	0.00%
		Other Expenditure	0	0.00%
AIMIM	Rs 0.67 crores	Election Expenses	0.35	52.24%





Political Party	Total Evnanditura	Financial Year 2015-16		
Political Party	Total Expenditure	Top 3 Items of Expenditure	Amount (Rs in cr)	% of Expenditure
		Chennai Food Relief Expenses (Purchase of Medicines)	0.09	13.43%
		Advertisement Expenses	0.08	11.94%
		Other Expenditure	0.15	22.39%
		Administrative and General Expenses	0.16	35.56%
D/A4 D	Da 0 440 avavas	Election Expenditure	0.1	22.22%
JVM-P	Rs 0.449 crores	Employee Cost	0.09	20%
		Other Expenditure	0.10	22.22%
		Advertisement Expenses	0.197	44.17%
	D 0.446	Rally and Meetings Expenses	0.07	15.70%
JMM	Rs 0.446 crores	Salary & Wages Expenses	0.047	10.54%
		Other Expenditure	0.132	29.60%
	Rs 0.437 crores	Depreciation	0.14	32.04%
NDF		District Offices Maintenance	0.09	20.59%
NPF		Staff Salaries	0.05	11.44%
		Other Expenditure	0.157	35.93%
		Travelling & Conveyance	0.04	20.0%
4150	D 0 20	Remuneration/Honorarium	0.037	18.5%
AIFB	Rs 0.20 crores	Office Rent	0.03	15%
		Other Expenditure	0.09	46.5%
		Establishment	0.086	53.75%
WDDD.	D 046	Depreciation	0.04	25%
JKPDP	Rs 0.16 crores	Office Rent	0.01	6.25%
		Other Expenditure	0.024	15%
		Committee Meeting Expenses	0.095	73.08%
II IN C	D- 0.42	Salary	0.016	12.31%
IUML	Rs 0.13 crores	Travel Expenses	0.0096	7.38%
		Other Expenditure	0.0094	7.23%
NDC	D 0.074 *	Employee Cost	0.05	70.03%
NPP	Rs 0.0714 crores	Administrative and General Expenses	0.009	12.61%





Political Party	Total Expenditure	Financial Year 2015-16		
Political Party		Top 3 Items of Expenditure	Amount (Rs in cr)	% of Expenditure
		Depreciation	0.0085	11.90%
		Other Expenditure	0.0039	5.46%
	Rs 0.06 crores	Salary	0.026	43.33%
AGP		Electricity Charges	0.007	11.67%
AGF	NS 0.00 CIOIES	Meeting Expenses	0.005	8.33%
		Other Expenditure	0.022	36.67%
		House Rent	0.04	72.73%
SKM	Rs 0.055 crores	Foundation day Celebration	0.01	18.18%
SKIVI		Capital Expenditure	0.004	7.27%
		Other Expenditure	0.001	1.82%
	Rs 0.0495 crores	Administrative and General Expenses	0.03	60.73%
MPC		Employee Costs	0.0186	37.65%
IVIPC		Depreciation & amortization Expenses	0.0004	0.81%
		Other Expenditure	0.0005	0.81%
		5 District Office Maintenance	0.021	59.15%
PDA	Rs 0.0355 crores	Office Maintenance Expenditures	0.008	22.54%
PDA		Rent charge of Party head office, Ragailong	0.006	16.90%
		Other Expenditure	0.0005	1.41%
		Salary & Honorarium	0.0067	39.41%
DDA		Travelling & Conveyance Expenses	0.0048	28.24%
PPA	Rs 0.017 crores	Printing & Stationery, Postal Charges	0.0032	18.82%
		Other Expenditure	0.0023	13.53%
	Rs 0.0232 crores	Administrative and General Expenses	0.014	60.61%
ZNP		Employee Costs	0.007	30.30%
		Depreciation & Amortisation Expenses	0.002	8.66%
		Other Expenditure	0.0002	0.43%

Table: Top 3 items of expenditure of Regional Parties in their ITR for FY 2015-16





Recommendations of ADR

- The Supreme Court gave a judgment on September 13, 2013 declaring that no part of a candidate's affidavit should be left blank. Along the same lines, we recommend that the Election Commission India impose rules that no part of the Form 24A submitted by political parties providing details of donations above Rs 20,000 should be left blank.
- Full details of all **donors should be made available for public scrutiny under the RTI**. Some countries where this is done include Bhutan, Nepal, Germany, France, Italy, Brazil, Bulgaria, the US and Japan. In none of these countries is it possible for 75% of the source of funds to be unknown.
- Any party which does not submit its IT returns or donation statement to the ECI on or before the due date, their income should not be tax-exempted and defaulting parties should be derecognized.
- Those parties not following the ICAI guidelines for auditing of reports should be scrutinized by the IT department.
- The Regional political parties must provide all information on their finances under the Right to Information Act. This will only strengthen political parties, elections and democracy.

For more information on the analysis of income from known and unknown sources of National and Regional parties in the past 11 years (between FY 2004-05 and 2014-15); please refer to https://goo.gl/nNSuFA

Disclaimer

Source for the data used in the report are the Audited accounts and Contribution Statements submitted by the political parties to the Income Tax Department and the Election Commission of India. These accessed from www.myneta.info/party can be and http://eci.nic.in/eci main1/PolPar/annualauditreport2016.aspx

While all effort has been made to ensure that the information is in keeping with what is mentioned in the statements submitted by the political parties, in case of discrepancy between information in this report and that given in their statements, the information reported by the political parties should be treated as correct. Association for Democratic Reforms, Regional Election Watch and their volunteers are not responsible or liable for any damage arising directly or indirectly from the publication of this report.

Contact Details

Media and Journalist Helpline +91 80103 94248 Email: adr@adrindia.org Maj. Gen Anil Verma (Retd.) Head – ADR/ NEW +91 11 4165 4200 +91 88264 79910 anilverma@adrindia.org Prof Jagdeep Chhokar IIM Ahmedabad (Retd.) Founder Member– ADR/ NEW +91 99996 20944 jchhokar@gmail.com Prof Trilochan Sastry
IIM Bangalore
Founder Member– ADR/ NEW
+91 94483 53285
trilochans@jimb.ernet.in