Aditya Birla Money



Index

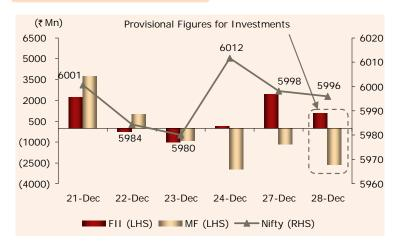
	Page No.		Page No.
 Corporate News 	2	 Board Meetings 	4
Macro Economic News	2	Bulk Deals	5
Derivative Corner	3	 Insider Trades 	5
Event Calendar	4	Volume Shockers	5
Corporate Actions	4		

What they said

"Issues related to prices of onion, milk and egg don't come to us. These are discussed at state marketing committees."

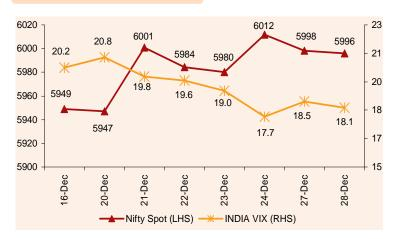
- Sharad Pawar, Food & Agricultural Minister.

Nifty vs Institutional Movement



Source: NSE

Nifty vs India VIX



Source: NSE

Indian Indices	% Change			
	Last Close	1 Day	MTD	YTD
Sensex	20,025	(0.0)	2.6	14.7
Nifty	5,996	(0.0)	2.3	15.3
CNX Midcap	8,647	(0.2)	(2.9)	16.3
CNX IT	7,387	0.3	10.2	27.0
Bankex	11,427	(0.4)	(4.4)	26.6
Auto	9,972	(0.4)	(1.3)	34.1
Metal	17,087	0.2	9.3	(1.8)
FMCG	3,597	0.6	0.4	28.9

Global Indices	% Change				
	Last Close	1 Day	MTD	YTD	
Shanghai	2,733	(1.9)	(3.2)	(16.7)	
Nikkei 225	10,293	(0.4)	3.8	(2.2)	
Straits Times	3,184	1.1	1.6	10.2	
Hang Seng	22,622	(0.3)	(1.1)	4.0	
DJIA	11,576	0.2	5.2	11.0	
S&P 500	1,259	0.1	6.6	12.9	
FTSE	6,009	0.2	8.7	11.0	
Dollar Index	80	(0.1)	(1.1)	3.1	

Live Markets		As on 0730 hours IST			
				Hang	
	Shanghai	Nikkei	SGX Nifty	Seng	
Current Quote	2,729	10,310	6,011	22,754	
% Change	(0.1%)	0.2%	(0.1%)	0.6%	

Volumes	Moving Average (It's bil)			
	1 Day	5 Day	30 Day	
BSE CASH	27	32	42	
NSE CASH	87	103	152	
NSE F&O	950	800	1277	
Institutional Activities (Net)	Sp	ot market		

		т рау	טוואו	עוז
FII	(Rs bn)	1.1	(21.8)	1285.7
MF	(Rs bn)	(2.7)	11.2	(278.3)
Bono	d Market	ı	Historical	Data (%)

	1 Day	1M	1 Yr
10Yr Yield (G-Sec)	7.90	8.06	7.59
		0/ 01	

Currency Market	%Change			
	Last Close	1day	MTD	YTD
INR/USD	45.10	0.3	1.8	3.2
INR/EURO	59.74	(0.3)	0.1	11.5
INR/GBP	69.28	(0.2)	3.1	8.6

Commodities Update			% Change		
	Unit	Close	1 Day	MTD	YTD
Crude Oil(NYME)	\$/Bbl	91	(0.2)	8.6	15.1
Gold (OTC)	\$/Oz	1,404	(0.1)	1.3	28.0
Copper (LME)	\$/MT	9,397	0.5	11.6	28.0
Aluminum (LME)	\$/MT	2,404	(0.8)	6.6	9.4
Sugar (LIFFE)	\$/MT	820	0.0	14.9	43.0
Zinc (LME)	\$/MT	2,308	0.4	9.3	(9.8)

Source: Bloomberg

Money Morning

29 December 2010

Aditya Birla Money



Corporate News/Results Corner

MindTree restructured its wireless product business into design service business at less than estimated cost; positive for short & Medium Term.

MindTree informed that it will incure costs of about \$3.6-3.9 million (around ₹ 162 Mn -175 Mn) related to the restructuring of its wireless business into a design service business. The restructuring costs will be expensed in the financials for the quarter ending Dec quarter and the firm also confirmed that it will not incur any further cost on account of restructuring. However, the company believes that the restructuring costs were significantly less than the original estimates of \$12-14 million (₹ 540 - 630 Mn) that was announced in October 2010. We believe this is a positive development for the company as it will incur less than estimated loss on this product front business.

Punj Lloyd bags civil construction project in Hirco SEZ; factored in the price

Punj Lloyd said it has bagged a contract for construction of two commercial buildings in a township being developed by the Hirco Group at its Special Economic Zone at Panvel, Maharashtra. The contract entails the construction of two commercial buildings and a podium, adding up to a built-up area of about 2 mn square feet and is expected to be completed within 24 months. The first of the two buildings will be completed within 12 months. Financial details of the new order wins were not disclosed. The news is positive in the short term for the company; however the announcement was made during market hours yesterday hence factored in the price.

Gitanjali Gems acquires 90% stake of Italian firm; positive in short to medium term.

Jewellery-maker Gitanjali Gems Ltd said it has acquired 90% stake in Milan-based Glantti Italia from its Dubai-located wholly owned subsidiary Gitanjali Ventures DMCC. The said acquisition has been aimed at growth of the branded jewellery business overseas and gains the designing and branding concepts expertise from Italy. The company did not disclose any financial details of the said acquisition. We believe this news is positive for the company in the short to medium term as this acquisition will help the company to access the overseas markets as well as gain certain expertise in designing and branding skills which can be implemented in local markets.

US firm buys 60% stake in Nitin Cylinders; positive in short to medium term.

US-based Worthington Industries has picked up 60 % stake in Nitin Cylinders, a wholly-owned subsidiary of Nitin Fire Protection Industries, for ~\$21 mn. After the deal, the subsidiary will turn into a joint venture between Nitin Fire and Worthington which is in the business of manufacturing pressure cylinders. The joint venture will help Nitin Cylinders benefit from the global experience and technical capabilities of Worthington group. It will also help the business grow for CNG and industrial cylinders both international and domestic markets. The news is positive for Nitin Fire protection as it will improve the company's cash flows and also boost the company's sales.

Macro Economic and Other News

India may see record food grains output in 2010-11: Agriculture Secretary P K Basu

India may witness record food grains production in the 2010-11 crop year surpassing the previous high of 234.47 mn tonnes seen in 2008-09, due to an increase in the acreage under cultivation in the ongoing rabi season.

Inflation may continue to trouble in 2011: Assocham

Industry chamber Assocham of a view that 2011 may witness continuation of high inflationary pressures a view contrary to the govt. where it expects inflation to slow down to around 6% by March next year.

International News

US Consumer Confidence drop unexpected in December

Consumer confidence in the U.S. unexpectedly dropped in Dec restrained by concern that jobs will remain scarce in 2011. The index fell to 52.5 from an upwardly revised 54.3 in Nov.

China to end small car tax incentives from Jan 1

China's Finance Ministry announced that it will end tax incentives for small cars in 2011. Effective from Jan1, a sales tax of 10% will be imposed on cars with a 1.6 litre engine or less. This will end a relatively lower rate of 7.5% in place this year.

U.S. property values decline more than forecast in S&P/Case-Shiller Index

Home prices dropped more than forecast in Oct, a sign housing will remain a weak link as the U.S. recovery accelerates into the new year. The S&P/Case-Shiller index of property values fell 0.8% from Oct 2009, the biggest YoY decline since Dec 2009.

Source: Economic Times, Business Line, Business Standard, Times of India, DNA Money, Mint, Financial Express, Bloomberg

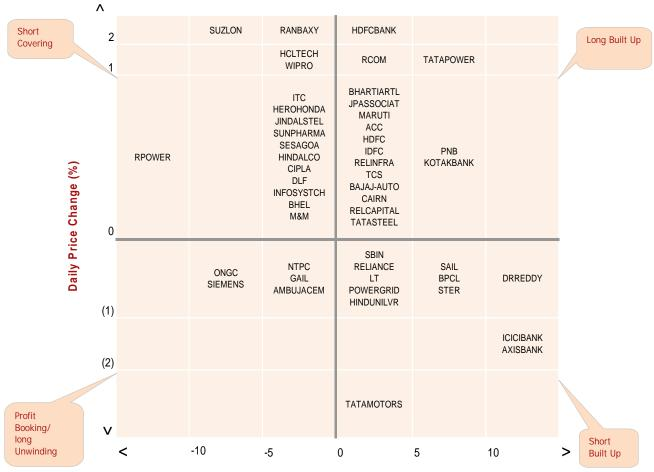
Money Morning

29 December 2010



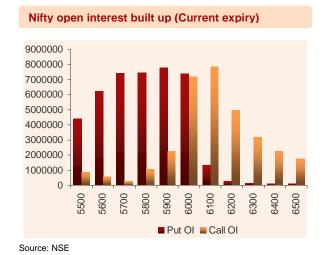


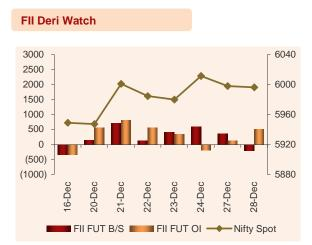
Nifty Grid % Change in OI & Price



Daily % Change in Open Interest* (Futures Current month)

^{*} Summation of three series of future









Event Calendar

Economy	Monday 27 th Dec	Tuesday 28 th Dec	Wednesday 29 th Dec	Thursday 30 th Dec	Friday 31 st Dec
Domestic				Food Articles WPI YoY 18-Dec (Prior 12.13%) Fuel Power Light WPI YoY 18-Dec (Prior 10.74%) Primary Articles WPI YoY 18-Dec (Prior 15.35%)	Current Account Balance 3Q (Prior - \$13.70B)
Global	Japan: Housing Starts (YoY) Nov (Actual 6.8%, Exp 4.9%, Prior 6.4%) Japan: Jobless Rate Nov (Actual 5.1%, Exp 5.1%, Prior 5.1%) Japan: Natl CPI YoY Nov (Actual 0.1%, Exp 0.10%, Prior 0.2%) Japan: Industrial Prod (MoM) Nov P (Actual 1.0%, Exp 0.9%, Prior -2.0%) Japan: Industrial Prod YOY% Nov P (Actual 5.8%, Exp 5.5%, Prior 4.3%) Japan: Retail Trade YoY Nov (Actual 1.3%, Exp 0.40%, Prior -0.2%) Brazil: Trade Balance (FOB) – Weekly 26-Dec (Actual \$2174M, Prior \$330M)	France: GDP (QoQ) 3Q F (Actual 0.3%, Exp 0.4%, Prior 0.4%) France: GDP (YoY) 3Q F (Actual 1.7%, Exp 1.8%, Prior 1.8%) Hong Kong: Exports YoY% Nov (Actual 16.6%, Exp 12.1%, Prior 13.9%) Hong Kong: Imports YoY% Nov (Actual 16.4%, Exp 13.8%, Prior 14.0%) Hong Kong: Trade Balance Nov (Actual -23.5B, Exp -23.0B, Prior -22.3B) US: Consumer Confidence Dec (Actual 52.5, Exp 56.3, Prior 54.3) US: ABC Consumer Confidence 26-Dec (Actual -44, Prior -41)	Euro-Zone M3 s.a. (YoY) Nov (Exp 1.6%, Prior 1.0%) Russia: Weekly CPI (WoW) 27-Dec (Prior 0.3%) Russia: Weekly CPI YTD 27-Dec (Prior 8.4%) UK: BoE Housing Equity Withdrawal 3Q (Exp - £6.0B, Prior -£6.2B) Brazil: Net Debt % GDP Nov (Exp 41.2%, Prior 41.3%) Germany: CPI (MoM) Dec P (Exp 0.9%, Prior 0.1%) Germany: CPI (YoY) Dec P (Exp 1.5%, Prior 1.5%) South Korea: Industrial Prod. (MoM) Nov (Exp 1.60%, Prior -4.20%) South Korea: Industrial Prod. (YoY) Nov (Exp 11.0%, Prior 13.5%) China: HSBC Manuf. PMI Dec (Prior 55.3)	Taiwan : Benchmark Interest Rate (Exp 1.63%, Prior 1.50%) US: Initial Jobless Claims 25-Dec (Exp 415K, Prior 420K) US: Continuing Claims 18-Dec (Exp 4100K, Prior 4064K) US: Chicago Purchasing Manager Dec (Exp 61, Prior 62.5) US: Pending Home Sales MoM Nov (Exp 2.00%, Prior 10.40%) US: Pending Home Sales YoY Nov (Prior -22.40%) South Korea: CPI (MoM) Dec (Exp 0.30%, Prior -0.60%) South Korea: CPI YoY) Dec (Exp 3.20%, Prior 3.30%)	Hong Kong: Money Supply M3 - in HK\$ (YoY) Nov (Prior 14.70%) China: PMI Manuf Dec (Prior 55.2) South Korea: Ext Trade - Export (YoY) Dec (Exp 20.00%, Prior 24.60%) South Korea: Ext Trade - Imports (YoY) Dec (Exp 20.00%, Prior 31.20%)

Source: Bloomberg

Corporate Actions

Ex Date	Company	Purpose
29-Dec	Ahmednagar Forgings Limited	Annual General Meeting And Dividend ₹2/- Per Share
29-Dec	Amtek Auto Limited	Annual General Meeting And Dividend Re.1/- Per Share
29-Dec	Amtek India Limited	Annual General Meeting And Dividend Re.0.40 Per Share
30-Dec	Astra Microwave Products Limited	Bonus 1:2
30-Dec	KEC International Limited	Face Value Split From ₹10/- To ₹2/-
30-Dec	LIC Housing Finance Limited	Face Value Split From ₹10/- To ₹2/-
31-Dec	Selan Exploration Technology Limited	Bonus 1:10

Source: NSE

Board Meetings

Date	Company	Results	Dividend
29-Dec	India Nippon Electricals Limited		✓
30-Dec	Esab India Limited		✓
03-Jan	Garware Offshore Services Limited		✓
11-Jan	Wyeth Limited	✓	
11-Jan	Goa Carbon Limited	✓	
14-Jan	Housing Development Finance Corporation Limited	✓	
18-Jan	Bajaj Finance Limited	✓	

Source: NSE

Aditya Birla Money



Bulk Deal

Company	Acquirer	Qty	Price	Seller	Qty	Price
Asian Hotels (North) Ltd	Radhe Shyam Saraf	395,249	220.0	Whitepin Tie-Up Limited	400,000	220.3
Ravi Kumar Distilleries	Suvudha Securities Pvt Ltd	400,000	80.0	Udaykumar P Shah	147,152	82.1
Balaji Dist	Swiss Finance Corporation (Mauritius) Ltd	880,000	52.4	Vcm Ltd Mauritius	733,875	52.6
Setco Auto	Sneha Harish Sheth	200,000	125.5	Udit Harish Sheth	200,000	125.5
Surana Corp	Shanthilal Surana	175,190	114.5	The Indiaman Mauritius Ltd	173,990	114.5
Bheema Cem	N.A.			Rrr Sikakollu Investments Pvt	316,529	33.3

N.A. = Not Available Source: BSE & NSE

Insiders Trades

Company	Acquirer/Seller	Bought/Sold	Qty
Aurobindo Pharma Ltd	P V Ramprasad Reddy (Chairman)	S	1000000
DLF Ltd	Vipen Jindal	S	1400
GMR Infrastructure Ltd	GMR Holdings Pvt Ltd	В	1000000
GSS America Infotech Ltd	Clearwater Capital Partners Singapore Fund III Pvt Ltd	В	785000
Jayant Mercantile Company Ltd	Laxmidevi Singhania	S	50000
Shrenuj & Company Ltd	Vishal Shreyas Doshi (Group Executive Director)	В	7000
Suryajyoti Spinning Mills Ltd	Suryajyoti Infotech Ltd	S	204020
Zee Learn Ltd	Oppenh. Funds, Inc. as F.I.I. & relevant Sub-Accs	В	10149501
Zen Technologies Ltd	Nagarjunudu Kilaru	В	1000

Source: BSE & Capitaline

Note: The above insiders Trades might include ESOPs conversion.

Price Shockers

Gainers				Losers			
Company	Close price (₹)	Change Price (₹)	Change Price (%)	Company	Close price (₹)	Change Price (₹)	Change Price (%)
Hindustan Oil	223.0	19.3	9.5	Patni Computer	471.8	(14.7)	(3.0)
Bajaj Finserv	472.6	17.5	3.9	Indian Bank	244.6	(6.8)	(2.7)
Hindustan Copp	340.7	9.5	2.9	Godrej Cons	378.8	(10.1)	(2.6)
Torrent Power	273.5	7.1	2.7	Tata Motors	1,267.7	(32.9)	(2.5)
Zee Entert	139.7	3.6	2.6	Coromandel Intl	309.5	(7.9)	(2.5)
Suzlon Energy	52.0	1.3	2.6	Uco Bank	110.7	(2.5)	(2.2)
Essar Oil	137.9	3.4	2.5	Mundra Port	140.9	(3.1)	(2.1)
United Phos	162.4	4.0	2.5	Axis Bank	1,288.9	(27.1)	(2.1)
Ranbaxy Lab	588.7	14.5	2.5	Indian Oil Corp	347.5	(6.8)	(1.9)
United Spirits	1,466.6	36.0	2.5	Bank of India	426.5	(8.2)	(1.9)
Mahindra & Mah Fin	746.0	17.5	2.4	GVK Power	39.9	(8.0)	(1.9)
HDFC Bank	2,257.1	44.7	2.0	Vijaya Bank	96.7	(1.8)	(1.8)
Unitech	63.0	1.3	2.0	IDBI Bank	159.1	(2.9)	(1.8)
Exide Inds	167.8	3.1	1.9	Nagarjuna Constr	138.2	(2.4)	(1.7)
Tata Power	1,334.3	22.9	1.8	Motherson Sumi	182.0	(3.2)	(1.7)

Source: BSE



Aditya Birla Money

Research Team

Vivek Mahajan

Head of Research

022-42333522

vivek.mahajan@adityabirla.com

Fundamental Team			
Avinash Nahata	Head of Fundamental Desk	022-42333459	avinash.nahata@adityabirla.com
Akhil Jain	Metals & Mining	022-42333540	akhil.jain@adityabirla.com
Sunny Agrawal	FMCG/Cement	022-42333458	sunny.agrawal@adityabirla.com
Sumit Jatia	Banking & Finance	022-42333460	sumit.jatia@adityabirla.com
Shreyans Mehta	Construction/Real Estate	022-42333544	shreyans.m@adityabirla.com
Dinesh Kumar	Information Technology/Auto	022-42333531	dinesh.kumar.k@adityabirla.com
Pradeep Parkar	Database/Production	022-42333597	pradeep.parkar@adityabirla.com
O			
Quantitative Team			
Rizwan Khan	Technical and Derivative Strategist	022-42333454	rizwan.khan@adityabirla.com
Jyoti Nangrani	Sr. Technical Analyst	022-42333454	jyoti.nangrani@adityabirla.com
Raghuram	Technical Analyst	022-42333537	raghuram.p@adityabirla.com
Devarajan.S	Derivatives Analyst	022-42333534	devarajan.s@adityabirla.com
Rahul Tendolkar	Derivatives Analyst	022-42333532	rahul.tendolkar@adityabirla.com
Advisory Support			
Lalitha.MR	Advisory Desk – Retail	044-39181903	lalitha.r@adityabirla.com
Indranil Dutta	Advisory Desk – HNI	022-42333494	indranil.dutta@adityabirla.com
Suresh Gardas	Advisory Desk	022-30442101	suresh.gardas@adityabirla.com
Sandeep Pandey	Advisory Desk	022-30442104	sandeep.pandey@adityabirla.com

Money Morning

29 December 2010





Disclaimer:

This document is not for public distribution and is meant solely for the personal information of the authorised recipient. No part of the information must be altered, transmitted, copied, distributed or reproduced in any form to any other person. Persons into whose possession this document may come are required to observe these restrictions. This document is for general information purposes only and does not constitute an investment advice or an offer to sell or solicitation of an offer to buy / sell any security and is not intended for distribution in countries where distribution of such material is subject to any licensing, registration or other legal requirements.

The information , opinion, views contained in this document are as per prevailing conditions and are of the date of appearing on this material only and are subject to change. No reliance may be placed for any purpose whatsoever on the information contained in this document or on its completeness. Neither Aditya Birla Money Limited (ABML) nor any person connected with it accepts any liability or loss arising from the use of this document. The views and opinions expressed herein by the author in the document are his own and do not reflect the views of Aditya Birla Money Limited or any of its associate or group companies. The information set out herein may be subject to updating, completion, revision, verification and amendment and such information may change materially. Past performance is no guarantee and does not indicate or guide to future performance.

Nothing in this document is intended to constitute legal, tax or investment advice, or an opinion regarding the appropriateness of any investment, or a solicitation of any type. The contents in this document are intended for general information purposes only. This document or information mentioned therefore should not form the basis of and should not be relied upon in connection with making any investment. The investment may not be suited to all the categories of investors. The recipients should therefore obtain your own professional, legal, tax and financial advice and assessment of their risk profile and financial condition before considering any decision.

Aditya Birla Money Limited, its associate and group companies, its directors, associates, employees from time to time may have various interests/ positions in any of the securities of the Company(ies) mentioned therein or be engaged in any other transactions involving such securities or otherwise in other securities of the companies / organisation mentioned in the document or may have other potential conflict of interest with respect of any recommendation and / related information and opinions.