

Result Update

July 21, 2010

Container Corporation of India (CONCOR)

Rs 1,405

WHAT'S CHANGED...

PRICE TARGET	Unchanged
EPS (FY11E)	. Changed from Rs 66.3 to Rs 65.3
EPS (FY12E)	. Changed from Rs 73.4 to Rs 75.6
RATING	Unchanged

Yet another subdued performance...

Container Corporation of India (Concor) recorded net sales of Rs 915.9 crore, growth of 0.9% YoY and decline of 3.6% QoQ in Q1FY11. This was below our as well as Street expectations. Exim and domestic volumes registered annual growth of 7.8% and 6%, respectively. However, the company surprised us negatively on the realisation front owing to a fall in lead distances by 8.8% YoY and 5.9% YoY in exim and domestic routes, respectively. Net profit declined by 3.7% YoY to Rs 193.5 crore, mainly on account of a 13% drop in other income. Moreover, Concor has been unable to completely pass on the exim freight rate hike, which was introduced from January 2010.

Outlook

- A revival in export volumes has shifted Concor's focus back to the higher margin exim business. Exim volumes contributed ~79% in Q1FY11 as compared to 76% in the past two quarters. We believe the same trend will continue, going forward
- Considering the sustainable recovery seen in the port's containerised traffic seen in the past three months and sluggish growth of 1.5% registered by Concor's exim volumes in FY10, we believe exim volumes will improve remarkably by ~13% in FY11E
- Exim volumes were flat QoQ while domestic volumes declined by 16.4% QoQ on account of the fall in sponge iron and pig iron volumes arising due to Naxalite issues in Chhattisgarh and Orissa. Therefore, subsuming the gloomy domestic scenario, we expect domestic volumes to remain under pressure in FY11E till there is any further clarity in this regard.

Valuation

Considering the persistent volatility on the volume and realisation front, Concor has lost pace in executing its expansion plans. Concor added two rakes in Q1FY11 against the planned addition of six rakes. Therefore, considering the above-mentioned concerns, we have maintained our **REDUCE** rating on the stock and reiterated our target price of Rs 1276. This discounts FY11E and FY12E EPS by 19.5x and 16.9x, respectively.

(D. O.)	045144	0451445	0451/40	0.451/4.0	0 0 (01 0()	W W (OI O()
(Rs Crore)	Q1FY11	Q1FY11E	Q1FY10	Q4FY10	QoQ (Chg %)	YoY (Chg %)
Net Sales	915.9	998.7	907.4	950.5	-3.6	0.9
EBITDA	247.0	279.6	247.8	220.1	12.2	-0.3
EBITDA Margin (%)	27.0	28.0	27.3	23.2	381 bps	-35 bps
Depreciation	35.2	37.0	31.6	36.5	-3.4	11.5
Interest	0.0	0.0	0.0	0.0	NA	NA
Other Income	35.9	39.0	41.3	38.3	-6.2	-13.0
Reported PAT	193.5	219.4	200.9	172.7	12.0	-3.7
EPS (Rs)	14.9	16.9	15.5	13.3	12.0	-3.7

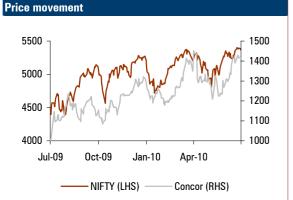
Source: Company, ICICIdirect.com Research

Rating matrix Rating : Reduce Target : Rs 1,276 Target Period : 12 months Potential Upside : -9%

Key Financials				
	FY09	FY10E	FY11E	FY12E
Net Sales	3417.2	3705.7	4000.0	4530.9
EBITDA	931.1	961.6	1052.5	1225.7
Net Profit	791.2	786.7	849.2	982.8

Valuation summary				
	FY09	FY10E	FY11E	FY12E
EPS	60.9	60.5	65.3	75.6
PE (x)	23.1	23.2	21.5	18.6
Target PE (x)	21.0	21.1	19.5	16.9
EV to EBITDA (x)	17.5	16.9	15.5	13.3
Price to book (x)	4.9	4.2	3.7	3.2
RoNW (%)	21.0	18.1	17.0	16.9
RoCE (%)	25.9	22.1	20.8	20.8

Stock data	
Market Capitalization	Rs 18,262.6 Crore
Debt (FY10)	Rs 0 Crore
Cash (FY10)	Rs 1,989.5 Crore
EV	Rs 16,273.1 Crore
52 week H/L (Rs)	1,500 / 964
Equity capital	Rs 130.0 Crore
Face value	Rs 10
MF Holding (%)	24.3
FII Holding (%)	3.3



Analyst's name

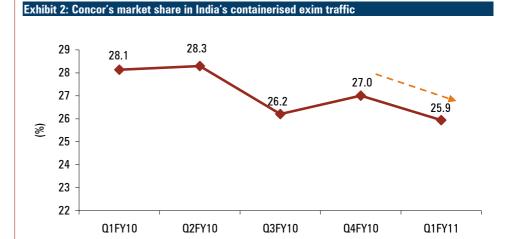
Rajni Ghildiyal rajni.mahadevan@icicisecurities.com



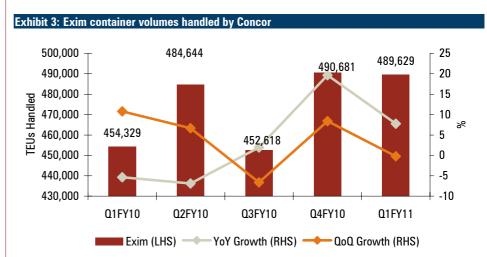
Concor has witnessed a drop in market share on account of lower volumes at JNPT port. Concor enjoys $\sim\!78\%$ market share in JNPT. The respective port constituted $\sim\!50\%$ to the total container traffic in May and June 2010 vis-à-vis $\sim\!57\%$ during the same period last year. The container traffic has now started shifting to Mundra port where Concor has relatively lower market share $\sim 50\%$

The revival in port's export traffic supported Concor's exim volumes to register a growth of 7.8% YoY in Q1FY11. The export-import mismatch has reduced to 46,000 TEUs in Q1FY11 from 95,000 TEUs in Q1FY10. Concor registered higher volumes in Q4FY10 on account of the year-end discount policy adopted by the company. However, a stable QoQ volume growth in Q1FY11 represents a noteworthy recovery in exim volumes

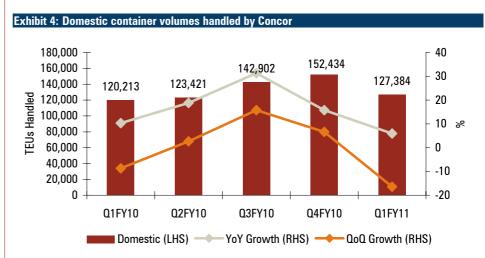
Domestic volumes posted a growth of 6% YoY and decline of 16.4% QoQ. The downturn in domestic volumes was mainly on account of Naxalite issues in the Chhattisgarh and Orissa region. Concor lost volumes of 10,000 TEUs in Q1FY11 in view of this concern. Therefore, we believe domestic volumes will remain under pressure in FY11E till there is any further clarity in this regard



Source: Company, ICICIdirect.com Research



Source: Company, ICICIdirect.com Research



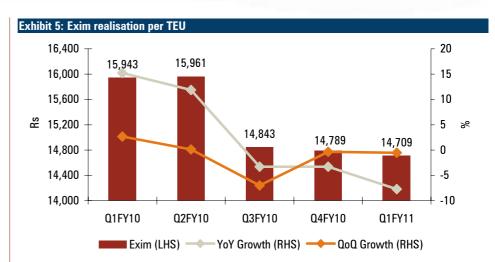
Source: Company, ICICIdirect.com Research



A fall in the dwell time and lead distances have been major reasons for the fall in realisation per TEU in the past few quarters

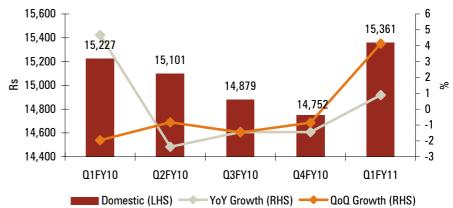
Concor had adopted a volume discount scheme to retain its customers in Q4FY10. Such volume based discounts had pulled down realisations during the same period. However, a 10% hike in domestic freight rates being passed on to customers in Q1FY11 helped Concor to improve the realisation per TEU

A cutback in empty running expenses to 3.8% in Q1FY11 from 4.1% in Q4FY10 and 6.2% in Q1FY10 along with regained focus on higher margin exim traffic has aided Concor to garner a higher profitability margin in Q1FY11



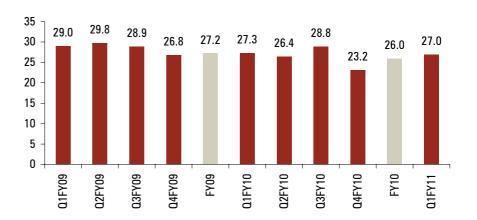
Source: Company, ICICIdirect.com Research

Exhibit 6: Domestic realisation per TEU



Source: Company, ICICIdirect.com Research

Exhibit 7: Trend in EBITDA margin (%)



Source: Company, ICICIdirect.com Research

Private Freight Terminal (PFT) and Special Freight Train Opeartor (SFTO) scheme which in recently introduced by Indian Railways will enable the private container train opeartors to handle and transport other cargo trains like cement and foodgrains (except for coal and iron ore). This is a immense opportunity for container rail opeartors and especially for Concor which is the largest player in this space. However, there is lack of earning visibility from this scheme. Therefore, we have not yet considered any revenue from these new opeartions.



Container Corporation									
of India				Sales (Rs Crore)	EPS (Rs)	PE (x)	EV/EBITDA (x)	RoNW (%)	RoCE (%)
Idirect Code	CONCOR	СМР	1,405 FY10	3,705.7	60.5	21.5	16.9	18.1	22.1
		Target	1,276 FY11E	4,000.0	65.3	18.6	15.3	17.0	20.8
МСар	18,263	% Upside	-9 FY12E	4,530.9	75.6	18.6	12.8	16.9	20.8
Gateway Distriparks				Sales (Rs Crore)	EPS (Rs)	PE (x)	EV/EBITDA (x)	RoNW (%)	RoCE (%)
Idirect Code	GATDIS	СМР	114 FY10E	521.7	7.3	15.5	10.2	12.9	11.3
		Target	129 FY11E	658.7	7.7	13.7	8.6	13.3	13.2
МСар	1,228	% Upside	13 FY12E	725.9	9.2	12.4	7.8	13.6	13.6
Allcargo Global									
Logistics				Sales (Rs Crore)	EPS (Rs)	PE (x)	EV/EBITDA (x)	RoNW (%)	RoCE (%)
Idirect Code	ALLGLO	CMP	171 CY09	1,856.2	12.5	13.7	10.3	13.2	16.2
		Target	207 CY10E	2,511.7	14.3	12.0	8.1	11.8	16.2
MCap	2,134	% Upside	21 CY11E	2,848.8	13.1	13.1	6.2	13.8	18.4
Transport Corporation				C-I (D- C)	FDC (D-)	DE ()	EW/EDITD A ()	D - NIVA/ (0/)	D-CF (0/)
of India				Sales (Rs Crore)	EPS (Rs)	PE (x)	EV/EBITDA (x)	RoNW (%)	RoCE (%)
Idirect Code	TRACOR		136 FY10E	1,451.5	5.9	22.9	11.3	13.3	14.5
		Target	123 FY11E	1,633.3	7.1	19.0	10.3	14.0	14.4
МСар	986	% Upside	-10 FY12E	1,806.6	8.2	16.6	9.0	14.0	14.5
Sanghvi Movers				Sales (Rs Crore)	EPS (Rs)	PE (x)	EV/EBITDA (x)	RoNW (%)	RoCE (%)
Idirect Code	SANMOV	СМР	185 FY10E	331.5	20.9	8.9	5.0	19.1	19.4
		Target	192 FY11E	393.5	21.4	8.7	4.9	16.7	17.0
MCap	812	% Upside	4 FY12E	437.0	24.6	7.5	4.0	16.5	17.4

Source: Company, ICICIdirect.com Research



RATING RATIONALE

ICICIdirect.com endeavours to provide objective opinions and recommendations. ICICIdirect.com assigns ratings to its stocks according to their notional target price vs. current market price and then categorises them as Strong Buy, Buy, Add, Reduce, and Sell. The performance horizon is two years unless specified and the notional target price is defined as the analysts' valuation for a stock.

Strong Buy: 20% or more; Buy: Between 10% and 20%;

Add: Up to 10%; Reduce: Up to -10% Sell: -10% or more;

Pankaj Pandey

Head - Research

pankaj.pandey@icicisecurities.com

ICICIdirect.com Research Desk, ICICI Securities Limited, 7th Floor, Akruti Centre Point, MIDC Main Road, Marol Naka, Andheri (East) Mumbai – 400 093

research@icicidirect.com

ANALYST CERTIFICATION

We /l, Rajni Ghildiyal MBA research analysts, authors and the names subscribed to this report, hereby certify that all of the views expressed in this research report accurately reflect our personal views about any and all of the subject issuer(s) or securities. We also certify that no part of our compensation was, is, or will be directly or indirectly related to the specific recommendation(s) or view(s) in this report. Analysts aren't registered as research analysts by FINRA and might not be an associated person of the ICICI Securities Inc.

Disclosures:

ICICI Securities Limited (ICICI Securities) and its affiliates are a full-service, integrated investment banking, investment management and brokerage and financing group. We along with affiliates are leading underwriter of securities and participate in virtually all securities trading markets in India. We and our affiliates have investment banking and other business relationship with a significant percentage of companies covered by our Investment Research Department. Our research professionals provide important input into our investment banking and other business selection processes. ICICI Securities generally prohibits its analysts, persons reporting to analysts and their dependent family members from maintaining a financial interest in the securities or derivatives of any companies that the analysts cover.

The information and opinions in this report have been prepared by ICICI Securities and are subject to change without any notice. The report and information contained herein is strictly confidential and meant solely for the selected recipient and may not be altered in any way, transmitted to, copied or distributed, in part or in whole, to any other person or to the media or reproduced in any form, without prior written consent of ICICI Securities. While we would endeavour to update the information herein on reasonable basis, ICICI Securities and affiliates") are under no obligation to update or keep the information current. Also, there may be regulatory, compliance or other reasons that may prevent ICICI Securities from doing so. Non-rated securities indicate that rating on a particular security has been suspended temporarily and such suspension is in compliance with applicable regulations and/or ICICI Securities policies, in circumstances where ICICI Securities is acting in an advisory capacity to this company, or in certain other circumstances.

This report is based on information obtained from public sources and sources believed to be reliable, but no independent verification has been made nor is its accuracy or completeness guaranteed. This report and information herein is solely for informational purpose and may not be used or considered as an offer document or solicitation of offer to buy or sell or subscribe for securities financial instruments. Though disseminated to all the customers simultaneously, not all customers may receive this report at the same time. ICICI Securities will not treat recipients as customers by virtue of their receiving this report. Nothing in this report constitutes investment, legal, accounting and tax advice or a representation that any investment or strategy is suitable or appropriate to your specific circumstances. The securities discussed and opinions expressed in this report may not be suitable for all investors, who must make their own investment decisions, based on their own investment objectives, financial positions and needs of specific recipient. This may not be taken in substitution for the exercise of independent judgment by any recipient. The recipient should independently evaluate the investment risks. The value and return of investment may vary because of changes in interest rates, foreign exchange rates or any other reason. ICICI Securities and affiliates accept no liabilities for any loss or damage of any kind arising out of the use of this report. Past performance is not necessarily a guide to future performance. Investors are advised to see Risk Disclosure Document to understand the risks associated before investing in the securities markets. Actual results may differ materially from those set forth in projections. Forward-looking statements are not predictions and may be subject to change without notice.

ICICI Securities and its affiliates might have managed or co-managed a public offering for the subject company in the preceding twelve months. ICICI Securities and affiliates might have received compensation from the companies mentioned in the report during the period preceding twelve months from the date of this report for services in respect of public offerings, corporate finance, investment banking or other advisory services in a merger or specific transaction. ICICI Securities and affiliates expect to receive compensation from the companies mentioned in the report within a period of three months following the date of publication of the research report for services in respect of public offerings, corporate finance, investment banking or other advisory services in a merger or specific transaction. It is confirmed that Rajni Ghildiyal MBA research analysts and the authors of this report have not received any compensation from the companies mentioned in the report in the preceding twelve months. Our research professionals are paid in part based on the profitability of ICICI Securities, which include earnings from Investment Banking and other business.

ICICI Securities or its subsidiaries collectively do not own 1% or more of the equity securities of the Company mentioned in the report as of the last day of the month preceding the publication of the research report.

It is confirmed that Rajni Ghildiyal MBA research analysts and the authors of this report or any of their family members does not serve as an officer, director or advisory board member of the companies mentioned in the report.

ICICI Securities may have issued other reports that are inconsistent with and reach different conclusion from the information presented in this report. ICICI Securities and affiliates may act upon or make use of information contained in the report prior to the publication thereof.

This report is not directed or intended for distribution to, or use by, any person or entity who is a citizen or resident of or located in any locality, state, country or other jurisdiction, where such distribution, publication, availability or use would be contrary to law, regulation or which would subject ICICI Securities and affiliates to any registration or licensing requirement within such jurisdiction. The securities described herein may or may not be eligible for sale in all jurisdictions or to certain category of investors. Persons in whose possession this document may come are required to inform themselves of and to observe such restriction.