

<u>Aftek</u>

Code: AFTINF

CMP: 17.85

Comment: Trading at 11% level to major

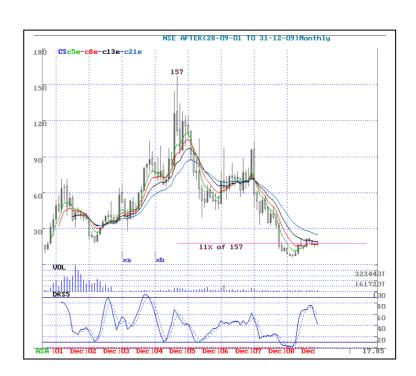
high of 157.

Action: Buy above 17

Reco. Date: Jan 04, 2010

Stop-loss: 15

Targets: 22 / higher



Piramal Life Sciences

Code: PIRLIF

CMP: 86.10

Comment: Trading near 11% level to all-

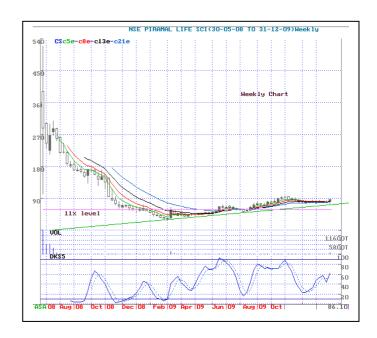
time high.

Action: Buy above 84

Reco. Date: Jan 04, 2010

Stop-loss: 77.5

Targets: 98 / higher





Prajay Engg. Syn.

Code: PRAENG

CMP: 30.05

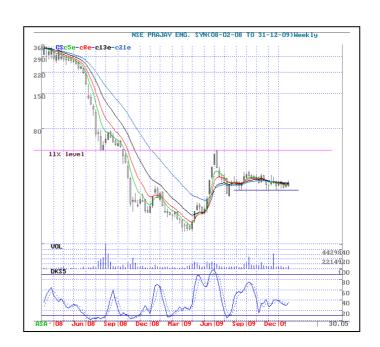
Comment: Trading below 11% level to all-time high, holding 5-month lows.

Action: Buy above 29

Reco. Date: Jan 04, 2010

Stop-loss: 26

Targets: 35 / higher



| <u>Counter</u> | <u>Action</u> | Targets | <u>Comments</u> | Return opportunity |
|----------------|-----------------|----------------|------------------------|--------------------|
| Alchemist | Buy above 123 | 125.50/140/+ | Gained: 123 to 136.50 | 11.0% |
| | | | Position squared off | |
| H.T. Media | Buy above 135 | 137/144/+ | Gained: 135 to 153.70 | 13.9% |
| | | | Position squared off | |
| Zee News | Buy above 52.25 | 54/64/+ | Gained: 52.25 to 62.20 | 19.0% |
| | | | Position squared off | |

NOTES:

- The Sell below / above price is a key technical level which decides the trend for the month.
- Once the call is initiated, an appropriate Stop Loss trigger should be put for the trade.
- Once into the position, put trailing stops to preserve your profits.
- The strategies are valid for about a month beginning the date mentioned at the top.
- Positions may be squared off by the end of the month.
- Chart shows 100 months on NSE, with 5/8/13/21 period EMAs, volumes & 5-day Slow Stochastics.

DISCLAIMER: The report and information contained herein is strictly confidential and meant solely for the selected recipient and may not be altered in any way, transmitted to, copied or distributed, in part or in whole, to any other person or to the media or reproduced in any form, without prior written consent of ICICI Securities Limited. "The author of the report does not hold any investment/open position in any of the companies mentioned in this report. ICICI Securities Services Ltd (I-Sec) may be holding a small number of shares/ an open position in the above referred companies as on the date of release of this report." This report is based on information obtained from public sources and sources believed to be reliable, but no independent verification has been made nor is its accuracy or completeness guaranteed. This report and information herein is solely for informational purpose and may not be used or considered as an offer document or solicitation of offer to buy or sell or subscribe for securities or other financial instruments. Nothing in this report constitutes investment, legal, accounting and tax advice or a representation that any investment or strategy is suitable or appropriate to your specific circumstances. The securities discussed and opinions expressed in this report may not be suitable for all investors, who must make their own investment decisions, based on their own investment objectives, financial positions and needs of specific recipient. This may not be taken in substitution for the exercise of independent judgement by any recipient. The recipient should independently evaluate the investment risks. ICICI Securities Ltd and affiliates accept no liabilities for any loss or damage of any kind arising out of the use of this report. Past performance is not necessarily a guide to future performance. Actual results may differ materially from those set forth in projections. ICICI Securities Ltd may have issued other reports that are inconsistent with and reach different conclusion from the inf