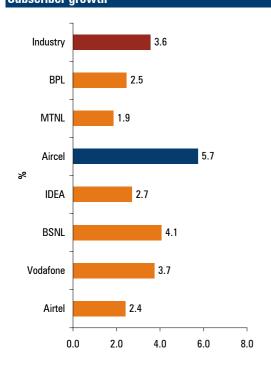
Tele-tracker



April 19, 2010

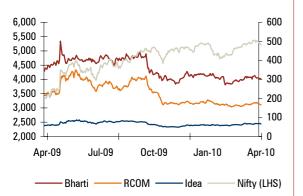
Price performanc	е			
	1M	3M	6M	12M
Bharti Airtel	3.3	-7.0	-9.0	-4.0
RCOM	5.1	-27.9	-22.4	-11.9
Idea	7.9	6.4	27.6	13.2
Tata Tele	1.7	-26.9	-4.8	-18.2

Subscriber growth



Source: COAI, ICICIdirect.com Research *Ex-Reliance Telecom and TTSL

Price movement (Stock vs. Nifty



Analyst's name

Karan Mittal

karan.mittal@icicisecurities.com

Naval Seth

naval.seth@icicisecurities.com

Vodafone going strong...

The GSM subscriber addition in March 2010 at 13.9 million was higher than the last month's addition of 13.0 million (ex-RCom and TTSL). The monthly additions are still higher than the last seven months average of 11.2 million subscribers. The subscriber growth was led by C and B circles, which have grown (MoM) by 4.5% and 3.8%, respectively. Vodafone led the addition in March 2010 by adding 3.6 million subscribers, highest subscribers among telcos, in the second consecutive month. Bharti added 3.0 million subscribers higher than its seven months average of 2.8 million. Idea's net adds stood at 1.7, lower than last month's net adds of 2.2 million as in February 2010. Aircel's net adds were at 2.0 million subscribers vs. 1.8 million in February 2010.

Airtel – Strong net adds

Airtel's net adds for March 2010 stood at 3.0 million vs. 2.9 million in the last month, highest ever net adds by the company. With this, total subscriber base at the end of March 2010 stands at 127.6 million. Share in net adds for the company declined to 23.2% as compared to 24.7% in the last month. Subscriber market share of Airtel was down to 31.5% in March 2010 vs. 31.8% in February 2010.

■ Idea – Net adds slip

Idea's net adds stood slightly lower than last month's subscriber addition. Its net adds stood at 1.7 million subscribers vs. 2.3 million in the last month. Net adds for the month were lower than its last seven months average of 1.8 million subscribers. Net additions in Bihar, Gujarat and West Bengal, dragged down the total net adds for March 2010. Share in net adds for Idea declined to 13.0% vs. 19.1% in February 2010.

Vodafone – Impressive performance

Vodafone added its highest ever net adds during March 2010. Its net adds stood at 3.6 million subscribers, highest among all telcos. Net additions grew 17.6% MoM. Subscriber addition was higher than last seven months average of 2.6 million subscribers. The share in total net adds stood at 28.0%, improving from 26.2% in the last month. Improvement in net adds can be attributed to strong performance in Gujarat, Andhra Pradesh, Haryana and Rajasthan.

Others

Aircel continued it steady growth and added 2.0 million subscribers, higher than last month's addition of 1.8 million subscribers. BSNL's net adds improved 60.2% MoM. It added 2.5 million vs. 1.5 million subscribers in the last month. Major additions for BSNL came from Rajasthan, AP, MP and Kolkata. Uninor added 0.7 million vs. 1.0 million in February '10 while S-Tel added 0.3 million subscribers against 0.2 million in the last month.

Exhibit 1: Performance Highlights											
			EPS (Rs)				P/E (x)		EV/EBITDA (x)		
	CMP	TP	FY09	FY10E	FY11	FY09	FY10E	FY11E	FY09	FY10E	FY11E
Airtel	305	388	22.3	23.6	24.0	13.7	12.9	12.7	8.1	7.4	6.4
RCOM	169	165	29.3	19.8	16.2	5.8	8.6	10.4	7.3	8.3	7.4
ldea	67	61	2.8	2.5	2.9	23.7	27.2	23.0	9.1	7.9	7.0
TTML	24	20	(0.9)	(1.9)	(2.3)	(26.4)	(12.2)	(10.1)	16.0	15.5	14.7

Source: Company, ICICIdirect.com Research



Total GSM net adds for March 2010 stood at 13.9 million, higher than net adds in the last month. The total GSM subscriber base stood at 405.5 million (Ex-Rcom and TTSL)

Vodafone added 3.6 million subscribers, highest among all telecom companies(telcos). Airtel added 3.0 million subscribers. BSNL reported net adds of 2.5 million subscribers, growing 60.2% MoM

The B Circle added 5.8 million subscribers improving 6.0% MoM followed by Circle A, which added 4.6 million subscribers, growing 24.3% MoM

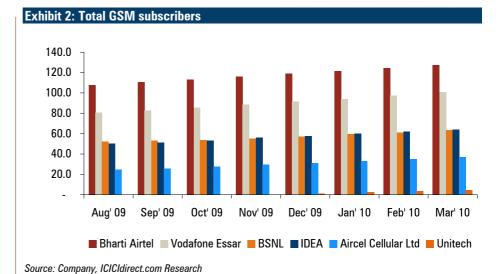
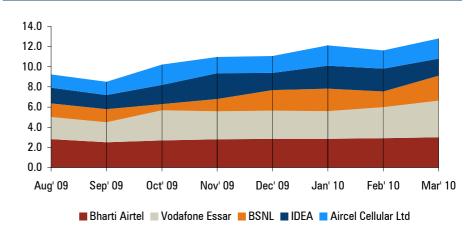
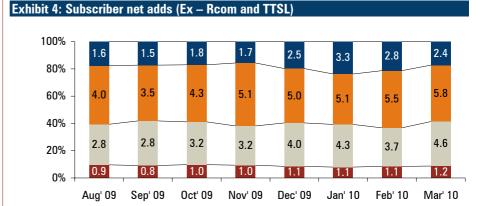


Exhibit 3: Subscriber net adds (Ex – Rcom and TTSL)



Source: Company, ICICIdirect.com Research

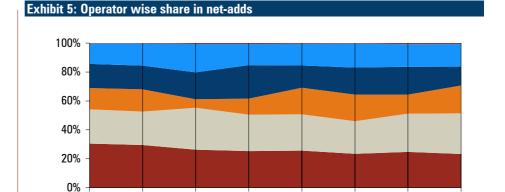


■ Metro ■ A' Circle ■ B' Circle ■ C' Circle

Source: Company, ICICIdirect.com Research



Share in net adds improved to 28.0% and 19.2% for Vodafone and BSNL against last month's share of 26.2% and 13.2%, respectively, However, the share for Bharti and IDEA declined to 23.2% and 13.0% in March '10 vs. 24.7% and 19.1% in February '10, respectively



■ Bharti Airtel ■ Vodafone Essar ■ BSNL ■ IDEA ■ Aircel Cellular Ltd ■ MTNL

Dec' 09

Jan' 10

Feb' 10

Mar 10

Nov' 09

Source: Company, ICICIdirect.com Research

Sep' 09

Oct' 09

Aug' 09

Exhibit 6: Operator wise net-adds										
Subscribers-net adds	Aug' 09	Sep' 09	Oct' 09	Nov' 09	Dec' 09	Jan' 10	Feb' 10	Mar' 10		
Bharti Airtel	2.8	2.5	2.7	2.8	2.9	2.9	2.9	3.0		
Vodafone Essar	2.2	2.0	3.0	2.8	2.8	2.7	3.1	3.6		
BSNL	1.4	1.3	0.6	1.2	2.0	2.2	1.5	2.5		
IDEA	1.5	1.4	1.9	2.6	1.7	2.3	2.3	1.7		
Aircel Cellular Ltd	1.3	1.3	2.0	1.6	1.7	2.0	1.8	2.0		
Reliance Telecom	0.4	0.4	0.4	1.2	(15.8)	-	-	-		
Unitech	-	-	-	-	1.2	1.3	1.0	0.7		
SWAN	-	-	-	-	-	0.1	0.0	0.0		
Total	9.3	8.6	10.3	11.1	12.5	13.9	13.0	13.9		

Source: Company, ICICIdirect.com Research

Exhibit 7: Subscriber market share									
Share in net adds	Aug' 09	Sep' 09	Oct' 09	Nov' 09	Dec' 09	Jan' 10	Feb' 10	Mar' 10	
Bharti Airtel	33.5	33.4	33.2	32.9	32.6	32.1	31.8	31.5	
Vodafone Essar	25.1	25.0	25.2	25.2	25.1	24.9	24.8	24.9	
BSNL	16.2	16.1	15.8	15.7	15.7	15.7	15.6	15.7	
IDEA	15.5	15.6	15.6	15.9	15.8	15.8	15.9	15.7	
Aircel Cellular Ltd	7.6	7.8	8.1	8.3	8.5	8.7	8.9	9.1	
Reliance Telecom	4.3	4.3	4.3	4.5	-	-	-		
Others*	2.1	2.1	2.0	2.0	2.3	2.7	3.0	3.2	
Total	100.0	100.0	100.0	100.0	100.0	100.0	100.0	100.0	

Source: Company, ICICIdirect.com Research

Exhibit 8: Circle-wise subscribers									
Circle	Aug' 09	Sep' 09	Oct' 09	Nov' 09	Dec' 09	Jan' 10	Feb' 10	Mar' 10	
Metro	44.3	45.1	46.1	47.2	48.2	49.3	50.5	51.7	
A' Circle	116.1	118.9	122.2	125.4	129.4	133.7	137.4	141.9	
B' Circle	121.5	125.0	129.3	134.5	139.4	144.6	150.0	155.8	
C' Circle	40.2	41.7	43.4	45.2	47.7	51.0	53.7	56.1	
Total	322.2	330.8	341.1	352.2	364.7	378.6	391.6	405.5	

Source: Company, ICICIdirect.com Research



Recent events

3G Auction

By the seventh day of the 3G spectrum auction, the bid for all-India licence has seen a huge jump of 63% to Rs 5,710.36 crore over the base price, taking the total minimum revenue to Rs 22,841.44 crore.

Till now Delhi has emerged as the most valuable circle at a bid value of Rs 626.37 crore followed by the Mumbai circle at Rs 598.59 crore. Tamil Nadu logged in the third highest bid price of Rs 549.24 crore, followed by Gujarat that experienced negative demand at Rs 533.40 crore.

Himachal Pradesh, Bihar, Orissa, Assam, Northeast and Jammu & Kashmir continue to see negative demand at Rs 30 crore bid levels, except Bihar and North East where it was Rs 32.44 crore and Rs 30.30 crore, respectively.

Cell companies may get up to 8 MHz of 2G spectrum free

The telecom regulator may rule that mobile phone companies are entitled to have up to 8 MHz of 2G wireless spectrum without any additional payment. With an assured 8 MHz of 2G spectrum at no additional cost, mobile phone companies such as Bharti Airtel, Vodafone Essar, Idea Cellular, Aircel, Reliance Communications or Tata DoCoMo are set to benefit immensely.

The 8 MHz threshold may also apply to new entrants like Loop, Etisalat, Datacom and Uninor that were given telecom license in early 2008. These new players hold 4.4 MHz of 2G airwaves that came with the licence.

BSNL workers on indefinite strike from April 20

About 300,000 of BSNL's employees will go on an indefinite strike protesting the state-run firm's disinvestment plan. The employee unions are against the BSNL management's decision to accept the Sam Pitroda committee report, which has recommended a 30% divestment in the company and voluntary retirement for 100,000 employees.

Government may compensate BSNL for 3G, wireless broadband outgo

The Centre may refund a significant portion of what BSNL will pay for both 3G and broadband wireless spectrum in a bid to stabilise the financials of the state-owned telco. If the refund option is unviable, the government may examine the possibility of permitting BSNL to defer payment for these airwaves until the telco completes its restructuring process. This will give BSNL a 24-month window to pay for the airwaves, unlike private operators which have only have a 10-day period to cough up the bid amount.

India plans 4G mobile sale

India plans to hold an auction of ultra-high-speed fourth-generation (4G) mobile phone spectrum soon after completion of the 3G spectrum. The sale process for 4G, which will provide high-speed internet connections, according to Telecom Minister A Raja will begin as soon as operators roll out their 3G networks this year.



RATING RATIONALE

ICICIdirect.com endeavours to provide objective opinions and recommendations. ICICIdirect.com assigns ratings to its stocks according to their notional target price vs. current market price and then categorises them as Strong Buy, Buy, Add, Reduce and Sell. The performance horizon is two years unless specified and the notional target price is defined as the analysts' valuation for a stock.

Strong Buy: 20% or more; Buy: Between 10% and 20%;

Add: Up to 10%; Reduce: Up to -10% Sell: -10% or more;

Pankaj Pandey Head – Research

pankaj.pandey@icicisecurities.com

ICICIdirect.com Research Desk, ICICI Securities Limited, 7th Floor, Akruti Centre Point, MIDC Main Road, Marol Naka Andheri (East) Mumbai – 400 093

research@icicidirect.com

ANALYST CERTIFICATION

We /I, Karan Mittal MBA Naval Seth MBA research analysts, authors and the names subscribed to this report, hereby certify that all of the views expressed in this research report accurately reflect our personal views about any and all of the subject issuer(s) or securities. We also certify that no part of our compensation was, is, or will be directly or indirectly related to the specific recommendation(s) or view(s) in this report. Analysts aren't registered as research analysts by FINRA and might not be an associated person of the ICICI Securities Inc.

Disclosures:

ICICI Securities Limited (ICICI Securities) and its affiliates are a full-service, integrated investment banking, investment management and brokerage and financing group. We along with affiliates are leading underwriter of securities and participate in virtually all securities trading markets in India. We and our affiliates have investment banking and other business relationship with a significant percentage of companies covered by our Investment Research Department. Our research professionals provide important input into our investment banking and other business selection processes. ICICI Securities generally prohibits its analysts, persons reporting to analysts and their dependent family members from maintaining a financial interest in the securities or derivatives of any companies that the analysts cover.

The information and opinions in this report have been prepared by ICICI Securities and are subject to change without any notice. The report and information contained herein is strictly confidential and meant solely for the selected recipient and may not be altered in any way, transmitted to, copied or distributed, in part or in whole, to any other person or to the media or reproduced in any form, without prior written consent of ICICI Securities. While we would endeavour to update the information herein on reasonable basis, ICICI Securities, its subsidiaries and associated companies, their directors and employees ("ICICI Securities and affiliates") are under no obligation to update or keep the information current. Also, there may be regulatory, compliance or other reasons that may prevent ICICI Securities from doing so. Non-rated securities indicate that rating on a particular security has been suspended temporarily and such suspension is in compliance with applicable regulations and/or ICICI Securities policies, in circumstances where ICICI Securities is acting in an advisory capacity to this company, or in certain other circumstances.

This report is based on information obtained from public sources and sources believed to be reliable, but no independent verification has been made nor is its accuracy or completeness guaranteed. This report and information herein is solely for informational purpose and may not be used or considered as an offer document or solicitation of offer to buy or sell or subscribe for securities or other financial instruments. Though disseminated to all the customers simultaneously, not all customers may receive this report at the same time. CICI Securities will not treat recipients as customers by virtue of their receiving this report. Nothing in this report constitutes investment, legal, accounting and tax advice or a representation that any investment or strategy is suitable or appropriate to your specific circumstances. The securities discussed and opinions expressed in this report may not be suitable for all investors, who must make their own investment decisions, based on their own investment objectives, financial positions and needs of specific recipient. This may not be taken in substitution for the exercise of independent judgment by any recipient. The recipient should independently evaluate the investment risks. The value and return of investment may vary because of changes in interest rates, foreign exchange rates or any other reason. ICICI Securities and affiliates accept no liabilities for any loss or damage of any kind arising out of the use of this report. Past performance is not necessarily a guide to future performance. Investors are advised to see Risk Disclosure Document to understand the risks associated before investing in the securities markets. Actual results may differ materially from those set forth in projections. Forward-looking statements are not predictions and may be subject to change without notice.

ICICI Securities and its affiliates might have managed or co-managed a public offering for the subject company in the preceding twelve months. ICICI Securities and affiliates might have received compensation from the companies mentioned in the report during the period preceding twelve months from the date of this report for services in respect of public offerings, corporate finance, investment banking or other advisory services in a merger or specific transaction. ICICI Securities and affiliates expect to receive compensation from the companies mentioned in the report within a period of three months following the date of publication of the research report for services in respect of public offerings, corporate finance, investment banking or other advisory services in a merger or specific transaction. It is confirmed that *Karan Mittal MBA Naval Seth MBA* research analysts and the authors of this report have not received any compensation from the companies mentioned in the report in the preceding twelve months. Our research professionals are paid in part based on the profitability of ICICI Securities, which include earnings from Investment Banking and other business.

ICICI Securities or its subsidiaries collectively do not own 1% or more of the equity securities of the Company mentioned in the report as of the last day of the month preceding the publication of the research report.

It is confirmed that Karan Mittal MBA Naval Seth MBA research analysts and the authors of this report or any of their family members does not serve as an officer, director or advisory board member of the companies mentioned in the report.

ICICI Securities may have issued other reports that are inconsistent with and reach different conclusion from the information presented in this report. ICICI Securities and affiliates may act upon or make use of information contained in the report prior to the publication thereof.

This report is not directed or intended for distribution to, or use by, any person or entity who is a citizen or resident of or located in any locality, state, country or other jurisdiction, where such distribution, publication, availability or use would be contrary to law, regulation or which would subject ICICI Securities and affiliates to any registration or licensing requirement within such jurisdiction. The securities described herein may or may not be eligible for sale in all jurisdictions or to certain category of investors. Persons in whose possession this document may come are required to inform themselves of and to observe such restriction.

ICICI Securities Limited has been mandated to act as one of the Book Running Lead Managers to manage the IPO of the subsidiary of Reliance Communication Limited, viz., Reliance Infratel Limited. This report is prepared on the basis of publicly available information.