



background

- In a major move The Cabinet Committee on Political Affairs (CCPA) decided to increase diesel prices by Rs. 5/Ltr excluding VAT effective from midnight of 13th/14th September 2012. Along with diesel, the committee also decided to put a cap on number of subsidised cooking gas cylinder for domestic use.
- Domestic LPG users will now get a maximum 6 cylinders (14.2kg/cylinder) per year at subsidised rate. For using more than 6 cylinders, users have to pay at market driven prices.
- After this hike, the effective retail price of diesel in Delhi will increase to ~Rs. 47.06/Ltr from Rs. 41.32/Ltr.
- As per our estimation, total under recoveries on sale of diesel would be reduced by Rs. 16734
 Crore from Rs. 131155 Crore to Rs. 114421 Crore in FY 2013. Likewise under recoveries on LPG would be reduced by Rs. 6700 Crore to Rs. 27827 Crore in FY 2013.
- Under recoveries on sale of diesel and LPG in FY 2012 was Rs. 111189 Crore. So post hike also, under recovery would be Rs. 33000 Crore higher in FY 2013 compared to FY 2012. So overall effect on fiscal deficit is not very significant.
- The government is facing stiff protest over this move. Along with opponent, Congress's allies are also against this decision.
- We won't be surprised if the government takes partial rollback decision on diesel and LPG.

Under recoveries - diesel

FY 12 Diesel Consumption (MT)	64.74	Avg. Monthly Consumption (MT)	6.03
FY 12 Under Recoveries on Selling Diesel (Rs Cr)	81192	Period Left in FY 13 (Months)	6.65
Apr-Jul FY 13 Diesel Consumption MT	24.12	Exp Consumption in rest of FY 13 (MT)	40.09
FY 13 Diesel Consumption (MT) - Expectation	72.35	Exp Consumption in rest of FY 13 (Mn Ltr)	47811
Apr-Jun FY 13 Under Recoveries on Selling Diesel (Rs Cr)	29042	Exp Under recoveries without hike (Rs Cr)	81552
Expected Under Recoveries Till Sep 13, FY 13	22750	Exp Under recoveries after hike (Rs Cr)	64818
Expected Under Recoveries from Sep 14 to Mar 31, FY 13	64818		
Total Under Recoveries - on sale of Diesel (Rs Cr)	116610		
Total Under Recoveries - on sale of Diesel - without hike (Rs Cr)	133343		
Savings (Rs Cr)	16734		

Assumption/Consideration: INR/USD – 55.52 for rest of the period. Arab Gulf of Gasoline prices - \$134.84/bbl for rest of the year. Any change will have impact on under recoveries. Conversion factor: 1 ton of Diesel = 7.5 barrels, 1 barrels = 159 liters.

Diesel consumption for rest of the year in FY 13 – based on historical trend. Source: PPAC/SFSL Research

Price build up - diesel

		Unit	Before Hike	After Hike
1	FOB Prices at Arab Gulf of Gasoli (Diesel) - BS III equivalent	\$/bbl	134.84	134.84
2	Add: Ocean Freight from AG to Indian Ports	\$/bbl	1.65	1.65
3	C&F (Cost & Freight) Prices	\$/bbl	136.49	136.49
	Currency	INR/USD	55.52	55.52
	C&F (Cost & Freight) Prices	Rs/Ltr	47.66	47.66
4	Import Charges (Insurance/Ocean Loss/LC Charge/Port Dues)	Rs/Ltr	0.44	0.44
5	Custom Duites (2.5%+3% Education Cess)	Rs/Ltr	1.23	1.23
6	Import Parity Prices - IPP	Rs/Ltr	49.33	49.33
7	Export Parity Price (Here FOB of Diesel - Srl 1) - EPP	Rs/Ltr	47.08	47.08
8	Trade parity Price (80% IPP+20% EPP)	Rs/Ltr	48.88	48.88
9	Refinery Transfer Price (RTP) - For BS III	Rs/Ltr	48.88	48.88
	(Prices paid by OMC to refineries)			0.00
10	Premium Recover for BS IV over BS III	Rs/Ltr	0.04	0.04
11	Inland Freight & Delivery Charge	Rs/Ltr	0.77	0.77
12	Marketing Cost to OMC	Rs/Ltr	0.67	0.67
13	Marketing Margin to OMC	Rs/Ltr	0.730	0.73
14	Total Desired Price	Rs/Ltr	51.09	51.09
	Before Excise duty, VAT and Dealer Commission			
15	Under-recovery to Oil Marketing Companies	Rs/Ltr	17.06	13.56
16	Price Charged to Dealers (Depot Price)		34.03	37.53
	Excluding Excise Duty & VAT			
17	Add: Specific Excise Duty @ Rs. 2.06/L	Rs/Ltr	2.06	3.56*
	(Rs 2.00/L+3% Education Cess)			
18	Add: Dealers Commission	Rs/Ltr	0.91	0.91
19	Add: VAT including VAT on Dealers Commission) applicable	Rs/Ltr	4.62	5.06
	for Delhi @ 12.5% and Air Ambiance Charges @250/KL			
20	Retail Selling Prices at Delhi	Rs/Ltr	41.32	47.06

^{*}As per the new duty structure, out of Rs. 5/Ltr increase, Rs. 1.5/Ltr is for excise duty. Source: PPAC/SFSL Research

Under recoveries - LPG

Country's LPG connection (Lakh)	1371
LPG consumption in FY 12 (MT)	15.39
LPG consumption in Apr-Jul FY 13 (MT)	5.16
Expected consumption in FY 13 (MT)	15.48
Connections where usage is more than 6 cylinder/yr (Lakh)	768
Average usage/yr - who use more than 6 cylinder/yr (Kg)	152
Average usage/yr - who use more than 6 cylinder/yr (no. of cylinder)	11
Under recoveries per cylinder (Rs)	347
Total savings/yr on implementation (Rs Cr)	12468
Expected savings in the remaining part of FY 13 (Rs Cr)	6753
Under recoveries in FY 12 (Rs Cr)	29997
Apr-Jun FY 13 under recoveries (Rs Cr)	11495
Expected under recoveries in FY 13 (Rs Cr)	27827

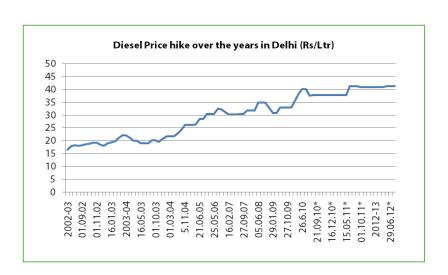
Usage pattern

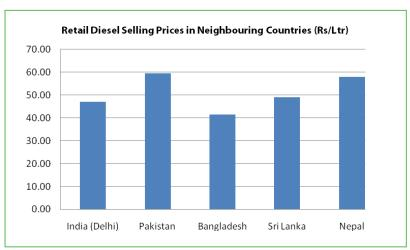
Percent user	No. of cylinder	No. in Lakh	Total usage (MT)
29%	4 or less	398	2.26
38% (Cummulative)	5 or less	123	0.88
44% (Cummulative)	6 or less	82	0.70
56%	More than 6	768	11.64

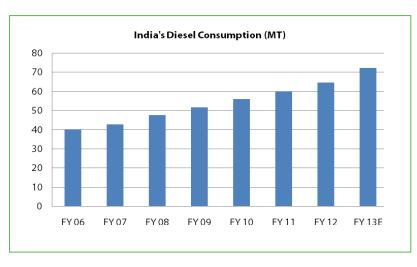
LPG consumption for rest of the year in FY 13 – based on historical trend

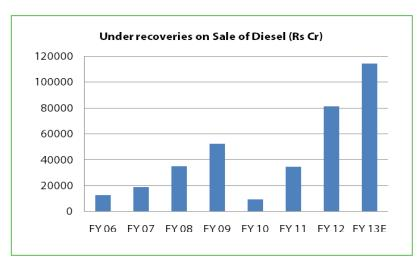
Source: PPAC/SFSL Research

Sector performance



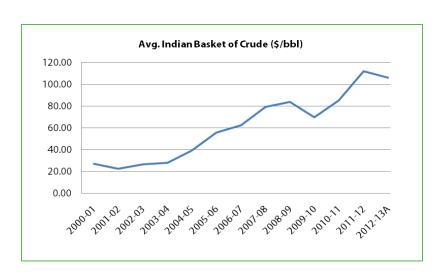


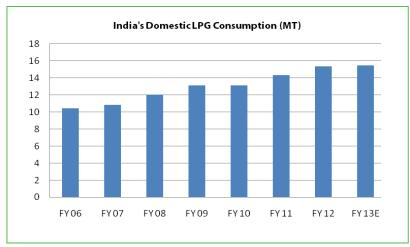


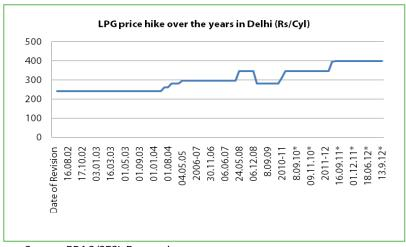


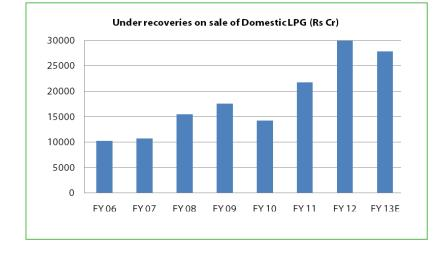
Source: PPAC/SFSL Research

Sector performance









Source: PPAC/SFSL Research



Sumedha Fiscal Services Limited

Geetanjali Apartments, Flat 6A, 8B Middleton Street, Kolkata – 700071 Ph: 033 22298936/6758/3237/4473, Fax: 033 22264140/ 033 22655830 E-mail: kolkata@sumedhafiscal.com, research@sumedhafiscal.com Website: www.sumedhafiscal.com

Branches

AHMEDABAD	BANGALORE	CHENNAI	
Tel: +91 79 3002 3337 Fax: +91 79 2646 0394 ahmedabad@sumedhafiscal.com	Tel :(91)(80) 4124-2545/46 Fax :(91)(80) 4124-2547 bangalore@sumedhafiscal.com	Tel :(91)(44) 4212 5901 Fax:(91)(44) 4212 5901 chennai@sumedhafiscal.com	
MUMBAI	NEW DELHI	HYDERABAD	
Tel :(91)(22) 40332416 / 40332400 Fax :(91)(22) 24982878 mumbai@sumedhafiscal.com	Tel :(91)(11) 4165-4481/82 Fax :(91)(11) 4165-4483 delhi@sumedhafiscal.com	Tel: +91 40 4020 2826 Fax: +91 40 4020 2826 hyderabad@sumedhafiscal.com	
	Disclaimer		

This document is only for private distribution and should not be reproduced or redistributed without prior permission. Sumedha Fiscal has taken due care and caution in preparing this document. However, it does not guarantee the accuracy, adequacy, completeness and reliability of any information. This report is only for the purpose of information and not to be interpreted as an offer to sell or buy any securities. Neither Sumedha Fiscal Services nor any person associated with it is liable for any, direct or indirect, consequential or incidental damages or loss arising out of the use of this information. Recipients are advised to use their own judgmental view to take a call. Sumedha Fiscal Services may provide or has provided corporate finance, investment banking or other advisory services to the companies referred to in this report.