Deri Smart

Smart Trades

Nikunj Shah

Analyst – Derivatives

Tel +91-22-67897831

Email: Akshay.bhagwat@hsbcinv.com

SCRIP (NSECode)	BHARTIARTL	DABUR
BSE Code	532454	500096
Bloomberg Code	BHARTI	DABUR
Maturity	Nov Futures	Nov Futures
LTP	335.95	102.95
Action	BUY	BUY
Initiation zone	CMP-330	CMP-99.5
Target zone	345	110
Stop loss	327	98.5
•		

Derivatives

Daily Comment

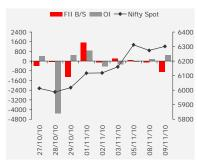
Nifty Nov futures were trading at a premium of 31-32 points to the spot Nifty. The Implied Volatility on Nifty Nov Options of ATM strike calls were at 12.55 and for puts were at 19.11. PCR for Nifty based on Open Interest was at 1.39 & PCR for the day based on volumes was 1.07 for the market. FII's were net sellers to the tune of Rs. 480.33 Crores on Tuesday. FII open interest in Index Futures has increased by Rs. 485.39 Crores.

FII figures for 09/11/2010 (Rs. In Crs.)

Product	Buy	Sell	Net	OI
INDEX FUTURES	826.60	1712.17	-885.58	17147.20
INDEX OPTIONS	4721.91	4564.77	157.14	55951.87
STOCK FUTURES	1434.80	1174.47	260.34	43727.92
STOCK OPTIONS	645.27	657.50	-12.23	989.78
Total	7628.58	8108.91	-480.33	117816.78

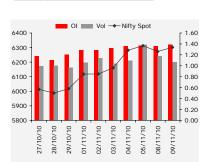
Source: nseindia.com

FII Activity



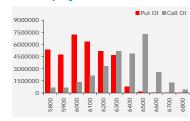
Source: nseindia.com

Nifty PCR



Source: nseindia.com

Nov Expiry



Top 5 stock Options				
Scrip	Strike	CA/PA	IV	Volume
TATAMOTORS	1300	CA	48.0	6271
SBIN	3500	CA	34.04	4965
SBIN	3400	CA	33.62	4108
IFCI	80	CA	45.59	3999
IFCI	80	CA	45.59	3999
RELIANCE	1120	CA	30.58	3067

Source: nseindia.com

Source: Bloomberg

OI Movement

Scrip	Price	Price change	OI change	% OI Change
TVSMOTOR	83.30	7.20	4124000	120.16
JETAIRWAYS	898.35	88.65	512500	89.99
SKUMARSYNF	87.40	6.55	1428000	49.24
GAIL	499.70	2.45	-95000	-3.47
HEXAWARE	92.65	-0.85	-76000	-3.56
KSOILS	61.95	0.50	-1292000	-3.79

Source: nseindia.com



Deri Strat

0. 1. 1.	HOODANIK
Scrip Name	UCOBANK
Contract Size	2000
BSE Code	532505
NSE Code	UCOBANK
Bloomberg code	UCO
Future Price	142.00
Future Price	142.00
Expiry	25 NOV 2010

Option Trades	Action Buy/Sell	Option Type	Strike Price
Option Trade 1	В	С	150.00
Option Trade 2	S	Р	130.00

Source: www.nseindia.com

MAXIMUM PROFIT	Unlimited	Above Rs.150.00
MAXIMUM LOSS	Rs.2300	B/w Rs.130.00- Rs.150.00
Hedge	Sell 1 lot of future	Below Rs.130.00

Source: www.nseindia.com

UCO BANK Limited

Outlook

UCO BANK Limited have seen rise in price with increase in Open Interest. Investor, who feels that stock can move above Rs.150.00 in month of NOV, may opt for the strategy.

Strategy

The strategy consists of making Synthetic long future with 1 lot 150.00 CA and 1 lot of 130.00 PA. Buying one lot of 150.00 CA will cost Rs 2.90 and selling one lot of 130 PA will fetch Rs.1.75. Net premium outflow on the complete strategy is 1.15. The premium is LTP at NSE for the month of November.

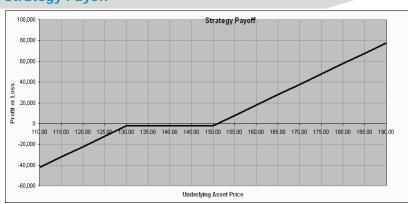
Leveraging cost

The SPAN Margin on the complete strategy would be approx Rs. 60,000. Initial outflow is estimated to be Rs.2300 for the strategy. The strategy would end up giving a decent returns in terms of the investment made.

Conclusion

The profit on the above strategy would be unlimited above Rs.150.00. However one needs to hedge by selling one lot of future below Rs.130.00.

Strategy Payoff



Tina Khetan

Derivative Analyst

Tel +91-22-67897828

Email: tina.khetan@hsbcinv.com

Option trades	Option trade1	Option trade2	Net Premium
Action: Buy/Sell	В	S	
Option Type	С	P	
Lot size	2,000	2,000	
Strikes/Price	150.00	130.00	
Option Premium	2.90	1.75	5
Days to expiry	15	15	
Debit/Credit	(5,800.00)	3,500.00	(2,300.00)
Greeks	-	-	
Moneyness	At the Money	Out the Money	

Advisory Group

Karun Mutha

SVP & Head - Equity & Derivatives Advisory

Tel +91-22-67897833

Email: karun.mutha@hsbcinv.com

Fundamental Team	Designation/Sectors covered		
Supriya Madye	AVP Analyst-Auto, Cement, Infra	022 39673815	supriya.madye@hsbcinv.com
Deepan Sankaranarayanan	Analyst-Media, Logistics	022 39673818	deepan.sankaranarayanan@hsbcinv.com
Jignesh Shial	Analyst-Banking, Real Estate	022 39673820	jignesh.shial@hsbcinv.com
Hitesh Punjabi	Analyst–IT, Pharma	022 39673823	hitesh.punjabi@hsbcinv.com
Prerna Jhunjhunwala	Analyst-Retail, FMCG, Capital Goods	022 39673822	prerana.jhunjhunwala@hsbcinv.com
Chetan Thacker	Associate Analyst-Metal, Mining, Agri	022 39673821	chetan.thacker@hsbcinv.com
Priyanka Rai	Assistant Manager (Production)	022 39673852	priyanka.rai@hsbcinv.com
Quantitative Team			
Tina Khetan	Derivative Analyst	022 67897828	tina.khetan@hsbcinv.com
Akshay Bhagwat	Derivative Analyst	022 67897830	akshay.bhagwat@hsbcinv.com
Nikunj Shah	Derivative Analyst	022 67897831	nikunj.shah@hsbcinv.com
Technical Team			
Mukesh Singh	Vice President- Technical Analyst	022 67897816	mukesh.singh@hsbcinv.com
Rahul Randeria	Technical Analyst	022 67897817	rahul.randeria@hsbcinv.com
A.SenthilRaj	Technical Analyst	022 39673998	a.senthilraj@hsbcinv.com
Advisory Support			
Tony Nawani	Manager	022 67897825	tony.nawani@hsbcinv.com
Prakash Modi	Assistant Manager	022 67897826	Prakash.modi@hsbcinv.com
Vinod Hassija	Assistant Manager	022 67897827	vinod.hassija@hsbcinv.com



Disclaimer:

Issuer of the Document:- HSBC InvestDirect Securities (India) Limited*

Registered Office: -

Dhana Singh Processor Premises J B Nagar Andheri - Kurla Road Andheri (East) Mumbai – 400 059

Telephone: +91 22 6789 7830 Fax: +91 22 6789 7700

Website: www.hsbcinvestdirect.co.in

SEBI Registration No.

NSE SEBI Registration. No.: INB/F 231324238 BSE SEBI Registration No.: INB/F 011328433

Disclosure

HSBC InvestDirect Securities (India) Limited ("HISL") its associate and group companies its directors associates and employees may have various positions in any of the stocks securities and financial.

Instruments dealt in this document or may make sale or purchase or other deals in the securities from time to time or may deal in other securities of the companies / organizations described in this document.

Certification

The views and opinions expressed by the author in the document are his own and do not reflect the views of HSBC InvestDirect Securities (India) Limited or any of its associate and group companies.

Disclaimer Clause

The above is for customer information only and does not constitute investment advice or an offer to purchase or subscribe for any investment. This document is not directed to or intended for display downloading printing reproducing or for distribution to or use by any person or entity who is a citizen or resident or located in any locality state country or other jurisdiction where such distribution publication reproduction availability or use would be contrary to law or regulation or would subject HSBC InvestDirect Securities (India) Limited (HISL) or its associates or group companies to any registration or licensing requirement within such jurisdiction. If this document is inadvertently sent or has reached any individual in such country the same may be ignored and brought to the attention of the sender. This document may not be reproduced distributed or published for any purpose without prior written approval of HISL.

This document is not intended to provide legal accounting or tax advice and should not be relied upon in that regard. Persons accessing this document are advised to obtain appropriate legal accounting or tax advice where necessary. Financial advice provided has not been prepared taking into account the particular investment objectives financial situation and needs of any particular investor. As a result investors using the advice should assess whether it is appropriate in the light of their own individual circumstances before acting on it.

* Formerly known as IL&FS Investsmart Securities Limited

